

JRC SCIENCE FOR POLICY REPORT

**Digitranscope** The governance of digitally-transformed society

**CAS** Centre for Advanced Studies

Conn Research Centre

This publication is a Science for Policy report by the Joint Research Centre (JRC), the European Commission's science and knowledge service. It aims to provide evidence-based scientific support to the European policymaking process. The scientific output expressed does not imply a policy position of the European Commission. Neither the European Commission nor any person acting on behalf of the Commission is responsible for the use that might be made of this publication. For information on the methodology and quality underlying the data used in this publication for which the source is neither Eurostat nor other Commission services, users should contact the referenced source. The designations employed and the presentation of material on the maps do not imply the expression of any opinion whatsoever on the part of the European Union concerning the legal status of any country, territory, city or area or of its authorities, or concerning the delimitation of its frontiers or boundaries.

Contact information Name: Massimo Craglia Address: European Commission, Joint Research Centre, TP262, Via Fermi, Ispra 21027 (VA), Italy Email: massimo.craglia@ec.europa.eu Tel.: +39 0332 786269

EU Science Hub https://ec.europa.eu/jrc

https://publications.jrc.ec.europa.eu/repository/handle/JRC123362 JRC123362 EUR 30590 EN

PDF ISBN 978-92-76-30229-2 ISSN 1831-9424 doi:10.2760/503546

Luxembourg: Publications Office of the European Union, 2021

© European Union, 2021



The reuse policy of the European Commission is implemented by the Commission Decision 2011/833/EU of 12 December 2011 on the reuse of Commission documents (OJ L 330, 14.12.2011, p. 39). Except otherwise noted, the reuse of this document is authorised under the Creative Commons Attribution 4.0 International (CC BY 4.0) licence (https://creativecommons.org/licenses/ by/4.0/). This means that reuse is allowed provided appropriate credit is given and any changes are indicated. For any use or reproduction of photos or other material that is not owned by the EU, permission must be sought directly from the copyright holders.

All content © European Union, 2021, except: page 1: lidiia, page 1, 6, 8, 30, 34, 38, 53, 54, 102, 108, 121, 162, 171, 179: sunward5; page 8: sdecoret; page 12, 22, 40, 58, 76: samolevsky; page 110,148: kovalto1, source: stock.adobe.com (unless otherwise specified), page 95, 124, 134, 166: Stephan Lindner

How to cite this report: Craglia M., Scholten H., Micheli M., Hradec J., Calzada I., Luitjens S., Ponti M., Boter J., Digitranscope; The governance of digitally-transformed society. EUR 30590 EN, Luxembourg: Publications Office of the European Union, 2021. ISBN 978-92-76-30229-2, doi:10.2760/503546, JRC123362

# Table of Contents

	Abstract	6
	Acknowledgements	7
	Executive summary	9
1	Digitranscope: An Introduction	13
	1.1 About Digitranscope and the Centre for Advanced Studies	13
	1.2 The Shifting political landscape	15
	1.3 Structure of the project and of the report	
2	For the benefit of all!? A personal reflection on the role	
	of government in the digital transformation	23
	2.1 Introduction	23
	2.2 Three dominant strategies	25
	2.3 A European way?	27
	2.4 Action perspectives	
	2.5 Conclusion and closing remarks	35
PA	ART A: on the Governance of Digital Data	
3	Data governance models emerging from	
	the practices of social actors	
	3.1 Introduction	
	3.2 Data governance: A social science-informed definition	42
	3.3 Research Strategy	44
	3.4 Emerging data governance models	45
	3.5 Discussion	51
4	Seeing Platform and Data Co-operatives Through	
	European Pandemic Citizenship	59
	4.1 Introduction: European Pandemic Citizenship at Stake	59
	4.2 Rationale: Co-operatives as a Collective Resilient	
	Response to the Pandemic Crisis	62
	4.3 Discussion: Co-operatives and Pandemic Citizenship	64

4		Table of Contents
• • • • • • • • • • • • • • •	•••••	• • • • • • • • • • • • • • • •

Т	а	Ы	е	0	f	С	or	۱t	er	٦t	S										
٠	٠	٠	٠	٠	٠	٠	٠	٠	٠	٠	٠	٠	٠	٠	٠	٠	٠	٠	٠	٠	٠

	4.4 Taxonomy: Shedding Light on Platform and Data Co-operative	s66
	4.5 Final Remarks	70
5	Citizen-generated data for policy: A review of EU projects	77
	5.1 Introduction	
	5.2 The key-features of European CGD projects	
	5.3 Findings from interviews	84
	5.4 Discussion	86
	5.5 Conclusion	90
6	Commercial sector data for the public interest?	
	A qualitative research on data sharing practices in EU citie	<b>s</b> 95
	6.1 Introduction	95
	6.2 How local administrations access to private sector data	95
	6.3 Methodology	97
	6.4 Results	99
	6.5 Discussion	105
PA	NRT B: on the Governance with Digital Data	109
7	Probabilistic Synthetic Population modelling	
	for EU policy support	111
	7.1 Introduction	111
	7.2 Review of Methods	112
	7.3 Applications	114
	7.4 Conclusions	119
8	Semantic Text Analysis Tool (SeTA)	125
	8.1 Introduction: What is SeTA and why it is important	125
	8.2 The technology	127
	8.3 A different approach to summarising text	131
	8.4 Stepping into the future	132
	8.5 Conclusions	133

9	Digitranscope Experiments: Digital Twins and Smart	
	Cities, case studies of Amsterdam and Duisburg	135
	9.1 Introduction	135
	9.2 Amsterdam case study	
	9.3 Duisburg case study	
	9.4 Findings	
10	Involving children in the renewable energy transition:	
	exploring the potential of the digital transformation	
	10.1 Introduction	
	10.2 The Warsaw Experiment	152
	10.3 The Amsterdam Experiment	155
	10.4 Using gaming in digital twin setting:	
	opportunities and limitations	
11	Conclusions	167
	Glossary	
	List of boxes	
	List of figures	
	List of tables	
	About the Authors	

Glo	ossary
Lis	t of boxes
Lis	t of figures
Lis	t of tables
Ab	out the Authors

																											5
•	•	•	•	•	•	•	•	•	•	•	•	•	•	•	•	•	•	•	•	•	•	•	•	•	•	•	•

## Abstract

This volume presents the key outcomes and research findings of the Digitranscope research project of the European Commission Joint Research Centre. The project set out to explore during the period 2017-2020 the challenges and opportunities that the digital transformation is posing to the governance of society. We focused our attention on the governance of data as a key aspect to understand and shape the governance of society. Data is a key resource in the digital economy, and control over the way it is generated, collected, aggregated, and value is extracted and distributed in society is crucial. We have explored the increasing awareness about the strategic importance of data and emerging governance models to distribute the value generated more equitably in society. These findings contribute to the new policy orientation in Europe on technological and data sovereignty and the sharing of data for the public interest. The digital transformation, the rise of artificial intelligence and the Internet of Things offer also new opportunities for new forms of policy design, implementation, and assessment providing more personalised support to those who need it and being more participative throughout the policy cycle. The use of digital twins, gaming, simulation, and synthetic data is just at the beginning but promises to change radically the relationships among all the stakeholders in governance of our society.

# Acknowledgements

The authors are particularly grateful to Mr. Vladimir Šucha, former Director General of the European Commission Joint Research Centre for believing in the scope of the project and his encouragement in setting it up. We are also grateful to Jutta Thielen-Pozo, head of the Scientific Development Unit, Shane Sutherland, Head of the Centre for Advanced Studies, and their her wonderful colleagues for their leadership and support, and to Alessandro Annoni, former head of the Digital Economy Unit for his help in connecting to policy colleagues and transitioning the activities of Digitranscope into his Unit to develop further in the years to come.


A special thanks goes to Prof. Michael Blakemore for his important contribution in the formative year of the project, and Prof. Peter Lloyd for his constant curiosity, engagement, and insights. Finally, the authors would like to thank all the participants in the Digitranscope workshops for their precious contributions to the project, our helpful reviewers, the Director and staff of the Rathenau Instituut of the Netherlands for their collaboration and inspiration, Gemma Amran for the editorial support and Stephan Lindner for his work on the layout and design.

> Authors: Massimo Craglia, European Commission Joint Research Centre Henk Scholten, Vrije Universiteit Amsterdam and GEODAN Marina Micheli, European Commission Joint Research Centre Jiri Hradec, European Commission Joint Research Centre Igor Calzada, European Commission Joint Research Centre and University of Oxford Steven Luitjens, Ministry of the Interior and Kingdom Relations, Government of the Netherlands Marisa Ponti, University of Gothenburg Jaap Boter, Vrije Universiteit Amsterdam

#### Contributors:

Maroherita Di Leo, Arcadia SIT srl. Corentin Kuster, GEODAN Maodalena Grus. Dutch Cadaster Sanne Hettinga, Vrije Universiteit Amsterdam

Anna Berti Suman. Dutch Research Council and Joint Research Centre



# **Executive summary**

This volume presents the key outcomes and research findings of the Digitranscope research project of the European Commission Joint Research Centre. The project set out to explore during the period 2017-2020 the challenges and opportunities that the digital transformation is posing to the governance of European society.

#### Policy context

The development of the project coincided with an increasing recognition of the importance of Artificial Intelligence (AI) to master the increasing volumes of big data available on a daily basis. The control of AI and of the data underpinning its development are strategic for the future development of society, and the focus of an increasing geopolitical competition. The European Union has identified technological and data sovereignty as key priorities for Europe and developed several policy initiatives to strengthen its regulatory framework and increase its preparedness to address both digital and green deal transformations.

#### Key conclusions

There are many dimensions to address the governance of a digitally-transformed society and the project focussed on the governance of data as a critical aspect. Data is a key resource in the digital economy, and control over the way it is generated, collected, aggregated, and value is extracted and distributed in society is crucial. We have explored the increasing awareness about the strategic importance of data and emerging governance models to distribute the value generated more equitably in society. These findings have contributed to the new policy orientation in Europe on technological and data sovereignty and social inclusion.

At the same time, the digital transformation, and the rise of artificial intelligence and the Internet of Things, offer also new opportunities for new forms

•••••••••••••••••

of policy design, implementation, and assessment providing more personalised support to those who need it and being more participative throughout the policy cycle. The use of digital twins, gaming, simulations, and synthetic data is just at the beginning but promises to change radically the relationships among all the stakeholders in governance of our society.

#### Main findings

With respect to the governance of digital data, we examined data sharing and control as a socio-technical practice. We analyzed four emerging models of data governance - data sharing pools, data co-operative, public data trusts, and personal data sovereignty - and inquired to what extent they support different, more balanced, power-relations between actors compared to the dominant one of datification (in which few dominant corporate actors get most of the value extracted from the data). Data co-operative and civic data trusts, in particular, are established to redistribute the value generated from personal data more

eratives are democratic and collective forms of data governance in which data subjects voluntarily pool their data together to create a common pool for mutual benefits. We examined how they relate to the notion of platform cooperativsm and explained why they are gaining relevance in current forms of European pandemic citizenship. We researched also EU projects based on citizen-generated data (CGD), intended as data that people or their organisations produce to directly monitor, demand or drive change on issues that affect them. The growth of citizen-generated data give the public sector more opportunities for addressing critical social and economic issues, at the same time offering new avenues for active citizenships and reshaping the relationships between citizens and local governments. Finally, also local governments could directly help to redistribute the value of data across society. In that regard, we explored how European municipalities are getting access to commercial sector data of public interest adopting

equitably across society. Data co-op-


different operational modes and strategies, a practice that at the present time is still challenging and precarious for most cities. The vast majority of use cases examined in the chapters of this section consist in niche initiatives or pilot projects. The scaling up of the relative data governance models in the future depends on the ad-hoc policv measures that will be established to support them. The chapters in this section provide conceptual tools for a thoughtful discussion on the approaches for accessing and sharing data that foster a more equitable digitally transformed society.

With respect to the governance with the digital transformation we have explored the use of synthetic populations, digital twins, and gaming environments for their high transformative potential. The development of synthetic populations through AI and machine learning methods results in an artificial set of individuals. families, and households with the same characteristics and behaviour of the true population. This allows

the design, modelling and testing of citizen-centred policies, targeted to those who need intervention most without the use of personal data. We found that the opportunities are very significant, and for this reason many governments and statistical agencies are becoming interested in this methodology. The concept of digital twins has been known and applied for many years in manufacturing, creating a digital replica of an artefact for testing and assessment before going into production. The increased availability of data, and processing power at declining costs, makes it now possible to develop digital twins for entire cities and nations. We discuss the use of digital twins for the cities of Amsterdam and Duisburg to address local problems and found them effective tools to communicate with all the stakeholders involved from government officials to business and the public. We tested also the combined use of digital twins and gaming environments to engage school children in the energy transition and urban planning, and found this combination

11 

as having many opportunities to get the citizens of today and tomorrow to have a say in shaping their environment. We conclude that technological change is much faster than the ability of governments to react. Therefore, it is necessary to anticipate and shape the future direction of development through foresight studies, gualitative research, and experimenting with new technology and methods, rather than trying to fix the present that too guickly becomes the past. Governments play a key role, but it is ultimately up to all of us to shape our futures.



Massimo Craglia and Henk Scholten

Digitranscope is a three-year research project of the Centre for Advanced Studies at the European Commission Joint Research Centre. The Centre for Advanced Studies (CAS) of the European Commission's Joint Research Centre (JRC) was created in 2016 to address the new and emerging societal challenges confronting the European Union and our societies as a whole. The CAS aims at creating the conditions necessary for innovative and interdisciplinary research, as well as offering a creative and generative space in which ideas and knowledge in emerging thematic fields across different scientific and technological disciplines can thrive and flourish. As such, the CAS has become an incubator for formal inquiry, stimulating ideas and activities and providing the JRC with new insights, data projections and solutions for the increasingly complex medium and longterm challenges facing the EU. To date, CAS has addressed the fields of artificial intelligence, demography, big data and digital transformation to improve the connections between science and policy and help inform better the regulatory frameworks needed in these thematic areas.

Digitranscope originated from the JRC Strategy 2030<sup>1</sup>. The strategy identified ten key topics on which the JRC should concentrate to anticipate future policy requests. One of these topics was 'Data and Digital Transformation', to address which the JRC set up two initiatives: the first being a transversal project on 'Artificial Intelligence and Digital Transformation', the second being a CAS research project on digital transformation, which was to be more exploratory in nature..The CAS project originally proposed to address two key issues: i) how the information glut triggered by the digital transformation reverses the cognitive balance between humans and machines, and ii) the impact of digital information technology on the rules and institutions that guide modern societies.

1 https://ec.europa.eu/jrc/sites/jrcsh/files/jrc-strategy-2030\_en.pdf

13 

## **Digitranscope:** An Introduction

#### 1.1 About Digitranscope and the Centre for Advanced Studies

#### 14

The proposal led to the establishment

in 2017 of two projects: Humaint<sup>2</sup> on human behaviour and machine intelligence and Digitranscope<sup>3</sup>, on digital transformation and the governance of human society.

The objectives of Digitranscope were: ★ to explore the changing flows, ownership, quality and implications of digitised data and information;

- ★ to identify the key policy challenges relating to massive interconnection (the Internet of Things
- IoT) and the associated opportunities and risks:
- ★ to determine what skills are needed to live fulfilling and healthy lives in a digitally transformed society, and to explore how to offer all citizens the opportunity to develop these skills, and;
- ★ to explore innovative forms of governance for Europe leveraging the characteristics of digital transformation.
- 2 https://ec.europa.eu/jrc/sites/jrcsh/files/jrc-strategy-2030\_en.pdf
- 3 https://ec.europa.eu/jrc/communities/en/community/digitranscope

This reports addresses primarily the first and fourth objectives. The second objective is addresssed in Ponti et al. (2019) while the third in Micheli et al. (2020). At the early stages of the project, we recognised that the

governance of digitally transformed societies revolves to a large extent around the governance of data: those who control the production, integration, use and dissemination of data have formidable levers of power in today's digitised society. What we did not realise at the start of the project is that what we thought was going to be an exploratory project looking 5-10 years ahead turned instead into one providing already direct input to policy as policy priorities shifted much faster than we anticipated. We highlight some of these shifts in the next section.

66

At the early stages of the project, we recognised that the governance of digitally transformed societies revolves to a large extent around the governance of data: those who control the production, integration, use and dissemination of data have formidable levers of power in today's digitised society. 11

#### 1.2 The Shifting political landscape

#### On Data Governance:

The most significant event that occurred during the lifetime of the project was the emergence of Artificial Intelligence (AI) as a key geopolitical battleground, particularly between the US and China. This brought AI also at the forefront of the European political attention with an initial strategy on AI adopted by the Commission in April 2018 (EC. 2018a), followed by a Coordinated Plan with the Member States in December 2018 (EC. 2018b), the establishment on a High-Level Expert Group<sup>4</sup> to advise on the development of ethical guidelines for AI and priority areas for investment in 2019, and an Al White Paper in February 2020 (EC, 2020a) setting the framework for a consultation on a risk-based regulatory framework for AI. Why is this important? Because it immediately became clear that data is the absolutely key asset underpinning the development of AI, and that to govern the future

4 https://ec.europa.eu/digital-single-market/en/highlevel-expert-group-artificial-intelligence

development of the technology it is necessary also to govern better European data. Technological and data sovereignty became key objectives of the new Commission which took office in November 2019.

As a result of this increased attention to data, the Commission stepped up its work on Business-to-business (B2B) and Business-to-government (B2G) data sharing that had started in 2017 with the Communictions 'Building a European Data Economy' (EC, 2017) and 'Towards a Common Data Space' (EC, 2018c). These Communications had provided a set of guidelines but now it seemed appropriate to develop them further into a regulatory framework. The European Commission therefore, organised several workshops and studies on data governance which contributed to the European Strategy for Data published (EC, 2020b) in February 2020 establishing several European common data spaces in different thematic domains (e.g. environment, health, agriculture, automotive, finance, etc.) including

15 

both public sector and commercial sector data, and a Regulation on the governance of data (Data Governance Act<sup>5</sup>) launched in December 2020. The latter extends the categories of public sector data available for reuse, creates the framework for the sharing of business data, and facilitates the reuse of personal data via data intermediaries or on altruistic grounds.

From data sharing to data analytics: It is important to note that the evolution of technology, and the lessons learned from the big commercial platforms, has brought also a change not just in what is shared but how data is shared. In the past 20 years data publication for reuse, via catalogues and portals, was seen as the end of the process of data collection, analysis and use by the (public sector) data custodian. It was often also perceived as a burden because the organisation publishing the data was not a direct beneficiary of the val-

https://ec.europa.eu/digital-single-market/en/news/ proposal-regulation-european-data-governancedata-governance-act

ing the virtual entity to exist simultaneously with the physical entity.

Digital twins have been used in indus-

try for several decades, largely as an

extension of computer-aided design.

They allow simulation and testing of

artifacts before moving into produc-

tion. With the development of Industry

4.0 and the vast increase in sensors

networks and computer processing,

digital twins have seen a significant

growth in every sector, as show in this classification by ISO (Table 1.1).

#### 88

We have seen a rapid development of digital twins also for urban From data analytics to digital twins: There are many definitions of digital areas, and in twins but a generic one is provided by environmental El Saddik (2018) as follows: A digital applications. twin is a digital replica of a living or non-living physical entity. By bridg-11 ing the physical and the virtual world. data is transmitted seamlessly allow-

Industry	Applications
Manufacturing	<ul> <li>Design verification</li> <li>Predictive maintenance</li> <li>Process optimization</li> <li>Safety management</li> <li>Equipment utilisation etc.</li> </ul>
Energy	<ul><li>Power monitoring management</li><li>Failure analysis</li><li>Grid operation and maintenance etc.</li></ul>
Smart cities	<ul> <li>Transportation monitoring</li> <li>Urban planning</li> <li>Strategy evaluation</li> <li>Heating, ventilation and air conditioning cont</li> </ul>
Farming	<ul> <li>Planting optimisation and monitoring</li> <li>Machine and products tracking</li> <li>Pesticide monitoring etc.</li> </ul>
Building	<ul> <li>Progress monitoring</li> <li>Budget control and adjustment</li> <li>Building quality assessment</li> <li>Worker safety monitoring</li> <li>Resource allocation and waste tracking etc.</li> </ul>
Healthcare	<ul><li>Health monitoring</li><li>Personalised medicine</li><li>Medical resource allocation</li></ul>
	Manufacturing Energy Smart cities Farming Building

Table 1.1. Industries and applications of Digital Twins (Source: Nativi, Craglia, Delipetrey, 2020)

ue subsequently generated by third
parties or accrued by society as a
whole in terms of greater transpar-
ency and accountability. Observing
the big data platforms at work it be-
came noticeable that to them data
publication was the beginning of the
value-creation chain, not the end!
In fact, social media platforms and
search engines, do not even create
the original data, they let the users
do so. They then integrate the users'
data, add value through analytics,
repackage into products or services,
and sell to third parties thus mone-
tizing the added value created. This
shift in the datafication paradigm
(Mayer-Schoenberger and Cukier,
2014; Ericsson, 2014) has led to an
increasing call for public authorities
to also shift from publishing datasets
in portals to open access via ma-
chine-to-machine Application Proto-
col Interfaces (APIs) interfaces and
add value to the data they publish by
adding the intelligence via analytics
on who uses the data for what pur-
pose (Vaccari et al., 2020).

16

With the much-increased availability of high-resolution data from space and airborne instruments, sensor networks, public administrations, and the general public, we have seen a rapid development of digital twins also for urban areas, and in environmental applications. A survey of digital twins in the environmental domain by Nativi, Craglia and Delipetrev (2020) indicates that indeed urban management and earth system modelling are the two most prominent areas. European policy supports these developments with new initiatives to develop a smart cities' ecosystem<sup>6</sup> and Destination Earth<sup>7</sup> aiming at developing a very high-precision digital model of the Earth to monitor and simulate natural and human activity, and support European environmental policies. With the deployment of 5G networks and the diffusion of the Internet of Things we are likely to see a stepchange in the diffusion of the digital

17

trol etc.

<sup>6</sup> https://ec.europa.eu/digital-single-market/en/smartcities-smart-living

<sup>7</sup> https://ec.europa.eu/digital-single-market/en/destination-earth-destine

twin paradigm, which represent the evolution of the big data analytics discussed earlier. This evolution is depicted in Fig. 1 below. As shown, the shift from traditional data processing to big data already required a closer integration of data processing and analytics into a single (virtual) platform. The development of the Internet of Things and edge computing brings analytics and processing to the level of the sensor collecting the data (the Smart Edge) while the development of digital twins integrates simulation

into the data processing and analytics platforms. This strengthens the move towards dynamic and interactive environments based on data streams and feedbacks-loops (see Nativi et al. 2020).

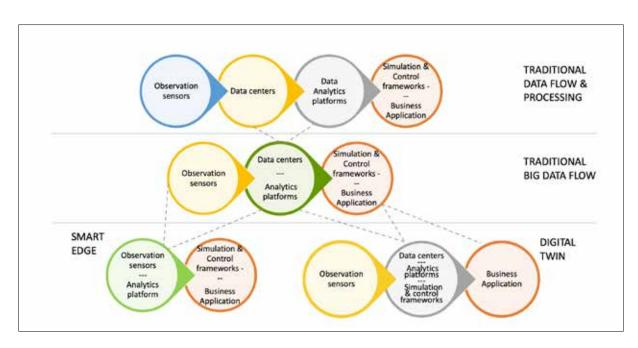


Figure 1.1: Evolutionary landscape in data analytics (Source: Nativi S. and Craglia M., 2020)

## "

**Digitranscope project on** two main tracks. The governance of digital data including the role of government in emerging models of data governance. New forms of governance with digital data including experimenting with the use of publicly available data for profiling and the design of policies targeted to specific needs. 11

On new forms of policy design: Significant policy shifts have also emerged in this area during the last few years and become increasingly mainstream. Notably, the increasing use of big data analytics to profile and nudge voters following the example of the commercial sector recognised not only the power of data but also the emotional side of decision making. The mantra of evidence-based decision-making that was all the rage in the 1990s has come under increasing scrutiny together with the scientific method when applied to social and political phenomena (Funkowitz and Ravetz, 1993). We have seen therefore a greater acknowledgement of the multi-faceted dimensions of rationality, decision-making, and post-normal science. Communication. participation, and the use of narratives have gained currency exploiting also the new opportunities of the digital transition, from the booming of citizen-generated content for science and policy to the development of digital twins for policy simulation, co-creation, and communication.

#### 1.3 Structure of the project and of the report

19

Against the background of the rapidly-evolving technological and policy landscape highlighted above, we decided to structure the Digitranscope project on two main tracks.

- ★ The first track investigated issues around the *governance* of (digital) data including the role of government in emerging models of data governance; citizen-generated data for public policy; citizenship and data co-operatives, and the perspectives of city governments in accessing and using data held by the commercial sector.
- ★ The second track investigated new forms of governance with digital data including experimenting with the use of publicly available data for profiling and the design of policies targeted to specific needs and groups, and used this in the context of energy transition and the risk of infection in the COVID-19 crisis. We have organized experiments to involve children in energy transition through digital twins in

controlled gaming environments. We used the emerging lessons from the deployment of the Internet of Things and digital twins for "smart" cities to develop a City Operating System and used AI methods to extract knowledge from policy documents and apply it in the context of impact assessment.

The report is organised following these two parts. The first part includes four chapters addressing the data governance models emerging from the practices of social actors by Marina Micheli and colleagues (Chapter 3), a deep dive into one of these models. that of data and platform co-operative by Igor Calzada (Chapter 4), followed by a review of EU projects on citizen-generated data for policy by Marisa Ponti (Chapter 5), and an analysis of the practices of data sharing between the commercial sector and local government in twelve cities by Marina Micheli (Chapter 6).

The second part explores the use of probabilistic synthetic populations for policy modelling by Jiri Hradec and colleagues (Chapter 7), and the use of semantic text analysis for policy assessment also by Jiri Hradec (Chapter 8), followed by the reports of two experiments carried out in the project, one on the case studies of Amsterdam's and Duisburg's digital twins by Coren Kuster and Henk Scholten (Chapter 9), and the other on the use of gaming to Involve children in the renewable energy transition by Jaap Boter and colleagues (Chapter 10). We conclude the report in Chapter 11 reflecting on the key messages and lessons learned.

Before diving into these two worlds of the policy of, and with, the digital transformation Steven Luitjens, a senior programme manager in the Dutch government in charge of various digital transformation programmes, helps us in Chapter 2 to put all the contributions that follow into context with a personal reflection on the role of government in the current digital transformation.

#### References

El Saddik A. Digital Twins: The Convergence of Multimedia Technologies IEEE Multimedia 25(2), 2018. https://ieeexplore.ieee.org/document/8424832 **Ericsson.** The impact of datafication on strategic landscapes. Ericsson report, 2014.

European Commission 2017. Communication from the Commission to the European Parliament, the Council, the European Economic and Social Committee and the Committee of the Regions. Building A European Data Economy. COM/2017/09 final. Publications Office: Luxembourg

European Commission. Communication: Artificial Intelligence for Europe. 2018a. https://ec.europa.eu/digital-single-market/en/news/communication-artificial-intelligence-europe **European Commission.** Coordinated Plan on Artificial Intelligence. 2018b. https://ec.europa.eu/digital-single-market/en/news/coordinated-plan-artificial-intelligence

European Commission 2018c. Communication from the Commission to the European Parliament, the Council, the

European Economic and Social Committee and the Committee of the Regions. Towards a Common Data Space. COM/2018/232 final. Publications Office: Luxembourg. https://ec.europa.eu/transparency/regdoc/rep/1/2018/EN/COM-2018-232-F1-EN-MAIN-PART-1.PDF **European Commission.** White Paper on Artificial Intelligence: A European Approach to Excellence and Trust. COM(2020)65final. 2020a. https:// ec.europa.eu/info/sites/info/files/commission-white-paper-artificial-intelligence-feb2020\_en.pdf

European Commission. Communication from the Commission to the European Parliament, the Council, the European Economic and Social Committee and the Committee of the Regions. European Strategy for Data COM/2020/66 final https://eur-lex. europa.eu/legal-content/EN/TXT/?gid=1593073685620&uri=CELEX-%3A52020DC0066

Funtowicz S, Ravetz J. Science for the post-normal age. Futures 31: 739–755, 1993. http://www.uu.nl/wetfilos/wetfil10/sprekers/Funtowicz Ravetz Futures\_1993.pdf.


Mayer-Schönberger, V., & Cukier, K. Learning with Big Data; The Future of Education. Eamon Dolan/Houghton Mifflin Harcourt. 2014 Micheli M., Scholten H., Craglia M., Lloyd P. (Eds.), Competences and Skills in the Governance of a Digitally Transformed Society. Fifth Workshop of the DigiTranScope Project, European Commission, 2020, JRC119268. https://ec.europa.eu/jrc/communities/ sites/jrccties/files/jrcdigitranscopereport\_ oct2019 competencesskillsgovernancedigitallytransformedsociety\_0.pdf Nativi S. Craglia M. & Delipetrev B. Destination Earth: Survey on "Digital Twins" technologies and activities, in the Green Deal area. Publications Office of the European Union. 2020. https:// publications.jrc.ec.europa.eu/repository/ handle/JRC122457

Nativi S. and Craglia M. Destination Earth. Presentation at the Kick-Off Meeting, March 6th 2020.

Nativi S. Kotsev A., Scudo P. et al. IoT 2.0 and the INTERNET of TRANSFORMA-TION (Web of Things and Digital Twins): A multi-facets analysis. Publications Office of the European Union, 2020.

21

Ponti M., Micheli, M., Scholten, H., & Craglia, M. Internet of Things: Implications for Governance. 4th Workshop of the Digitranscope Project. JRC Conference and Workshop Report. European Commission, 2019, JRC. https:// ec.europa.eu/jrc/communities/sites/ jrccties/files/final\_report.pdf Vaccari L. Posada M., Boyd M., et al. 2020. Application Programming Interfaces in Governments: Why, what and how. EUR 30227 EN. Publications Office of the European Union, Luxembourg. https://ec.europa.eu/jrc/en/ publication/eur-scientific-and-technical-research-reports/application-programming-interfaces-governments-why-what-and-how



For the benefit of all?

Steven Luitjens<sup>1</sup>

2 For the benefit of all!? A personal reflection on the role of

#### 2.1 Introduction

In the autumn of 2014 I was invited to reflect on the findings of two U.S. consultants during their study tour to Silicon Valley exploring the latest trends. At the time I was head of the agency Logius, responsible for the generic digital infrastructure of the Dutch government for service delivery to citizens and companies. I was surprised to see that my strategy was very much in line with the common approach in Silicon Valley: launching new software solutions based on open standards, industrializing and commoditizing them and making them the de facto standard for all to use before anyone else does it (Wardley, 2014). My reflection resulted in adding an extra chapter to the consultants' report, sketching what Logius was doing especially in the field of the generic authentication solution DigiD. It was the only chapter that was not about private initiatives and this was probably the justification for opening the chapter with an astonishing question for me: "What role, if any, should the government have in developing, overseeing and when necessary regulating the explosive development of the Matrix?" (Moschella, and Mead, 2015).

In January 2019 a guite similar study tour to Silicon Valley was made by a group of Dutch civil servants. Software-as-a-service was no longer the issue, it was all about artificial intelligence and big data. One of the most intriguing findings was that by now enormous amounts of data -including location data on individuals, companies and strategic resources- were commercially for sale on in already guite mature market for everyone who is interested. When they asked whether the companies collecting and selling these data feel and indeed have any

version of this chapter.

23 

# government in the digital transformation.

1 The author wishes to express his gratitude to emeritus professor Peter E. Lloyd for his comments on the draft

## "

# **Government** is certainly

responsibility for what is being done with it, the reaction was always the same: "That's a very good question!". The companies made it absolutely clear that they take no responsibility whatsoever for the usage. The established data economy in Silicon Valley appeared to be a simple, unregulated and unsupervised market of demand and supply<sup>2</sup>.

24

The popular phrasing of data being the new oil is at least true in the sense that the current datafication phase<sup>3</sup> in the ongoing digitization has resulted in the lightning-fast rise of a whole new generation of companies that are tirelessly inventive in discovering new applications for their technology almost every day, thus broadening their scope and impact to all kinds of different sectors that do not know what hits them and how to react. Despite its obvious and substantial benefits. we should keep in mind that datafication rewrites the rules of almost every

- 2 https://www.geonovum.nl/uploads/documents/Geonovum\_Silicon\_Valley\_Studiereis\_Rapport\_eindversie%20%28080519%29.pdf
- 3 See also https://en.wikipedia.org/wiki/Datafication

not the one making things happen in the datafication age, but at best the one watching things happen and mostly just the one wondering what's happened.

11

game in the report without society fully recognizing and understanding it and without government effectively acting on it. In the even more popular anonymous tripartite division of organization types, government is certainly not the one making things happen in the datafication age, but at best the one watching things happen and mostly just the one wondering what has happened.

There is growing consensus, at least in the EU and individual Member States, that governments urgently have to

> 4 See for example https://www.rathenau.nl/en/ digitale-samenleving/urgent-upgrade; and https:// www.rathenau.nl/en/digitale-samenleving/directeddigitalisation

play the full role in the information

society that they traditionally had in

industrial society<sup>4</sup>. This role is not just

fixing market failure, as often suggest-

ed by the private sector. Particularly in

the datafication era, much is at stake

that requires government attention

and intervention. The COVID-19 crisis.

for one, has proven not only to experts

that our information position now ful-

ly depends on the Big Tech firms, al-

though the algorithms they use are a

black box and the data they provide

is data we ourselves apparently have

given them. So, rhetorically speaking,

are we sure that we're in the right

game to begin with?

#### For the benefit of all?

#### 2.2 Three dominant strategies

Continued digitization is now systemically disrupting socio-economic structures, revenue models and the power balance in societies worldwide. Especially since the datafication phase and the emergence of the Internet of Things, we are confronted with hyper-complexity and hyper-connectivity. The main feature of the current situation is that a small number of platforms own unbelievable amounts of data on almost everyone and everything, anytime and anywhere. These platforms are revolutionizing the future of societies in ways that are not all beneficial to say the least.

In the Digitranscope project we identified (despite various initiatives, which have a more positive approach) worldwide three dominant strategies in datafication:

★ to maximize financial profits: datafication as the easiest way in history for privately-owned platforms to make unprecedented amounts of money - the dominant paradigm in the US;

# maximize financial profit maximize political control maximize confusion 11

66

- ★ to maximize political control: datafication as the easiest way in history for government-controlled platforms to gain unprecedented state power over society - the dominant paradigm in China;
- ★ to maximize confusion: datafication as the easiest way in history for everybody who has an interest in creating massive insecurity, uncertainty, distrust and outright chaos and to destabilize society wherever and whenever they like - the dominant paradigm for all sorts of individuals and groups, including state actors.

All three strategies use the same technology, combined with insights from psychology and sociology. It is behavioural economics at work in the fullest sense of the word (Aldred.

2019), skilfully making use of concepts from crowd or mob psychology like the deindividuation theory and the bystander effect⁵. Central in datafication is the need to collect and combine. in one way or the other, as many personalized data as possible in order to make all sorts of assumptions and the best possible predictions. Gathering ever more data is essential for data platforms.

25

When we take the first strategy, following the money -seeing how the major players make their profits- is the most direct way to understand what's happening. In recent years, the evidence is growing that at least the US Big Tech firms are really only in IT for the money and that they go very far indeed to maximize profits for their shareholders and nobody else. They do this with all their might, display oreat techno-optimism and use a verv instrumental image of citizens as simply docile consumers, doing whatever vou want. (Aldred, 2019; Zuboff, 2019).

5 https://en.wikipedia.org/wiki/Crowd psychology

Their products and services are addictive-by-design<sup>6</sup> and the sales philosophy is largely the drug dealer model<sup>7</sup> Furthermore, they do not shy away from actively discrediting and even sabotaging efforts from governments to regulate. As far as at least some are concerned, the very existence of government will be redundant in a mature information society (Zuboff, 2019). Apparently they have so-called 'alternative facts' when it comes to the vital role governments have played and still play in risky financing basic research and in constantly developing the basic infrastructure they all use and benefit from (Mazzucato, 2018a).

26

The second strategy is essentially the same when comparing the underlying principles and insights, but the objectives differ. Where the first strategy aims at maximizing profit by creating the perfect surveillance society led by a few private companies (Zuboff,

- 6 https://www.theguardian.com/technology/2018/ jan/08/apple-investors-iphone-addiction-children.
- Earning revenues in three steps: first you make life easy for people, let them try and give it for free, second you make them addicted, and third you start taking their money (or data!).

2019), the second strategy aims at creating a perfect surveillance society focused on maximum state control led by the government. For most Europeans this seems unthinkable. At the same time and despite strong European values that clearly show the line we are obliged to draw, we see a fast-growing number of cameras in our own streets and other. less visible monitoring devices in all EU countries. So is it a discussion of scale on which we permit surveillance or is there more to our dislike of what happens outside the EU zone? The Chinese aovernment is, compared to us, at least quite transparent to its citizens about what they're doing.

At first, we did not distinguish the third strategy as a separate one. But looking at its clearly different objectives. its impact and the professional and industrialized way in which it is deployed by now, we decided it should definitely be added to the other two. The third strategy is the most sinister one, with many faces that constant-

ly keep changing. It has become an

arms race with what you could call quite a colourful collection of weapons. We have seen already for years daily hacking attempts and successful cvberattacks to disrupt social and economic structures. And we know about the use of the dark web for all sorts of criminal activities and trades, or the market of DDoS<sup>8</sup> attacks-as-a-service for sale by anyone who pays a reasonable price. In addition to these increasingly grim threats, the datafication age has brought us some new challenges that have become very serious (Cocking and van den Hoven, 2018), such as the enormous spread of fake news, the rising attempts to influence elections, of cyberbullying, or of using social media for online shaming, criminalizing and cancelling people<sup>9</sup>. Fostering conflict and accepting inequality as a given is a prescription for social breakdown. The current technologies easily accelerate this. Going further, it is an opening to social destabilization and populist-nativist movements and thus a serious danger to democracy.

distributed-denial-of-service. 9 https://en.wikipedia.org/wiki/Cancel culture. The conclusion about these three strategies seems crystal clear. Each has, in addition to its disruptive effects and amongst other things, serious consequences for feeding inequalities, for undermining solidarity, for the future of work (although it is still verv much in debate how this will precipitate in our daily lives exactly) and for exercising our fundamental human rights (like the right to liberty, the right to privacy and the right to self-determination). The days are long gone when digitization was the promising fresh way of innovative techies to improve service delivery and realize cost cuttings. The real focus of especially the major innovators and frontrunners has dramatically shifted in the datafication age, and as a result we are now trapped in a completely different situation. Analysing them in terms of objectives, underlying principles and effects from the perspective of our European public norms and values, each strategy is essentially abject and reason for serious concerns. You don't have to be a seasoned pessimist, a left-wing

activist or technophobic to be at least a bit cautious<sup>10</sup>. The third strategy is the most imminent and acutely dangerous. With so many lies, half-truths and deliberately false messages, we lose our sense of morality. This is not just a philosophical point; it is practical. People have died because they don't know what to believe with COV-ID-19 news. Experts like Francesca Bria<sup>11</sup> and her colleagues stand out by acknowledging this already for some time, but the overwhelming power of the data monopolists makes it a sideshow. With this in mind, it is really high time, and hopefully not too late as some fear. for the EU and their individual Member States to further intensify and accelerate their efforts, and to increase the effectiveness of their strategy together. What will be our next steps to further develop our European way of digitization and to establish it as a large-scale,

10 See for example the warnings of Stephen Hawking (https://www.theguardian.com/science/2016/oct/19/ stephen-hawking-ai-best-or-worst-thing-for-humanity-cambridge) and the joint concerns of the Pope, IBM and Microsoft on AI on (https://www.bbc.com/ news/technology-51673296). 11 https://en.wikipedia.org/wiki/Francesca\_Bria.

well-functioning positive approach, which is an important motor for the further development of European prosperity and competitiveness and which is taken seriously worldwide? It is broadly agreed that the von der Leven Commission, in office on December 1, 2019, has shown promising initial results so far.

27

#### 2.3 A European way

When devising an alternative strategy, there are in essence three questions. The first is, of course, what kind of society we want to live in? The second and directly related is, how to keep this society prosperous in the datafication age and beyond, while at the same time defending this prosperity when in peril? And the third is, what are we going to do? When trying to answer these questions, this chapter focuses on the role of government. But let's start somewhat more in general.

The technological developments are astonishing and have already resulted in huge and useful progress in various fields to seize opportunities for

much requested improvements and to realize solutions for difficult-to-solve problems that we really need to deal with in our society. At the same time it is clear that in all dominant strategies up till now, the benefits are very unevenly distributed. Datafication has so far been a "winner takes all" economy. Even the COVID-19 crisis has not resulted in any setback or at least a serious slowing down in revenue growth for Big Tech; on the contrary. It is the niche-players with less generic platforms that are hit<sup>12</sup>, strengthening Big Tech even further. Many suggest that this is in fact the whole point of the game we're in and thus something of a law of nature so to speak. But is this really true?

28

A European way should not start from the recurring simplification that value creation is only about making money. In the Digitranscope project we wanted to go beyond that. We have been exploring and discussing how "a better alignment between risks and

12 For example Booking.com. See https://www.ft.com/ content/64716675-b461-4fd3-ae0f-836973c68f12. rewards, across public and private actors, can turn smart, innovation-led growth into inclusive growth", and how to ensure that "public value [...] is not created exclusively inside or outside a private-sector market, but rather by a whole society" (Mazzucato, 2018b, p. 263 and 265). As shown in other chapters, we have collected several interesting cases and done some fascinating experiments ourselves, using the same technology as in the dominant strategies but at the same time really challenging the idea that it is inevitable that just a happy few benefit. Just look at the promising steps we have taken with big data analyses on absolutely non-personalized open data about 'synthetic people', enabling municipalities to implement neighbourhood-specific policy interventions (see Chapter 7)

Characteristic of most cases and experiments we studied, is that active digital citizenship is stimulated and that both economic and social returns occur -without one pushing the other away- in settings where the citizen

is seriously taken on board<sup>13</sup>. In that sense there is definitely a relation to the plea for reenergizing the role of what has been called the Third Pillar (Rajan, 2019) -the community- that, together with the state and the market, supports prosperous and resilient societies. Involving the local level seems critical. There are wonderful examples of creative things when choosing this perspective. It might turn out that this can especially be helpful to have a sharp eye for situational differences when implementing solutions, instead of imposing the same standardized developments everywhere, regardless of the real issues and interests locally at stake. During one of the Digitranscope workshops there was the interesting observation that this is one of the points Big Tech again and again misses and thus one of the reasons why their solutions are not equally popular in the cultures of the US, China and Europe<sup>14</sup>.

14 https://ec.europa.eu/jrc/communities/sites/jrccties/ files/report\_workshop\_Digitranscope\_connectingpolicydevelopersanddecisionmakerswithDigitranscopeexperiments.pdf.

In the Digitranscope project we summarized that, all in all, a proactive European way to move forward in the datafication age on its own terms can best be built on the following foundations<sup>15</sup>:

- ★ Government focusing on public value driven innovation. for the *benefit of all* and grounded in the European Convention of Human Rights as its moral compass (CoE, 1950):
- ★ Opting for open innovation 2.0<sup>16</sup>. co-created between public partners, private partners, communities and science:
- ★ Creating a prosperous and resilient society of self-reliant citizens and competitive companies, based on solidarity and fuelled by a strong European public-private R&D agenda;
- 15 Compare, among other things, the Berlin Declaration on Digital Society and Value-Based Digital Government of December 2020 (https://ec.europa.eu/ digital-single-market/en/news/berlin-declaration-digital-society-and-value-based-digital-government) and the 'Living-in.eu' declaration for the digital transformation of cities and communities (https:// www.living-in.eu/declaration)
- 16 This means going beyond 'traditional' open innovation as originally promoted by Chesbrough, that was mostly confined to private innovation.

- ★ Economic and social development being equally important and going hand-in-hand with room for customization that relates to situational differences, priorities and preferences;
- ★ Embracing the benefits of the newest technology while at the same time keeping our eyes open for the downsides and acting firmly against them if necessary.

The European way should certainly not be reactive or even defensive and protectionist, based on fear of the evil associated with the datafication era when looking at where current strategies are headed. The European response should be forward-looking with the overall objective of creating and maintaining a proper balance between opportunities and threats, recognizing what is appropriately expressed as the Janus face<sup>17</sup> of digital technology (Moschella, 2011). Digitization and its innovations are here to stav and will inevitably go even further. Government should accept this

29 

as a fact, have a clear understanding of its role in it and encourage an investigative, exploratory and experimental attitude ('permanent beta') towards what is happening, knowing that it is an adventure where mistakes are made and where there is no "first time riaht"<sup>18</sup>

The COVID-19 crisis has been the ultimate wake-up call -and in that sense a gift- for everyone to fully understand what hyper-complexity and hyper-connectivity means in practice, and the perfect demonstration of how far Big Tech's influence extends, how heavily we depend on it, and how this dictates our actions. Despite our own efforts to register data, only data and algorithms of Big Tech can currently help us to monitor effectively the spread of the virus. And we can't get around the main app stores and their terms of service, when experimenting with the use of apps to support

18 See Make it happen!, a report of the Dutch Information Society and Government Study Group, established by the Dutch government. https:// www.digitaleoverheid.nl/wp-content/uploads/sites/8/2017/09/Make-it-Happen.pdf

<sup>13</sup> Not an entirely new idea as such, but the scale and the technology certainly are.

<sup>17</sup> The God of ancient Roman religion and myth, having two faces.

the spread of disinformation and

fake news, especially via social me-

dia, which is as difficult as necessary.

Datafication is, as argued, on the one

hand a new evolutionary stage in the

ongoing digitization. But on the other,

it is a creeping revolution when we

take the trouble of seriously studying

the dominant underlying strategies.

And these studies should be done in-

cessantly. Policy-making, particularly

#### 66

**Policy-making is not** just a matter of setting goals and monitoring their achievement: it requires permanent alertness of the ongoing changes, in order not to miss the point.

#### 11

in this area, is by nature not just a matter of setting goals and monitoring their achievement; it requires permanent alertness of the ongoing changes, in order not to miss the point <sup>20</sup>. There are no guick fixes; major difficult decisions have to be made fast with far-reaching consequences (Harari, 2020) in the knowledge that powerful organizations and institutions -Big Tech, but also the major players in international finance or in auditing for example- have huge interests in preserving the world as it

20 I am somewhat paraphrasing Charles Leadbeater the point".

Big Tech, but also the major players in international finance or in auditing for example- have huge interests in preserving the world as it is today, and that they are very determined and creative in finding ways to ensure that. This means they will resist structural changes with all their might: the system fights back!

is today, and that they are very determined and creative in finding ways to ensure that. This means they will resist structural changes with all their might: the system fights back!

has really been an excellent impetus to reset the way Big Tech handles data on its own conditions, and understandably set an example for the State of California, among others. The recent Digital Services Act and Digital Markets Act are also excellent steps (see EC, 2021). And let us also continue our multi-stakeholder dialogues on open standards and frameworks, or on transparency in algorithms and on ethical guidelines. But in view of all the fast changes, there should certainly be room for frequent additions and fresh accents in the policies and for stronger leadership in enforcing directives. Consider, for example, rapid and to-the-point regulation of 19 https://www.forbes.com/sites/zakdoff-

man/2020/06/19/how-apple-and-google-creat-

ed-this-contact-tracing-disaster/

crowd control<sup>19</sup>. COVID-19 has defi-

nitely proven that the European way

should stem from the conviction that

it is really urgent for Europe to act

firmly. This does not mean that we must make a complete break with our

approach of the last years. This cer-

tainly goes for legislation. The GDPR

here, who once answered during a conference on how governments perform in digitization: "I'm sure they're hitting all their targets, but they're missing

"

"

#### 2.4 Action perspectives

The third question we asked ourselves is what a European way means in terms of what it is that we actually should do. There is an abundance of reports on the current developments and of directives But at the same time there is a remarkable shortage of proposals for concrete action, implementation of policies takes a long time and, looking at the role governments should play, most politicians and top officials in the civil service show a serious shvness and embarrassment to act.

In the Digitranscope project, we have therefore conducted not just desk research on the challenges that govern-

ments face and on how these relate to new governance models more in general<sup>21</sup>. In addition, we also organized intensive multidisciplinary workshops to (a) collect and compare experiences with the digital transformation of governments themselves and (b) explore ways to create an effective interplay between the various national and transnational layers, as well as between governments, industry, civil society and science. Apart from identifying several tips and tricks, we searched for real game-changers to consider as pillars for the European way to fundamentally shift the course of the current system. We are briefly working out three.

#### Data sovereignty

32

The probably most talked about game-changer at the moment is to put real control over personal data into practice. Data sovereignty is essential, even more so than technological sovereignty. Everyone's right to control his or her personal data is one of the principles of the GDPR and also a general notion behind the Single Digital Gateway regulation for companies. But in general people have no clue how to exercise this right and even if they do have a clue, it is almost impossible to actually be in control. First. transparency is still at best fragmented when it comes to proactively letting people know who has personal data on them, who uses them and how, and with whom they are shared and for what reasons<sup>22</sup>. Secondly, there is also almost nowhere any practical way for an ordinary person to correct personal data or have them corrected, or to explicitly either refuse or give consent for sharing personal data.

Despite the GDPR, a huge amount of personal data is still continuously collected and used online by many private as well as public parties in the EU without people giving consent or even knowing that it is happening. Of

course, many don't care as long as they can use their app and cherish its added value. They are glad not to have to give their data every other second for endless reasons and happy for personalized advertisements that suit them. But the way in which things are happening at the moment is serious food for thought. It is not only structurally against the law. It fuels uncertainty and mistrust of being followed and monitored every step of vour life.

Estonia has been the first country to empower its citizens to really exercise their right to control personal data and there are indeed examples of Estonian government officials being convicted for viewing personal data without a plausible reason. Other countries, like for example the Netherlands, are discussing and experimenting to take the same step. The dilemmas to consider are of course obvious. How can we still allow data

to be tracked for good reasons, e.g. disaster risk, rescue, tracking child pornography, or trafficking?

Of course, the real game-changer will be to give people this right not just for governmental data collecting and usage. It should certainly also include private companies. The case for doing so is mounting and recent proposals of the Commission on the Digital Services Act and Digital Markets Act<sup>23</sup> are going in that direction, while new technical approaches are also being tested<sup>24</sup>.

#### Inclusive arowth

A second game-changer to consider, is to create a breakthrough to drive true inclusive growth. This goes far beyond allowing everybody to fully participate in the information society.

Despite the popular idea that it is just the elderly that can't keep up with

- 23 https://ec.europa.eu/digital-single-market/en/digital-services-act-package
- 24 Various initiatives are interesting to follow here. For example the current Solid initiative of Tim Berners Lee and colleagues, https://www.csail.mit.edu/ research/solid-social-linked-data.

the changes, the fact is that there is abundant proof that the digital divide is growing in all sections of the population and showing a significant relation to social inequality in the more general sense (van Dijk, 2020). When the objective of a European way is -as proposed- first and foremost digitization and datafication for the benefit of all, this trend must be broken. Once again, this is not a call to action for just governments to deliver accessible services as already agreed (EC, 2016) but also for companies. And it is not only about accessibility or using comprehensible words, but also about an active multichannel approach because for some e-mail is so old-fashioned by now that they don't use it anymore, whereas others have still to learn the basics. It's about informing people about their obligations as well as their rights as digital citizens, about being transparent and building up their trust on what is being done with their data and what they may expect at what moment, et cetera, It's about education and, last but not least, it is not just a matter of pious promises, but

21 For an example of EU studies on this; see https:// ec.europa.eu/irc/en/publication/future-government-2030.

22 We consciously use the term 'control over personalized data' and stay away from the term 'ownership' of data

also of really tackling organizations that don't comply.

33

People won't adjust when they miss the appropriate tools, designed according to their capabilities<sup>25</sup>. But it takes more than just fixing this problem to have an inclusive information society. When people are not involved in society in general, when they feel left out, have no control over their lives, and watch everything that happens full of fear and distrust, they will also not be part of the digital changes that are flooding them. As long as that is the case, socio-economic innovations that really last won't materialize. Realizing a European way as we propose will then fail.

An effective game-changer for inclusive growth is not easy to find and deserves further investigation. However, one thing is clear. Inclusion is not just an ideological issue of social innovation, it is a matter of common sense. If you don't strive for an in-

25 https://news.un.org/en/story/2019/06/1040131.

For the benefit of all?

clusive information society because it's the right thing to do, then do it because we can't afford the dropout, which according to some estimates has now reached 20 to 25 percent of the population in the Netherlands, for example<sup>26</sup>.

34

. . .

Stricter and more comprehensive compliance and law enforcement The third game-changer we propose is stricter and more extensive compliance and law enforcement, including more systematic supervision on how the datafication market as a whole is developing. We think this is the most seriously missing link at the moment and an indispensable addition to current legislation and the other two game-changers if we want them to be effective and make a real difference.

All modern organizations, whether they like it or not, are moral actors. Analytically, their behaviour can be regulated on three levels (by self-discipline, by self-regulation in sectors

26 https://www.government.nl/documents/reports/2018/06/01/dutch-digitalisation-strategy. or professions, and by legislation) (Kimman, 2011). When it comes to datafication, we seem very liberal in addressing each other and very reluctant in actually enforcing codes of conduct, contracts or even laws. The EU and its member states mainly limit themselves to demanding fair tax payments from the Big Tech companies and imposing fines for breaking the rules, even if this is done systematically and not incidentally.

During the Digitranscope project, we touched on compliance and law enforcement many times. We give here two situations to reflect on the challenges we see with the existing approach:

★ The first concerns addressing cybersecurity weaknesses that are structural and have significant implications. As an example, think back on the worldwide ransomware attack in June 2017 that struck several major companies. simply because they hadn't updated their software in time. The attack spread like wildfire around

the world. The Danish container giant Maersk was one of the first victims, but it soon turned out that many more companies were affected. American pharmaceutical company Merck, Russian oil giant Rosneft, British advertising company WPP, Spanish food company Mondelez: computer systems were going down everywhere. In Ukraine, the airport near Kiev was hit, as were several banks. This was not the first or last time that major chain effects and even global disruptions have occurred as companies are negligent in their cybersecurity and do not consider simple things like timely patches necessary. How should we respond to these kinds of situations? It seems that we limit ourselves to a firm conversation or perhaps a fine. Apparently, serious measures are not being considered, even if the consequences are enormous and critical processes are disrupted for days. What about revoking operating permits? Why is this not part of industry self-requ-

lation schemes, nor government enforcement tools?

-

-0

0

★ The second is the enforcement of the GDPR. If, as argued, the competition in datafication for Big Tech is essentially about who holds the largest amount of personalized data, their operation fundamentally collides with the heart of the GDPR. For private data platforms, working within the GDPR means the end of their very lucrative revenue model and ultimately the end of their business. So what are we trying to achieve by imposing fines for violations? Again, revocation of operating licenses comes to mind as probably a more effective approach. Or, if their market power and their power in general are indeed so overwhelming, why not at least consider forcing the split of these companies, just as we did a few years ago when banks and insurance companies merged on a large scale? Interestingly, just before the 2020 presidential election, this has become a real consideration in the US, In

this sense, we agree that there is no such thing as the "iron law of the market" and that inequality, monopolistic control or ownership of property are political choices (Piketty, 2019).

The third game-changer would be to take serious steps in this line of thinking. This does not automatically mean more regulations and/or administrative burden. The Dutch Council of State (the supreme advisory body on legislation and the highest general administrative court) has convincingly argued that -in view of the hyper-complexity and the hyper-connectivity we live in and the speed of change- it is best to downsize laws to the core values at stake instead of losing ourselves in detailed rules that cloud what we essentially want to regulate<sup>27</sup>. This helps us much better to identify system failures and to intervene firmly if necessary.

#### 2.5 Conclusion and closing remarks

35

There is a Dutch saying that in literal translation says "gentle healers make stinky wounds" which means that it is better to treat a problem thoroughly, even if the treatment is painful, otherwise it can get worse. Despite all the miracles that we clearly like and benefit from (Wardley, 2014), the datafication has progressed so far that this saying comes to mind. We are in serious danger of completely losing the human touch in datafication, and in that sense things are really getting out of hand. If the question at the beginning of the chapter was "And what, if any, is the role of government in all of this?". the answer seems now clear enough. Big Tech and the market it has created will not change by itself because it is much too profitable, and citizens cannot force the market to do so. So it is up to the advernment to do what the government exists for. That role is not just facilitating and supportive by repairing social inequalities as inevitable collateral damage of datafication as we now know it. That

<sup>27</sup> See (in Dutch) https://www.raadvanstate. nl/@112661/w04-18-0230/

role is to proactively protect public interests based on the type of society we want. It is the natural role of the State to condition the game by determining the rules, explicitly based on human rights and fundamental freedoms, and by systemically enforcing the laws about playing the game.

The systemic changes we've seen over especially the last decade are not easy to adjust. As mentioned, major interests are at stake. The proposed game changers are interventions that are actually only really effective when deployed at EU level. There, the guiding principles must be formulated and maintained. This does not mean that the implementation cannot start with a number of front runners or that everything has to be implemented in exactly the same way and at exactly the same time. Digitization and datafication are not as hot political topics as climate change, health care or social security, on which political parties may differ in major ways. For the benefit of all, the interplay between the layers of government must be determined

on a situation-by-situation basis, and politically this seems quite possible<sup>28</sup>.

Of course, after this exploratory Digitranscope study, the work is not over vet. This should also include topics that we have not focused on so far. Looking at what we touched in this chapter, it would make sense to explore the role of government to make Europe less dependent on the US and East Asia in this ongoing competition. Another issue would be how to improve the internal organization of public administration to act in a more coherent and consistent manner. The silos as we know them all work from their own perspective. One moment, Big Tech companies are asked to invest and establish their data centers in the EU: the next moment their integrity is guestioned. So what do we really want from them?A recent observation is that the COVID-19 crisis. at least in the EU, has led to an interesting reappraisal in society of the role of both government and science.

28 See https://www.living-in.eu/ to get inspired.

This also applies to digitization and datafication, but the question is of course for how long. The EC and the other layers of government in the EU would do well to use this momentum together to really implement the European way as recommended. At the same time, the mistrust we now feel about Big Tech, but also about other private sectors, does not necessarily lead to a renewed confidence of society in government. In the EU, for example, some governments also use AI in incomprehensible, hidden and rigorous ways that rightly scare people. A successful European path depends on the clear profile, transparency and unambiguous intentions of the government. It needs a government that is not part of the problem, but undeniably just part of the solution. And a government that is ahead of the problem.

#### References

**Aldred J.** License to be had how economics corrupted us, Allen Lane. 2019

Cocking D. and van den Hoven J. Evil online, Wiley Blackwell. 2018 Council of Europe. European Convention on Human Rights. 1950. https://www.echr.coe.int/Pages/home. aspx?p=basictexts

Cukier K. and Mayer-Schoenberger V. The Rise of Big Data: How it's changing the way we think about the world, Foreign Affairs, May/June 2013. https://www.foreignaffairs.com/ articles/2013-04-03/rise-big-data **European Commission,** A Europe *Fit for the Digital Age*, 2021 https:// ec.europa.eu/info/strategy/priorities-2019-2024/europe-fit-digital-age\_en

**European Commission.** *Directive* (EU) 2016/2102 of the European Parliament and of the Council of 26 October 2016 on the accessibility of the websites and mobile applications of public sector bodies. Publications Office of the European Union. 2016.

Edge Forum, 2015.


vard University Press. 2019. Press. 2020.

Harari Y. N. The world after corona-**Zuboff S.** The age of surveillance virus, Financial Times, 2020. https:// capitalism: The fight for a human www.ft.com/content/19d90308future at the new frontier of power, 6858-11ea-a3c9-1fe6fedcca75. Profile Books. 2019. Kimman E. Understanding compliance, Rozenberg Publishers 2011. **Mazzucato M.** *The entrepreneurial* state: debunking public vs private sector myths, Rev. Ed., with a new foreword, Penguin Books 2018a. Mazzucato M. The value of everything: making and taking in the global economy, Allen Lane. 2018b. **Moschella D.** *The next generation of digital game-changers*, Leading Edge Forum. 2011. Moschella D. and Mead K. Leveraging 'The Matrix'- digital ecosystem *dynamics and strategies*, Leading Piketty T. Capital and ideology, Har-Rajan R. The third pillar: How markets and the state leave the community behind, William Collins. 2020. **van Dijk J.** *The digital divide*, Polity Wardley S. Of wonders and disruption, Leading Edge Forum, 2014.

37 



# PART A: on the Governance of Digital Data

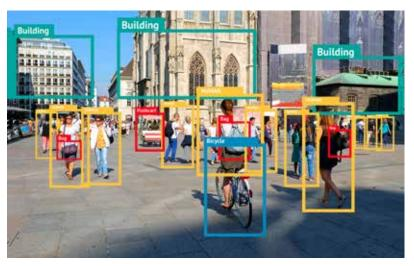


Marina Micheli, Marisa Ponti, Massimo Craglia, Anna Berti Suman

## 3 Data governance models emerging from the practices of social actors<sup>1</sup>

#### 3.1 Introduction

This chapter illustrates the results of our research on the emerging governance models for personal data. The research examined current discourses and practices for the governance of personal data enacted by various social actors. In particular, it scrutinised approaches for accessing, controlling, sharing and using data in today's platform economy and derives four emerging models of data governance that are alternative to the dominant approach of 'big tech'. These models could be understood as inventive practices that problematize current arrangements for data acces, control and use and reassemble them in accordance to the interests of the actors involved.



1 This chapter draws on the following article: Micheli M., Ponti M., Craglia M., & Berti Suman A. (2020). Emerging models of data governance in the age of datafication. *Big Data & Society*, 7(2), https://doi. org/10.1177/2053951720948087

 Data governance models emerging from the practices of social actors
 41

## "

With this research we wish to increase knowledge about the practices for data governance that are currently developed by various societal actors beyond 'big tech' - emphasizing these actors' power to control how such personal data is accessed and used to produce different kinds of value.

## 11

In the last years, following scandals like Cambridge Analytica and new regulations for the protection of data like the GDPR, there is mounting attention concerning how data collected by big tech corporations and business entities might be accessed, controlled, and used by other societal actors. Scholars, practitioners and policy makers have been exploring the possibilities of agency for data subjects (which are those that have generated the data, consciously or not), as well as the 'alternative data regimes' that could allow public bodies to use such data for their public interest mission. Yet, the current circumstances, which are the result of a tradition of 'corporate self-regulation' in the digital domain and an overall

laissez-faire approach, see the hegemonic position of a few technology corporations that have established de-facto guasi-data monopolies. In terms of data governance, this is reflected in an asymmetry of power between those corporations, which hold most of the decision-making power over data access and use, and other stakeholders, including those who created such data in the first place. With this research we wish to increase knowledge about the practices for data governance that are currently developed by various societal actors - beyond 'big tech' emphasizing these actors' power to control how such personal data is accessed and used to produce different kinds of value.

#### 3.2 Data governance: A social science-informed definition

The term governance has been extensively used in the last two decades but its meaning is still ambiguous (Colebatch, 2014). Our understanding is informed by existing debates in the political science and risk scholarship (Kooiman, 2003; Colebatch, 2014) where, for example, governance has been framed as "the multitude of actors and processes that lead to collective binding decisions" (Van Asselt and Renn 2011: 431). Governance broadly refers to the web of actors involved, with different roles, in the process of governing a system. The term stresses a discontinuity from so-called "command-and-control" by the State, and acknowledges that a broader set of actors and institutions are (also) involved in managing societies (private sector, civil groups and other non-aovernment entities) (Kooiman, 2003). As Wolf (2002) puts it, the governance phenomenon takes place within *horizontally*-organized structures where both state and nonstate actors (including citizens) inter-

act. Yet this is easier in theory than in practice as power disparities among actors continue to exist and matter. Market actors often benefit from these more fluid allocations of power and responsibilities (DeNardis, 2019; Srnicek, 2017), at the detriment of less (economically) powerful actors such as citizens, communities and civil society organizations (Heeks and Shekhar. 2019).

Based on this understanding of governance, we examine in this chapter ways in which personal data collected through datafication processes is and could be governed. This contribution, however, adopts a social science-informed perspective of data governance that complements other framings, such as those of platform governance or privacy and data protection law. Our perspective on data oovernance draws in particular from science and technology studies and critical data studies, which informed our work through concepts of data infrastructure (Kitchin and Laurialt, 2014) and data politics (Ruppert et

arships and concepts, we understand data governance as the power relations between all the actors affected by, or having an effect on, the way data is accessed, controlled, shared and used, the various socio-technical arrangements set in place to generate value from data, and how such value is redistributed between actors. Such social science-informed definition allows moving beyond concerns of technical feasibility, efficiency discourses and 'solutionist' thinking. Instead, it points to the actual goals for which data is managed, emphasising who benefits from it, the power un(balances) among stakeholders (or lack of thereof), the kind of value produced, and the mechanisms (including the underlying principles and system of thoughts) that sustain these approaches. Based on this conceptualisation, the chapter examines four emerging data governance models.

## Data governance models emerging from the practices of social actors 43

#### 66

al., 2017). Informed by these schol-

the power relations between all the actors affected by, or having an effect on, the way data is accessed, controlled, shared and used, the various socio-technical arrangements set in place to generate value from data, and how such value is redistributed between

actors.

"

#### **3.3 Research Strategy**

We delved into grey and academic literature, as well as news articles and websites of recent projects and initiatives to look for emerging practices of data governance. The collection of resources started in preparation of a workshop held in October 2018 on data governance with seventeen invited experts from academia, public sector, policymaking, research and consultancy firms (Micheli et al., 2018). We adopted a flexible search strategy and used a snowballing approach including progressively new sources according to their relevance to the theme of interest. The initial sources considered were identified for the preparation of the workshop and from the inputs provided by the workshop participants. A subsequent step was to review related work, which addressed similar issues or was directly linked to the sources examined. Simultaneously, we kept track of new publications and on-going projects or initiatives. The review strategy proceeded iteratively, until the typology of the models was consolidated. The review covered

documents, publications, news and websites in English that addressed emerging practices for the governance of data with a focus on the European context. On the whole, it included 72 academic articles. 16 book chapters. 63 reports and policy documents, and 22 websites of projects/initiatives. The resources were collected in the time span from October 2018 to July 2019, with 9 documents added during the review process. More detailed information about our research strategy can be found in the scientific article from which this chapter draws (Micheli et al. 2020).

To guide our analysis and description of the emerging models of data governance we used the analytical dimensions, drawing in particular from Winter and Davidson (2018) and Abraham, Schneider and vom Brocke (2019) (Table 3.1).

Dimension	Definition					
Stakeholders	The individuals, institutions, organisations or groups					
	who are affected by, or have an effect on, the way					
	data is governed and the value created.					
Governance goals	The objectives held by actors who influence how data					
	is governed.					
Value from data	The resources expected to be generated from the					
	use of data and how these are distributed among					
	actors and across society.					
Governance mech-	The different instruments adopted to achieve specif-					
anisms	ic governance goals, including the underlying prin-					
	ciples.					
Reciprocity	The power relations between stakeholders for data					
	access and use.					

Table 3.1: Analytical dimensions

#### 3.4 Emerging data governance models

This section presents the data governance models identified following the five dimensions described above These models should be understood as ideal types. They are abstract constructs. They are not intended as an exhaustive description of the state of the art, but as a contribution in synthetizing emerging data governance models. The four models described are labelled: data sharing pools (DSPs), data co-operatives (DCs), public data trusts (PDTs), personal data sovereignty (PDS)

#### Data sharing pools

Different actors join a DSP to 'analyse each other's data, and help fill knowledge gaps while minimizing duplicative efforts' (Shkabatur, 2019: 30). By creating these partnerships, they ease the economic need for exclusive rights and obtain limited co-ownership stakes in the resulting data pool. Data is treated and exchanged as a market commodity with the aim of producing data-driven in- 2017: 184).

# Data sharing pools are horizontal joint initiatives among data holders to aggregate data from different sources to create more value through their combination. 11

66

novation, new services, and economic benefits for all the parties involved (Carballa Smichowski, 2019). DSPs are horizontal joint initiatives among data holders to aggregate data from different sources to create more value through their combination (Mattioli, 2017; Shkabatur, 2019). Their overall rationality is attuned with dominant discursive regimes of Big Data (Kitchin, 2014) and lies in the assumption that 'the greatest advantages of data sharing may be in the combination of data from multiple sources, compared or 'mashed up' in innovative ways' (Mayer- Schonberger and Cukier. 2013 cited in Mattioli.

## Data governance models emerging from the practices of social actors 45

A key mechanism for DSPs is the contract, a legal and policy framework, that defines the modalities for data sharing, how data can be handled, and for which purposes. These contracts could be 'repeatable frameworks of terms and mechanisms to facilitate the sharing of data' between entities, which are especially useful for organisations that do not have the know- how and legal support to leverage data (Hall and Pesenti, 2017; Hardingens and Wells, 2018). Although these frameworks have been referred to as data trusts. there is not a full consensus whether they could be assimilated to actual legal trust structures or, instead, to a 'marketing tool' that facilitates the sharing of data (Delacroix and Lawrence, 2019; 242). The assumption of such contracts is that all parties benefit since the DSP enables them to obtain easily data that would otherwise be inaccessible. There is reciprocity between partner organisations, but only data holders are involved, as data subjects tend to be

66

Data co-operatives enable a de-centralised governance approach in which data subjects 'voluntarily pool their data together, to create a common pool for mutual benefits'.

#### 11

by the governing rules they discuss, negotiate and then agree upon' (Ho and Chuangt, 2019: 203).

The underlying principles of DCs stem from the co-operative movement, established in UK and France in the 19th century, and from the more recent platform cooperativism (Scholz, 2016). The cooperative movement promotes fairer conditions of value production, in a non-monopolistic and transparent setting, alternative to the dominant capitalist model (Pazaitis et al., 2017). Analogously, DCs address the power unbalances of the current data economy and are an explicit attempt to rebalance the relationship between data subjects.

data platforms and third-party data users. Enabling mechanisms for DCs are 'bottom-up data trusts' (Delacroix and Lawrence, 2019): agreements and contracts that provide the means for citizens to be informed. express their preferences and concretely decide how to share their data and for which purpose.

DCs need to generate sufficient income for their maintenance and development, but are not based on profit-maximising objectives. They often aim to create public value across society, including promoting social change and addressing societal issues, for instance by fostering equality, digital rights, environmental

causes or medical research (Carballa Smichowski, 2019: Sandoval, 2020). Many DCs are 'commons-based' and open, blurring the distinction between the notion of data commons and DCs ('open cooperativism') as data is shared with an open license and made public (Carballa Smichowski, 2019; Ho and Chuangt, 2019; Pazaitis et al., 2017; Sandoval, 2020).

Examples of DCs operating with health data are MIDATA.coop and Salus Coop that let citizens donate their personal health information for scientific research (for a more comprehensive overview of data and platform co-operatives see Chapter 4). Although there is a growing interest in DCs for ethical approaches to data sharing and use (e.g. Ilves and Osimo, 2019), at the moment this model struggles to scale up and to compete against big tech that are advantaged by their monopolistic position, their critical mass of users, and greater financial resources (Sandoval, 2020)

excluded from the relation and are at best depicted as passively benefiting from it. A practical limitation for data sharing pools consists in the transaction costs, such as data preparation, ensuring privacy and interoperability challenges, which put small businesses and under-funded entities at a disadvantage (GovLab, 2018). A further limitation is that often there is one dominant partner (Carballa Smichowski, 2019). Therefore, although involving potentially many actors beyond big tech platforms, the relations are not necessary as horizontals (and sustainable) as claimed.

#### Data co-operatives

DCs distribute data access/rights among actors like DSPs, but differently from those, provide higher involvement of data subjects and are guided by different goals. DCs enable a de-centralised data governance approach in which data subjects 'voluntarily pool their data together, to create a common pool for mutual benefits' (Ho and Chuanot.

# 2019: 204). Participants of DCs share data while retaining control over it, having a say on how it is managed and put to value, and not submitting to the extractive logic of digital capitalism (Borkin, 2019; Ho and Chuangt, 2019). Therefore, data subjects are key stakeholders with-

in DCs. By establishing a relationship of trust with the cooperative that manages data on their behalf, they preserve democratic control over their data and might demand an equitable share in the benefits produced (Borkin, 2019; Delacroix and Lawrence, 2019). This model is characterised by high reciprocity since 'all parties are stakeholders and are equally affected and bound

## Data governance models emerging from the practices of social actors 47

#### Public data trusts

PDTs refer to a model of data governance in which a public actor accesses, aggregates and uses data about its citizens, including data held by commercial entities, with which it establishes a relationship of trust (Delacroix and Lawrence, 2019: Hall and Pesenti, 2017; Mulgan and Straub, 2019). Several stakeholders might be involved in this model, including city administrators, managers of public institutions, platform companies, trusted data intermediaries, research institutions, startups, and SMEs. Public administrations may also invite third-parties to access their data sources and develop data-driven services or to offer guidance on data sharing (Hall and Pesenti, 2017: Morozov and Bria. 2018). A key goal of PDTs is to integrate data from multiple sources to inform policy-making, promote innovation and address societal challenges, while adopting a responsible approach to the use of personal data (Bass et al., 2018; Morozov and Bria, 2018).

Personal data

sovereignty for

empowerment,

economic growth.

private profit and

knowledge

Public data trusts

for public interests

and more efficient

public service

delivery

Public bodie

#### "

In public data trusts. public actors assume the role of trustees that quarantee citizens' data is handled ethically, privately and securely. 11

In PDTs, public actors assume the role of trustees that guarantee citizens' data is handled ethically, privately and securely. Thus they imply the establishment of a relationship of trust between citizens and public bodies: citizens must be reassured that public actors are capable of keeping their personal information safe and secure and that they will use such data for the public interest (Collinge, 2018). To earn trust from citizens, public bodies might engage in citizens' consultations and living labs, or require the intervention of external independent organisations that act as trusted intermediaries (Collinge, 2018; EC, 2020c; Mulgan and Straub, 2019). These trusted intermediaries are new institutions that are allegedly held to account for securely managing data, preserving citizens' privacy, and maximising the public value of data (Mulgan and Straub, 2019). These entities will be independent and unrelated to for-profit firms and big tech corporations, and will guarantee that data is managed without abuses through strong accountability and standards. Even if citizens are mostly seen as recipients who benefit from services and policies developed through PDTs, they might be explicitly involved through 'trust building' governance mechanisms such as living labs, public consultations and civic society initiatives.

An underlying assumption of PDTs is that all data with a public interest component is part of a nation infrastructure, therefore the information it affords should be 'socialised' to produce value for citizens and society as a whole (Cardullo, 2019; Morozov and Bria, 2018). At present PDTs are largely limited to small pilot projects (see also Chapter 6 in this volume for more information about the

obstacles of European local administrations in getting access to commercial sector data). A key enabler would be a legal framework mandating private companies to grant access to data of public interest to public actors under conditions specified in the law (Shkabatur, 2019). This was considered by the EC (2020c), which then appointed a High-Level Expert Group on Business-to- Government data sharing. The issue has also been discussed at national level in Europe. For instance. French Member of Parliament Belot proposed creating the legal concept of 'territorial interest data' to give local governments the power to demand access to data (Carballa Smichowski, 2019).

Figure 3.1 - Vignette of the data governance models examined in the chapter. Data governance models emerging from the practices of social actors 49

**Data cooperatives** for public interest, scientific research and empowerment



Data sharing pools for private profit and economic growth

## "

#### Personal data sovereignty

The PDS model is characterised by data subjects having greater control over their data, both in terms of privacy management and data portability compared to the current dominant model. The label comes from the broader principle of technological sovereignty, which concerns subjects, public administrations, or governments regaining control of technology, digital content and infrastructures - thus reducing the influence of IT commercial enterprises and of foreign states in which these companies reside (Villani, 2018) (See also Chapter 2).

This model promotes a different and fairer data economy, echoing critical accounts of surveillance capitalism (Lehtiniemi, 2017). Data subjects are envisioned as key stakeholders together with digital service providers - which deliver the means for subjects to control, use and share their data - and re-users with whom data subjects decide to share their data (Ilves and Osimo, 2019).

## Personal data sovereignty is expected to produce

value in the form of data subjects' self-determination. knowledge, and public interest. but at the same time foster economic growth through an eco-system of new commercial services supporting it. 11

This governance model pursues two goals: it increases individuals' self-determination, granting more opportunities to access, share and use personal data, engendering a more balanced relationship between users and digital platforms; and it fosters a socially beneficial usage of data through the development of new data-driven services centred on user needs (Ilves and Osimo, 2019; Lehtiniemi, 2017).

Among the main mechanisms enabling PDS are personal data spaces, like Digi.me, Citizen-me or Meeco, which consist of 'intermediary services' allowing users to store their personal data, collecting data disseminated in different platforms, and control their sharing with third parties (Lehtiniemi, 2017). These services, which appeared in early 2000s, have been strengthened by Art. 20 of the GDPR (data portability). They are expected to remove obstacles for individuals wanting to exchange their data for research or other purposes, acting as trusted intermediaries and improving citizens' ability to make choices about their data (Delacroix and Lawrence, 2019).

PDS has been especially encouraged within the context of MyData, an international movement and a community of activists, non-profit organisations, think-tanks as well as commercial actors, start-ups and SMEs. PDS is expected to produce value in the form of data subjects' self-determination, knowledge, and

## public interest, but at the same time to foster economic growth through an ecosystem of new commercial services supporting it. A limit of this model lies in its dependence on personal data spaces as these are currently adopted by only a niche of users and often fail to scale beyond pilots (Ilves and Osimo, 2019). Furthermore, as business entities, they may have interest in how to 'nudge' users and a few personal data spaces might gain more power in the market (Lehtiniemi, 2017). Another shortcoming is that citizens have limited awareness about platforms' use of personal data for profit and the need for alternative models of value production, and the majority would not be capable, nor have the time, to take advantage of the opportunities offered by these intermediary services (e.g. Andrejevic, 2014). Envisioning citizens as 'market agents' (Lehtiniemi and Haapoja, 2020) free to choose from an ecosystem of personal data spaces might not fully address the asymmetries of power of the current data landscape.

#### 3.5 Discussion

In this chapter we contribute to the policy debate using a socio-technical perspective to describe four emerging models of data governance: Data sharing pools (DSPs), Data co-operative (DCs), Public data trusts (PDTs) and Personal data sovereignty (PDS). The models are abstract conceptualisations (Kvist, 2006) that do not necessarily represent discrete implementations of data governance. Nonetheless, they provide a foundation for discussion on alternative approaches or "desirable futures" for accessing and sharing data in the age of datafication in which the benefits of data are distributed among those who created them and across society. (Jasanoff, 2015). All models highlight a concern for redressing the structural power imbalances between corporate big data platforms and other actors, such as data subjects, public bodies, third parties, civil society and researchers. There are nonetheless substantial differences regarding which stakeholders

## Data governance models emerging from the practices of social actors 51

exert influence over data, and what value is pursued through data use.

With respect to the kind of value pursued, DSPs focus on producing economic value, while other forms of value gradually "chime in" in the remaining models, such as social change, public interest, fairness, and data subjects' self-determination. For the most part, these models could be found in niche initiatives or pilot projects, and there is still limited research concerning the value they generate and their sustainability over time (although interest in these models is signficantly increasing and many studies will probably be published in the upcoming months and years) (Borkin, 2019). At the current time, the value production and redistribution in the four models could be assessed more at the level of the imaginary, than from evaluations of tangible outcomes. In DSPs. data is a "market commodity" and economic value is redistributed horizontally among data holders who join the partnership. PDSs put

Data governance models emerging from the practices of social actors

## 66

Data co-operatives allow data subjects

to collect and aggregate their data for the public interest, while public data trusts act on behalf of citizens. aggregating and analyzing different data sources to inform policy-making and address societal challenges. 11

forward important innovations for data subjects' exerting digital rights, but do not question the datafication and commodification (Van Dijck et al., 2018) mechanisms of big data platforms. They are oriented towards the creation of value for the individual (self-determination) and new commercial actors (data services), with public interest as a by-product of these. The remaining models more expressively pursue the public interest: DCs allow data subjects to collect and aggregate their data for the public interest, while PDTs act on behalf of citizens, aggregating and analyzing different data sources to inform policy-making and address societal challenges. If in DCs a cooperative has to be trusted, in PDTs is a public body. Yet, in the latter, it might also be that a trusted external independent organisation acts as a data intermediary between citizens and a public body; this demonstrates how the abstract models can easily overlap in practice. PDTs represent a form of public-driven governance that could significantly redistribute the value of data and increase fairness, but requires the support of a new legal framework mandating access to data for public interest. Similarly, DCs are a fairer alternative of surveillance capitalism, but struggle to find financial sustainability and to reach a critical mass of users. There-

fore we did not find a single model

to be "recommended" or "promoted"

for a fairer data landscape. Instead,

a combination of all these models

should be envisioned and support-

0

6

ed by adeguate policy measures. In particular, to oppose the privatization of internet governance (DeNardis, 2019), and the resulting dominant model of data governance stirred by big data platforms, it is advisable to look at the inventive data practices of civic society and public bodies as it is from these actors that we have found more interest in the redistribution of value generated through data.

An important dimension to discuss is the extent to which these models democratize data governance allowing greater participation into decision-making processes for data access, control and use. To address such issue, we turn our attention to three models that involve data subjects. In all cases, data subjects can choose a trusted intermediary for their data, being it a commercial service from an ecosystem of personal data spaces (ie. what happens for the model of PDS), a co-operative that allow to keep democratic control over data and share responsibilities (DCs). or a public body that is entrusted by

## Data governance models emerging from the practices of social actors 53

#### 66

The more powerful data subjects are in a data governance model. the greater accountability is required to the data holders, which in turn limits risks and data misuses. "

citizens to use (their) data ethically and for the public interest (PDTs). Involving subjects in the governance of data is a key strategy to address, and avoid, many of the possible negative consequences of data governance, such as dataveillance, function creep. technocratic governance, etc. (Kitchin, 2014). The more powerful data subjects are in a data governance model, the greater accountability is required to the data holders, which in turn limits potential data misuses. At the opposite end, DSPs are only accessible to data holders and/or those in a position to pay for data. How does that model guarantee that needs and

interests of data subjects (citizens at large and marginalized groups) are accounted for? To address this, and for good data governance, it may be advisable to combine DSPs with the others models that offer more guarantees, at least in principle, in terms of accountability.

The findings of this study highlight that the same "buzzword" can be associated to different rationalities of data governance, since the notion of data intermediaries and data trusts is included somehow in all models. This underlines how important it is to think critically about data infrastructures as socio-technical products, moving beyond mere instrumental and technical aspects. Data trusts might be powerful means to reduce the power unbalances of the current data economy if adopted within DCs, while they may foster very different aims in DSPs. Indeed, in the first case these would be "bottom-up data trusts" that act in behalf of citizens' interests and preferences (Delacroix and Lawrence. 2019), while the latter

would be repeatable frameworks of terms and mechanism to facilitate the sharing of data (Hall and Pesenti, 2017). Conversely, data trusts could also be a service offered by the public sector in a top-down manner to earn trust and foster the public interest. as in PDTs.

A final consideration concerns the intertwined relationship between the data practices we have examined and the regulatory frameworks in which they exist. These data governance models can only develop further if they are sustained by appropriate legal frameworks, such as the GDPR for personal data or a new legal act to mandate access to commercial data of public interest. With the recent developments in data policy (EC, 2020), the European Commission is finally strengthening its role as transnational regulator of technology with repercussions on a global scale. Many of the measures currently released in the context of the EU data strategy were not yet published when the study presented in this article was

conducted, yet they very much relate with the models examined here especially the Data Governance Act (see the shifting political landscape detailed in the introductory chapter of this collection). A lesson learned from the present study is that, in order to address the power asymmetries of the current data landscape, it is crucial the engagement of a wider set of stakeholders. In particular, local administrations and many actors from civil society are playing an important role in shaping the emerging (alternative and more democratic) forms of data governance and should be further supported in such important effort.

#### References

Abraham, R., Schneider, J. and Vom Brocke, J., Data governance: A conceptual framework, structured review, and research agenda, International Journal of Information Management, Vol. 49, 2019, pp. 424-438

Andrejevic, M., The big data divide, International Journal of Communication, Vol. 8, 2014, pp. 1673-1689. Bass, T., Sutherland, E. and **Symons, T.,** *Reclaiming the Smart* City. Personal data, trust and the new commons, NESTA, London, UK., 2018.

Borkin, S., Platform co-operatives. Solving the capital conundrum, NES-TA and Co-operatives UK, London, UK, 2019.

Carballa Smichowski, B., Alternative data governance models: Moving beyond One-Size-Fits-All solutions. Intereconomics. Review of European Economic Policy, Vol. 54, No 4, 2019, pp. 222-227.

**Cardullo, P.,** Smart commons or a "Smart Approach" to the commons? In: Cardullo, P., Di Feliciantonio, C.

## Data governance models emerging from the practices of social actors 55

and Kitchin, R. (Eds.) *The Right to* the Smart City, Emerald Publishing Limited, Bingley, 2019, pp. 85–98. **Collinge, A.,** *A 'new deal' for city* data? 2018. Available at: https:// data.london.gov.uk/ blog/a-newdeal-for-city-data/ (accessed 18 June 2020).

Delacroix, S., & Lawrence, N. D., Bottom-up data trusts: Disturbing the 'one size fits all' approach to data governance, International Data Privacy Law, Vol. 9, No 4, 2019, pp. 236-252.

DeNardis, L., The social media challenge to internet governance, In: Graham M. and Dutton, W. H. (Eds.) Society and the Internet: How Networks of Information and Communication are Changing Our Lives. Oxford University Press, Oxford, 2019. pp. 389-402.

European Commission. Communication from the Commission to the European Parliament, the Council, the European Economic and Social Committee and the Committee of the Regions. Shaping Europe's Digital Future. COM(2020) 67 Final,

Publications Office of the European Union, Luxembourg, 2020. GovLab. Data Stewards: Data leadership to address 21st century challenges. In: Medium. 2018. Available at: https://medium.com/@TheGov-Lab/data-stewards-data-leadership-to-address-21st-century-challenges-a5e555cd4235 (accessed 18 June 2020).

Hall,W., and Pesenti, J., Growing the artificial intelligence industry in the UK. Independent report, UK. 2017.

Hardingens, J. and Wells, P., Defining a 'data trust'. In: Open Data Institute Blog. 2018. Available at: https://theodi.org/article/defining-a-data-trust/ (accessed 18 June 2020).

Heeks, R., and Shekhar, S., Datafication, development and marginalised urban communities: An applied data justice framework. Information, Communication & Society, Vol. 22, No 7, 2019, pp. 992-1011. Ho, C. and Chuangt, T. Governance of communal data sharing. In: Daly A, Devitt K. and Mann M.

(Eds.) Good Data. Institute of Network Cultures, Amsterdam, 2019, pp. 202–213.

#### Ilves, L. K., and Osimo, D.,

A roadmap for a fair data economy. Policy Brief, Sitra and the Lisbon Council. Helsinki, 2019.

Jasanoff, S., Future imperfect: Science, technology, and the imaginations of modernity. In: Jasanoff S. and Kim S. H. (Eds.) Dreamscapes of Modernity: Sociotechnical Imaginaries and the Fabrication of Power. University of Chicago Press, Chicago, IL, 2015, pp. 1–33.

**Kitchin, R.,** *The Data Revolution:* Big Data, Open Data, Data Infrastructures and Their Consequences. Sage, London, 2014.

Kitchin, R. and Laurialt, T. Towards critical data studies: Charting and unpacking data assemblages and their work. In: Thatcher, J., Eckert, J. and Shears, A. (Eds.) Thinking Big Data in Geography. New Regimes, New Research. University of Nebraska Press, Lincoln/London, 2014, pp. 83-94.

Kooiman, J. Governing as Governance. Sage, London, 2003. Lehtiniemi, T., Personal data spaces: An intervention in surveillance capitalism?, Surveillance & Society, Vol. 15, No 5, 2017, pp. 626-639. Lehtiniemi, T. and Haapoja, J., Data agency at stake: MyData activism and alternative frames of equal participation, New Media & Society, Vol. 22, No. 1, 2020, pp. 87-104. Mattioli, M. The data-pooling problem, Berkeley Technology Law Journal, Vol. 32, 2017, pp. 179–236. Micheli, M., Ponti, M., Craglia, M., and Berti Suman, A. Emerging models of data governance in the age of datafication. Big Data & Society, Vol. 7, No. 2, 2020, pp.1-15. Micheli, M., Blakemore, M., **Ponti, M.,** et al. The governance of data in a digitally transformed European Society. Report of the second Workshop of the Digitranscope

Project, Publications Office of the

Morozov, E., and Bria, F., Rethink-

ing the Smart City: Democratizing

European Union, Luxembourg,

2018.

*Urban Technology.* Rosa Luxemburg Stiftung, New York, 2018. Mulgan, G. and Straub, V. The

new ecosystem of trust: How data trusts, collaboratives and coops can help govern data for the maximum public benefit. Nesta, London, 2019. Available at: https://www.nesta.org. uk/blog/new-ecosystemtrust/ (accessed 18 June 2020). **Open Data Institute** Data trusts: Lessons from three pilots. Report, Open Data Institute, London. 2019. Available at: https://theodi.org/article/odi-data-trusts-report/ (accessed 20 June 2020).

Pazaitis, A., Kostakis, V. and **Bauwens, M.,** Digital economy and the rise of open cooperativism: The case of the enspiral network, Transfer: European Review of Labour and Research, Vol. 23, No 2, 2017. pp. 177–192.

Ruppert, E., Isin, E. and Bigo, D., Data politics, *Big Data & Society*, Vol. 4, No. 2, 2017, pp. 1–7. Sandoval, M., Entrepreneurial activism? Platform cooperativism between subversion and co-optation, Critical Sociology, Vol. 46, 2020, pp. 801-817.

Scholz, T. Platform cooperativis Challenging the corporate sharir economy. Report for the Rosa Lu emburg Foundation, New York, Shkabatur, J., The global comr of data, Stanford Technology La Review, Vol. 22, 2019, pp. 1-46. Van Asselt, M. and Renn, O., Risk governance, *Journal of Risk Research*, Vol. 14, No. 4, 2011, pp. 431–449.


Wolf, K. D., Contextualizing normative standards for legitimate governance beyond the state, In Grote, J. R. and Gbikpi, B. (Eds.) Participatory Governance: Political and Societal Implications. Leske und Budrich, Opladen, 2002, pp. 35-50.

Van Dijck, J., Poell, T. and De Waal, M., The Platform Society: Public Values in a Connective World. Oxford University Press, Oxford, 2018.

Villani, C., For a meaningful artificial intelligence: Towards a French and European strategy, Mission

#### Data governance models emerging from the practices of social actors 57

No. 6,	assigned by the Prime Minister
	Edouard Philippe. 2018.
ism.	Winter, J. S., and Davidson, E.,
ing	Big data governance of personal
ux-	health information and challenges
2016.	to contextual integrity, The Informa-
mons	tion Society, Vol. 35, No. 1, 2019,
aw	pp. 36–51.
5.	



# Igor Calzada 4 Seeing Platform and Data Co-operatives Through European Pandemic Citizenship<sup>1</sup>

#### 4.1 Introduction: European Pandemic Citizenship at Stake

In Europe, many citizens will likely be unemployed during and probably as a result of the COVID-19 crisis (McKinsey, 2020; Parker, 2020). The coronavirus does not discriminate, yet it has unevenly distributed economic and social impacts across and within state borders by producing a new pandemic citizenship regime that exposes health, socio-economic, cognitive, and even digital vulnerabilities (Calzada, 2020a). By contrast, the COVID-19 pandemic has also shown that the digital platform economy can offer opportunities to continue working and earning even during times of crisis. But how can job guality be ensured for all platform workers while also creating further democratic socio-economic *platformised* alternatives to revert the algorithmic and data-opolitic (data oligopolies; Stucke, 2018) extractivist business-as-usual hegemonic paradigm (Barns, 2020; Belloc, 2019; De Marco et al., 2019; Digital Future Society, 2019; Fairwork Foundation, 2020; Helberger et al., 2018; Kilhoffer et al., 2019; Lane, 2020; Riso, 2020; Taylor, 2020)?

Nominally, over the last decades, globalisation has led to a new class of global citizenship for workers (Calzada, 2020b). While the access to this global citizenship remains uneven, many have enjoyed unlimited freedom to move, work, and travel. However, COVID-19 has drastically slowed down this global citizenship regime and introduced a new level of ubiquitous vulnerabilities in global affairs by inciting a new pandemic citizenship regime in which citizens—regardless of their locations—share fear, uncertainty, and risks (Taylor, 2020). Furthermore, COVID-19 is deeply and pervasively related to data and

<sup>1</sup> This chapter draws on the following article: Calzada, I. 'Platform and Data Co-operatives Amidst European Pandemic Citizenship', Sustainability, Vol. 12, No 20, 2020d, pp. 8309. doi: https://doi.org/10.3390/su12208309.

#### "

Under these extreme circumstances, the European pandemic citizenship thus could be described as follows: the post-COVID-19 era, on the one hand, has dramatically slowed down several mundane routines for citizens such as mobility patterns while, on the other hand, it has exponentially increased demanding new professional pressures, emotional fears, life uncertainties, algorithmic exposure, data privacy concerns, health-related direct risks, and socioeconomic vulnerabilities depending eminently on the material and living conditions shared by a wide range of citizens regardless of their specific geolocalisation in Europe.

## 11

artificial intelligence (AI) governance issues, which expose citizens' vulnerabilities in a potential surveillance state and market (Hintz, Dencik and Wahl-Jorgensen, 2017; Kitchin, 2020; Morozov, 2020; Zuboff, 2019), Under these extreme circumstances, the European pandemic citizenship thus could be described as follows: the post-COVID-19 era, on the one hand, has dramatically slowed down several mundane routines for citizens

such as mobility patterns while, on the other hand, it has exponentially increased demanding new professional pressures, emotional fears, life uncertainties, algorithmic exposure, data privacy concerns, health-related direct risks, and socio-economic vulnerabilities depending eminently on the material and living conditions shared by a wide range of citizens regardless of their specific geolocalisation in Europe.

Actually, the responses to this pandemic emergency have varied extremely from location to location, even within the same state. It is true that the pandemic caused in many countries a lockdown, which then boosted online work and online delivery of goods via platforms, putting further pressure on platform workers. But it also allowed many communities and particularly civic groups and activists to respond resiliently, pushing ahead co-operatives and reinforcing social capital. Among the resilience strategies adopted by European governments, collective intelligence stemming from a proactive citizenship response has been highly considered to further avoid dystopian measures that could exacerbate existing social inequalities and techno-political vulnerabilities among European pandemic citizens (Bigo, Isin and Ruppert, 2019). A particular collective intelligence response emerging in Europe is the creation of digital co-operatives (Borkin, 2019; Cherry, 2016; McCann and Yazici, 2018), also known as *platform* 

co-operatives (Scholz, 2016; Schneider, 2018; Scholz and Schneider, 2017; 2015) and data co-operatives (Blassimme et al., 2018; Hardjono and Pentland, 2019a; Hafen, 2019; Pentland et al., 2019). Nonetheless. this is not the only resilient strategy adopted within the literature of data governanc models.

There is a growing consensus in Europe that it is urgent for governments to start filling the same role in the information society that they have traditionally taken in the post-industrial society: not only fixing market failure but also regulating the digital power relations and supervising actual economic interplay among stakeholders (Calzada, 2020c). This means not just demanding fair tax payments by the big tech companies and imposing fines when they violate the GDPR or when they abuse their market power. There is much more and more fundamental issues-at stake that calls for government attention beyond public intervention: this chapter refers to it as fostering

#### Seeing Platform and Data Co-operatives Through European Pandemic Citizenship 61

social innovation among stakeholders in civil society (Moulaert and Mac-Callum, 2019). The COVID-19 crisis has clearly shown that citizens are highly dependent on data technoloov and the economic value it creates. The COVID-19 crisis has thus led to an explicit, necessary revaluation in society of the roles of both government and citizens through extending economic and socially innovative alternatives to digitization and datafication (Moulaert and MacCallum, 2019). We are referring to co-operatives (Beckett, 2019).

## 

## 4.2 Rationale: **Co-operatives as a Collective Resilient Response to the Pandemic Crisis**

Historically, co-operatives have been created when people work together-now with the help of technology—to respond with collective resilience to complex crises and to mobilise a wider range of information, ideas, labour, and insights to address social structural transformations through disruptive economic innovations (Calzada, 2013). The co-operative movement began in the UK and France in the 19th century. Remarkably, though, several unique regionally rooted experiences with strong communitarian identity have flourished in Europe since then, such as the Mondragon case in the Basque Country (Spain) in the 1950s (Bengu, 2018; Clamp and Alhamis. 2010: Ellerman. 1984: Gupta 2014; Heales et al., 2017) and the Emilia Romagna case (Italy) in the 1970s (Battilani and Zamagni, 2012; Borzaga and Galera, 2012; Gonzales, 2010).

At present, against the fragile backdrop of the pandemic, European citizens working in tourism, the arts, retail, and education and all informal workers are the hardest hit (Kilhoffer et al., 2019; Gramano, 2019). Further, marginalized low-income working-class citizens and immigrants are more adversely affected than the average of the standard population (Eubanks, 2017). Income inequality is growing, confidence in governments is eroding, and increasingly more people are embracing populism (Dver-Witherford, 2020). Workers may lose power and a sense of agency over their lives and consequently their own data because the free market has been allowed to develop into a *data-opo*ly without regulatory frameworks or rules (Delacroix and Lawrence, 2019). To this end, how can working citizens organize, regain control of their data, and participate in building socio-economic alternatives to alter the existing data governance extractivism to protect pandemic European citizens' digital rights

(Calzada and Almirall, 2020)? How does European citizenship (reacting and therefore self-organising) challenge data extractivism (Morozov, 2019) and surveillance capitalism? Is there any alternative response to big tech AI-driven data-opolies? What will be next?

New possibilities for how Europe could advance towards and thus reinforce its democratic valuesbeyond considering the citizen a simple resource-have already been claimed in the widely spread manifesto '#DemocratizingWork: Democratize, Decommodify, Remediate' (#DemocratizingWork, 2020) signed by relevant academics worldwide. This manifesto is entirely aligned with the direction of this chapter insofar as it considers the importance of empowering citizens in their environments by owning data, which potentially fosters their co-operativisation of their work through more democratic and network-driven forms of organisation (Edenfield, 2019).

Hence, this chapter aims to shed light on how new forms of co-operatives using digital technologies can provide a framework to rethink, renew, and offer alternatives for how policies on digital transformations and AI can help enhance pandemic citizens' well-being and thus improve the post-COVID-19 working conditions of vulnerable and/or already empowered citizens. This objective will be addressed through a brief presentation of a taxonomy for platform and data co-operatives, as evidenced by 155 ongoing cases.

As the concentration of big tech companies is accelerating, platform and data co-operatives are still challenging surveillance capitalism; they might equip citizens to succeed and build an alternative as co-operative platform entrepreneurs or activists in the fast-growing gig economy (Alosi, 2016; Hayes, 2019; Lutz, 2019). They might allow members of the co-operative to analyse and get involved with a generation of citizens experimenting with in-

New forms of co-operatives using digital technologies can provide a framework to rethink, renew, and offer alternatives for how policies on digital transformations and AI can help enhance pandemic citizens' well-being and thus improve the post-COVID-19 working conditions.

novative power-building strategies rooted in co-operative ownership of digital platforms and data storage. Could we imagine Uber owned by the drivers or Twitter being owned by its users? Ultimately, advocates of platform and data co-operatives suggest that a shift from a *sharing economy* to a genuinely participatory, democratically owned economy might be possible (Scholz, 2016)

The ongoing post-General Data Protection Regulation (GDPR)/COVID-19 Europe may require reshuffling the way data is affecting active citizens' work and life and the overall way the digital economy might function more democratically and more locally rooted in cities and regions

#### Seeing Platform and Data Co-operatives Through European Pandemic Citizenship 63

## "

"

(Calzada, 2019). Thus, this chapter will focus on a citizen-driven resilient post-COVID-19 response through 'platform co-operatives' and 'data co-operatives'. Both 'platform co-operatives'—which address alternative communitarian business/ social models—and 'data co-operatives'-which aim to customize protected data stores for their members while generating a non-profit social value from doing so-share the same underlying principles: citizen-centric collective ownership, decentralised self-governance, transparency, and offering an alternative to platform capitalism (Bastani, 2019; Beardman, 2012; Beckett, 2019: Blok et al., 2017: Como et al., 2016: Srnicek. 2017).

#### 4.3 Discussion: Co-operatives and Pandemic Citizenship

Overall, co-operatives could be considered a citizen movement which accounts for 130.000 enterprises in Europe in basically all economic sectors, with 127 million members, more than 4 million employees, and nearly €990 billion annual turnover (Cooperatives Europe, 2020). However, the understanding, practices, and perceptions of co-operatives vary significantly from state to state-particularly now in the post-COVID-19 era-in showing a substantial path dependency on contextual factors derived from the history and from current digital and socio-political transformations. As a generalisation of historical trends, two distinct citizenship regimes have framed and shaped perception of co-operatives. First, in the Western European co-operative tradition, there is sometimes a concern that many small and local platform and data co-operatives seem to be approaching the co-operative model mainly for ideological and value reasons, clearly underestimating the economic dimension of a sustainable business model in a global competitive context. This approach leads to a high risk of failure beyond the purely altruistic, volunteer, civilian, and grassroots-driven initiatives far removed from formal professional entrepreneurial institutions. The second regime appears in the Eastern European co-operative tradition. In essence, the communist legacy left a generalised distrust of the co-operative concept that is still linked to the memory of past communist collectives and has been clearly replaced by a general individualistic preference for private ownership of assets over sharing or direct exchange with other peer citizens. Not surprisingly, though, one could argue that this preference applies to Western Europe, particularly since the 1980s.

The notion of co-operatives (Castilla-Polo and Sánchez-Hernández. 2020) in the digital era—eminently a transnational and resilient phenomenon-currently can be associated

with the pandemic citizenship regime emerging across state borders in Europe (Calzada, 2020a). Further, this chapter argues that at present, such a citizenship regime might actually be the seed for creating post COVID-19 co-operative forms in the digital economy and society that aim to protect citizens' digital rights, such as platform and data co-operatives. Obviously, co-operatives existed before COVID-19, but the pandemic has accelerated the willingness of citizens to learn more about this particular form of organising the digital economy.

Hence, at this stage, any approach to citizenship in Europe needs to be analysed through the lenses of the aftermath of COVID-19. Citizenship encompasses not only identification and belonging but also power, control, and techno-politics. Long before COVID-19 swept the globe, insecurity and social vulnerabilities were already ubiguitous. Countless people have faced housing, health, and food insecurity. Meanwhile, online, people

have long fretted over information security, devising passwords to access passwords, fearful they might be hacked or exposed. People are insecure in their jobs, homes, and relationships and on social media. They are also insecure about themselves. Co-operatives might thus contribute to a more secure economy and society for everyone. It is a challenge Europe cannot afford to ignore (Taylor, 2020).

However, the far-reaching aspirations of co-operatives are based on the idea that digital revolutionaries should reshape everything but the central institution of modern life: the market. The early digital revolutionaries of the 1960s in Silicon Valley argued for a nirvana Internet free of government intervention where everyone would be equally happy: however, they opened the door to the data-opolies of today. Co-operatives are working in the market. If they were not, they would not survive: they make money. but the difference is that they redistribute the profit to members. In the global market today, while big data and AI do not naturally favour non-market activities, they do make it easier to imagine a post-neoliberal world where production is automated and technology underpins universal healthcare and education for all in the post-COVID-19 era—a world where abundance is shared by peers, not appropriated (Bastani, 2019; Dyer-Witheford, 2019; Riso 2020). But in less idealistic terms, it could be argued that big data and AI could lead to the entirely opposite result, maybe even more likely than the libertarian one. Today's debate on the right technological response to COVID-19 regarding contact tracing apps and the economic crisis revolves around the trade-offs between privacy and public health (Kitchin, 2020) and the need to promote innovation by start-ups, respectively. Why are there no other options? It is because we have let digital platforms and telecom operators treat our entire digital universe as their fiefdom (Khan, 2017)?

#### Seeing Platform and Data Co-operatives Through European Pandemic Citizenship 65

They run it with just one goal in mind: keep the micro-targeting going and the micro-payments flowing. As a result, little thought has gone into building digital technologies that produce macro-level anonymous insights about the collective behaviour of non-consumers. Digital platforms, as they are known hegemonically today, are the sites of individualised consumption, not of mutual assistance and solidarity (Sandoval, 2019; Siapera and Papadopoulou, 2016). Thus, could digital platform innovation in Europe be led by an asymmetric network of co-operative SMEs (De Marco et al., 2019: Helberger, Pierson and Poell, 2018)? This emerging European pandemic citizenship regime is currently shaping the potential for the formation of platform and data co-operatives (Calzada, 2020a).

Since March 2020, coronavirus has mocked immigration controls, biometrics, digital surveillance, and every kind of data analytics, and struck hardest—thus far—in the richest.

most powerful states of in the world. Consequently, the significance of European citizenship might be rapidly shifting through a sort of pandemic citizenship adjustment, with consequences for citizens depending on the state they call home and their living conditions. What might be called a shared pandemic citizenship-citizens in Europe sharing exactly the same fears—seems to be here to stay. This trend has different levels of techno-political implications as it intersects with another global trend-how algorithms are increasingly shaping everyday life.

Arguably, the current pandemic crisis and democracy are deeply related to data governance issues, exposing citizens' vulnerability in a potential surveillance state (Calzada, 2020b; Lucas, 2020). Should European governments protect citizens from being infected even if doing so might mean establishing a new digital non-privacy norm? Will this pandemic crisis become an algorithmic crisis, with serious side-effects for

governments in Europe? Could these rapidly changing times for European citizenship be seen as an opportunity to foster digital co-operatives in Europe in pursuit of a Tech New Deal to allow citizens and communities to own and govern their own data and platforms (Bauwens and Pazaitis, 2018; Calzada, 2013; Hardjono and Pentland, 2019a, 2019b; Pentland et al., 2019; Schneider, 2020; Scholtz. 2016: Scholz and Schneider. 2015, 2017)?

#### 4.4 Taxonomy: **Shedding Light on Platform** and Data Co-operatives

According to Bauwens (Bauwens and Vasilis, 2014: Bauwens, Kostakis and Pazaitis, 2019; Bauwens and Pazaitis, 2018) and Scholz (2016), data co-operatives can be seen as a subcategory of platform co-operatives. But generally speaking, data co-operatives arguably focus merely on data stores, while platform co-operatives revolve around the whole business model of workers, services, and products, which also includes data.

Platform Co-operatives	Data Co-operatives
A platform cooperative, or platform co-op, is a cooperatively owned, democratically governed business that establishes a computing platform, and uses a website, mobile app or a protocol to facilitate the sale of goods and services. Platform cooperatives are an alternative to venture capital-funded platforms insofar as they are owned and governed by those who depend on them most-workers, users, and other relevant stakeholders.	Cooperative structures could enable the creation open data and personal data <b>Stores</b> for mut benefit, they could rebalance what many perceive an asymmetric relationship between data subje (people with personal data) and data users (peo who use data to develop services and products). Members of a community voluntarily pool their d to create a commons pool for mutual benefits. This common pool of data acts as a common resource of collective/ discussed and agreed upon.

There is a diverse set of taxonomies (Scholz, 2016):

- ★ Generally speaking, **platform co**operatives focus essentially on business models and the social impact of their activity, while data co-operatives mutualise and store data without directly focusing on the economic interplay of data.
- **\*** Regarding the flow, **platform co-operatives** manage labour exchange and distribute content while aggregating the data of a group of members/citizens.

- Finally, platform co-operatives consist of four typologies:
- \* Consortia Worker Platforms:
- ☆ Co-operatively owned online labour brokerages and market places: In this most common co-operative platform, workers/ citizens own the company, receive dividends and have a voice in running the company.
- ☆ Union-backed labour platforms: Unionised workers/citizens can create their own companies as a result of the collaboration between unions and workers.

#### Seeing Platform and Data Co-operatives Through European Pandemic Citizenship

on of utual ve as iects. sople data 10005 work

★ Produser-led Platforms: Users and producers own the platform, through which producers can sell their work.

#### ★ Multistakeholder/Community **Platforms**:

☆ City-owned platforms: This model could involve collaboration between many cities, which would pool their resources to create a software platform for any kind of service: short-term rentals. utilities, and so on (e.g., Cities Coalition for Digital Rights - CCDR, 2020).

 $\Leftrightarrow$  Co-operatives from within: In this model, workers/citizens from a sharing economy platform like Uber use the technical infrastructure of the company to run their own enterprise. Worker co-operatives form inside the belly of the sharing economy (Mensakas).

 Data co-operatives can be considered a sub-typology of platform co-operatives—also known as a data consortia platform.

To further simplify analysis, the four typologies of platform co-operatives are defined as follows:

- ★ Worker: This typology refers to the flow of labour exchange and revolves around co-operativising work (stemming from mobility services).
- ★ Produser (as a merge of users and producers): This typology refers to the flow of content

distribution and revolves around co-operativising the outcome, resulting in an exchange between users and producers (stemming from culture, agriculture, food, software, websites, hosting, start-up support, videoconferencing, etc.).

★ Multistakeholder: This typology refers to the flow of content distribution and revolves around co-operativising community services (stemming from healthcare, delivery riders, media, rental, housing, land, etc.).

 Data (this fits into data co-operatives): This typology refers to the flow of data aggregation and revolves around co-operativising and mutualising data (particularly data related to finance, health, security, etc.). Table 4.3 illustrates a classification of each platform co-operative according to its typology (https://ioo. coop/directory). Several cases could be included in multiple typologies, but the identification process aimed to include each case in only one typology.

	Platform	n Coops					
			Data Coops				
Worker (29; 18%)	Produser (38; 24%)	Multistakeholder (49; 31%)	Data (39; 25%)				
Co-operativising Work	Co-operativising Exchange	Co-operativising Community Services	Co-operativising Data				
Mobility	Culture, agriculture, food, software, websites, hosting, start-up support, videoconferencing	Healthcare, delivery riders, media, rental, housing, land	Health, finance, security				
serve acception of the server acception of the server	sover Resensite is     work attacking com     work attacking     work attacking	sware admensionation score)     www.interfactor.com     www.interfactor.c	sever collection cent     were collection cent     were collection cont     were control control     were control				

Oriented to			Flow	Typologies								
Business	Platform		Labour exchange	<ol> <li>Consortia Worker Platform</li> <li>1.1. Co-operatively Owned Online Labor Brokerages and Market Places</li> <li>1.2. Union-Backed Labor Platforms</li> </ol>	1. Worker							
	Co-operatives		Content distribution	2. Produser-led Platform	2.Produser							
			astroater	3. Multistakeholder/Community Platform	3. Multistakeholder							
				3.1. City-Owned platforms								
				3.2. Co-operatives from Within								
Store		Data Co- operatives		4. Data Consortia Platform	4. Data							

Table 4.3. Case Identification by Typology Source: elaborated from https://ioo.coop/directory

Table 4.2. Taxonomy for Platform Co-operatives and Data Co-operatives

tiv	es	Т	hr	0	JČ	јh	E	ur	op	)e	ar	n I	Pandemic C						liti	ize	en	sł	nip	C		69		
	•	•	•	•	•	•	•	•	•	•	•	•			•	•	•	•					•					

#### 4.5 Final Remarks

This ongoing exploratory research intended to decipher the rationale behind platform and data co-operatives amid a new citizenship regime presented by this chapter as *European* pandemic citizenship. Furthermore, this ongoing exploratory research has provided the point of departure for leading us to new insights on platform and data co-operatives' advancements in the near future. This chapter concludes with three aspects that frame potential future research and a policy agenda for platform and data co-operatives.

First, expert analyses, case identifications, and preliminary fieldwork action research have demonstrated that the post-COVID-19 world is reigniting the need to reactivate European civil societies by further experimentation with digital socio-economic innovations, such as platform and data co-operatives—but marginally and at a small scale.

Second, consequently, procurement and public incentives are required to push ahead, enhance, and reinforce platform and data co-operatives beyond extremely marginal exper-

iments aligned with data donation and altruism (European Commission, 2020)

Third, ultimately, initiatives around platform and data co-operatives need to find their own strategic pathway amidst the digital and social economy policy agenda of the European Commission. The ongoing institutional arrangements around H2020-Smart Cities and Communities have already gathered 17 lighthouse projects (encompassing 46 lighthouses and 71 fellow cities), and the still-experimental Digital Innovation Hubs entirely follow the new European Data Strategy. In all likelihood, these initiatives can firmly aid and foster city-regional connections between social entrepreneurs and urban activists seeking to scale up platform and data co-operatives to better articulate the uneven European pandemic citizenship.



Alosi, A., 'Commoditized Workers: Case Study Research on Labor Law Issues Arising From a Set of on-Demand/Gig Economy Platforms', Comparative Labor Law & Policy Journal. Vol. 37, No 3, 2016, pp. 653-690. Barns, S., Platform Urbanism: Negotiating Platform Ecosystems in Connected Cities, Springer Singapore, Singapore, 2020. Bastani, A., Fully Automated Lux*ury Communism*, Verso, London, 2019.

Battilani, P., and Zamagni, V., 'The Managerial Transformation of Italian Co-Operative Enterprises 1946–2010', Business History, Vol. 54, No 6, 2012, pp. 964-985. Bauwens, M., and Vasilis K., 'From the Communism of Capital to Capital for the Commons: Towards an Open Cooperativism', *Triple C:* Communication. Capitalism and Critique, Vol. 12, No 1, 2014, 356-361. Bauwens, M., Kostakis, V., and Pazaitis, A., Peer to Peer: The Commons Manifesto, University of Westminster Press, London, 2019.



#### Seeing Platform and Data Co-operatives Through European Pandemic Citizenship 71

#### Bauwens, M., and Pazaitis, A.,

P2P Accounting for Planetary Survival, P2P Foundation, Guerrilla Foundation and Schoepflin Foundation, 2018.

Beardman, S., Altruism and the Experimental Data on Helping Behavior, Ethical Theory and Moral Practice, Vol. 15, No 4, 2012, 547-561. Beckett, A., The New Left Eco-

nomics: How a Network of Thinkers Is Transforming Capitalism. 2019. Available at: https://www.theguardian.com/news/2019/jun/25/the-newleft-economics-how-a-network-ofthinkers-is-transforming-capitalism (accessed 1 Dec 2020).

Belloc, F., Why Isn't Uber Worker-Managed? A Model of Digital Platform Cooperatives. CESifo Working Papers, 7708. 2019.

Bengu, R., What Can South Africa *Learn from Mondragon? The Answer* Lies in Community Ownership. Available at: https://www.dailymaverick. co.za/article/2018-10-26-what-cansouth-africa-learn-from-mondragon-the-answer-lies-in-communityownership/ (accessed 1 Dec 2020).

Bigo, D., Isin, E., & Ruppert, E., Data Politics, Routledge, London, 2019.

Blasimme, A., Vayena, E., and Hafen, E., 'Democratizing Health Research through Data Cooperatives', Philosophy & Technology, Vol. 31, 2018, pp. 473-479. Blok, A., Courmont, A., Hoyng, R., Marquet, C., Minor, K., Nold, C., and Young, M. 'Data Platforms and Cities'. Tecnoscienza: Italian Journal of Science & Technology Studies, Vol. 8, No 2, 2017, pp. 175-219. **Borkin, S.,** *Platform Co-Operatives* - Solving the Capital Conumdrum. NESTA, London, 2019.

### Borzaga, C., and Galera, G.,

'The Concept and Practice of Social Entreprise. Lesson from the Italian Experience', International Review of Social Research, Vol. 2, No 2, 2012, pp. 85-102.

Calzada, I. 'Knowledge Building and Organizational Behavior: The Mondragon Case from a Social Innovation Perspective'. In: Moulaert, F., MacCallum, D., Mehmood, A. and Hamdouch, A. (Eds.) International

Handbook on Social Innovation: Collective Action, Social Learning and Transdisciplinary Research. Edward Elgar, Cheltenhman, UK and Northampton, MA, USA, 2013, pp. 219–229. DOI: 10.13140/ RG.2.2.30748.69766. 2013. **Calzada**, I., 'Benchmarking Future City-Regions beyond Nation-States', Regional Studies, Regional Science, Vol. 2, No 1, 2015, pp 351–362. DOI: 10.1080/21681376.2015.104 6908, 2015.

Calzada, I., 'Technological Sovereignty: Protecting Citizens' Digital Rights in the AI-Driven and Post-GD-PR Algorithmic and City-Regional European Realm', *Regions eZine*, Vol. 4, 2019, DOI:10.1080/1367388 2.2018.00001038.

Calzada, I., 'Emerging Citizenship Regimes and Rescaling (European) Nation-States: Algorithmic, Liquid, Metropolitan and Stateless Citizenship Ideal Types'. In: Moisio, S., Koch, N., Jonas, AEG, Lizotte, C., and Luukkonen, J., (Eds.) Handbook on the Changing Geographies of the State: New Spaces of

Geopolitics. Edward Elgar, Cheltenhman, UK and Northampton, MA. USA. 2020a. DOI: 10.13140/ RG.2.2.17301.6832/1. **Calzada, I.,** *Will Covid-19 Be the* End of the Global Citizen? Apolitical. Available at: https://apolitical.co/ en/solution article/will-covid-19be-the-end-of-the-global-citizen. 2020b.

**Calzada**, I. 'Replicating Smart Cities: The City-to-City Learning Programme in the Replicate EC-H2020-SCC Project', Smart Cities, Vol. 3, No 3, 2020c, pp. 978-1003. DOI: 10.3390/smartcities3030049. Calzada, I., and Almirall, E.,

'Data Ecosystems for Protecting European Citizens' Digital Rights', Transforming Government: People, Process and Policy, Vol. 14, No 2, 2020, pp. 133-147, DOI: 10.1108/ TG-03-2020-0047. 2020 Cherry, M., Legal and Governance Structures Built to Share: The Rise of Platform Co-Operatives. Legat Studies Research Paper Series, Saint Louis University School of Law. 2016.

**Cities Coalition for Digital** Rights - CCDR, Available at: https://citiesfordigitalrights. org/city-examples-digital-rights-times-covid-19 (accessed 1 December 2020). Clamp. C. A., and Innocentus A., 'Social Entrepreneurship in the Mondragon Co-Operative Corporation and the Challenges of Successful Replication', The Journal of Entrepreneurship, Vol. 19, No 2, 2010, pp. 149–177. DOI: 10.1177/097135571001900204. Como, E., Mathis, A., Tognetti, M., and Rapisardi, A. Cooperative Platforms in a European Landscape: An Exploratory Study, ISIRC Conference. 2016. **Cooperatives Europe** Available at: https://coopseurope.coop/resources/ news/covid-19-coop-response

(accessed 1 December 2020). De Marco, C. E., Di Minin, A., Marullo, C., and Nepelski, D., Digital Platform Innovation in European SMEs: An Analysis of Sme Instrument Business Proposals and Case Studies, Publications Office of

Ellerman, D.P., 'Entrepreneurship in the Mondragon Cooperatives', Review of Social Economy, Vol. 42, No 3, 1984, pp. 272-294. DOI: 10.1080/0034676840000025. Eubanks, V., Automating Inequalitv: How Hiah-Tech Tools Profile. Police, and Punish the Poor. St. Martin's Press, NYC, 2017. European Commission, Data *Governance Act.* Available at: https:// ec.europa.eu/digital-single-market/ en/news/proposal-regulation-european-data-governance-data-governance-act (accessed 1 December 2020). Fairwork Foundation. How Is the Platform Economy Responding to COVID-19? Open Democracy, Available at: https://www.opendemocracy.net/en/oureconomy/how-platform-economy-responding-covid-19/ (accessed 1 December 2020). Gonzales, V. 'Italian Social Cooperatives and the Development of Civic Capacity: a Case of Cooperative Renewal?,' Affinities: A Journal of Radical Tehory, Culture, and Action, Vol. 4, No 1, 2010, pp. 225-251.

the European Union, Luxembourg, 2019. Delacroix, S., & Lawrence, N.D., 'Bottom-up Data Trusts: Disturbing the 'One Size Fits All' Approach to Data Governance. International Data Privacy Law. 2019. DOI: 10.1093/idpl/ipz014. **DemocratizingWork:** Democratize, Decommodify, Remediate. Available at: www.democratizingwork.org (accessed 1 December 2020). **Digital Future Society,** The Future of Work in the Digital Era: The Rise of Labour Platforms. DFS, Barcelona, 2019. Dyer-Witheford, N., 'Left Populism and Platform Capitalism', Triple C: Journal for a Global Sustainable Information Society, Vol. 18, No 1, 2020, pp. 116-131, 2020. Edenfield, A.C., 'Research in Cooperatives: Developing a Politically Conscious Research Methodology', Technical Communication Quarterly, Vol. 28, No 4, 2019, pp. 376–390. DOI: 10.1080/10572252.2019.1621388.

### Seeing Platform and Data Co-operatives Through European Pandemic Citizenship 73

Gupta, C. The Co-Operative Model as a 'Living Experiment in Democracy', Journal of Co-operative Organization and Management, Vol 2, No 2, 2014, pp. 98-107. DOI: 10.1016/j. jcom.2014.09.002.

Hafen, E. 'Personal Data Cooperatives – a New Data Governance Framework for Data Donations and Precision Health'. In: Krutzinna, J., and Floridi, L. (Eds.) The Ethics of Medical Data Donation. Springer International Publishing, Cham, 2019, pp. 141-149.

Hardjono, T., and Pentland, A., 'Data Cooperatives: Towards a Foundation for Decentralized Personal Data Management'. arXiv e-prints. 2019a

Hardjono, T., and Pentland, A., Empowering Artists, Songwriters & Musicians in a Data Cooperative through Blockchains and Smart Contracts. arXiv:1911.10433v1. 2019b.

Hayes, R. 'Worker-Owned Apps Are Trying to Fix the Gig Economy's Exploitation'. *Motherboard*, *Tech by* Vice. 2019.

Heales, C., Hodgson, M., and Rich, H., Humanity at Work: Mondragon, a Social Innovation Ecosystem Case Study, The Young Foundation. London. 2017.

Helberger, N., Pierson, J., and **Poell, T.,** 'Governing Online Platforms: From Contested to Cooperative Responsibility', The Information Society, Vol. 34, No 1, 2018, pp. 1–14.

Hintz, A., Dencik, L., and Wahl-Jorgensen, K., 'Digital citizenship and surveillance society', International journal of Communications, Vol. 11, 2017, pp. 731-739. Kilhoffer, Z., Pieter de Groen, W., Lenaerts, K., Smits, I., Hauben, H., Waeyaert, W., Giacumacatos, E., Lhernould, J-P., and **Robin-Olivier, S.** *Study to Gather* Evidence on the Working Conditions

of Platform Workers, European Commission, Brussels, 2019. Kitchin, R. 'Civil Liberties or Public Health, or Civil Liberties and Public Health? Using Surveillance Technologies to Tackle the Spread of Covid-19', Space

and Polity, 2020, pp. 1–20. DOI: 10.1080/13562576.2020.1770587. **Lane**, **M**. Regulating platform work in the digital age, Going Digital Toolkit Policy Note, No. 1. Available at: https://goingdigital.oecd. org/toolkitnotes/regulating-platform-work-in-the-digital-age.pdf (accessed 1 December 2020). Lucas, E., Pandemic Democracy, Available at: https://www.cepa.org/ pandemic-democracy (accessed 1 December 2020). Lutz, C., Digital inequalities in the age of artificial intelligence and big data, Human Behavior and Emerging Technologies, Vol. 1, No. 2, 2019, pp. 141–148. DOI: 10.1002/ hbe2.140.

McCann, D., and Yazici, E. Disrupting Together: The Challenges (and Opportunities) for Platform Co-Operatives, NEF, London, 2018. **McKinsey,** *The future of work.* Availablet at: https://www.mckinsey. com/featured-insights/future-ofwork/the-future-of-work-in-europe?cid=soc-web# (accessed 1 December 2020).

Morozov, E., The Tech 'Solutions' for Coronavirus Take the Surveillance State to the Next Level'. Available at: https://www.theguardian.com/commentisfree/2020/apr/15/tech-coronavirus-surveilance-state-digital-disrupt (accessed 1 December 2020). Morozov, E., Digital Socialism? New Left Review, 116/117, March & June, 2019.

Mos, E., Digital platforms and the (re)organization of solidarity. Available at: https://platformlabor.net/ blog/digital-platforms-and-the-reorganization-of-solidarity (accessed 1 December 2020).

Moulaert, F., and MacCallum, D. Advanced introduction to social innovation, Edward Elgar, Cheltenham, 2019.

Parker, M., Life after COVID-19: The Other Side of Crisis, Bristol University Press, Bristol, 2020. Pentland, A., Hardjono, T., Penn, J., Colclough, C., Ducharmee, B., and Mandel, L.,

Data Cooperatives: Digital Empowerment of Citizens and Workers, MIT Connnection Science, Boston, 2019.

**Riso, S.,** *Digital Age: Mapping* Countours of the Platform Econ Eurofound, Dublin, 2020. Sandoval, M., 'Entrepreneuria Activism? Platform Cooperativis between Subversion and Co-Op tion', Critical Socioloav, 2019, D 10.1177/0896920519870577. Schneider, N., Tech New Deal Policies for Community-Owned 2020.

Schneider, N., An Internet of Ownership: Democratic Design for the Online Economy. The Sociological Review Vol. 66, No 2, 2018, pp. 320-340. DOI: 10.1177/0038026118758533. Scholz, T., Platform Cooperativ Challenging the Corporate Shar Economy, Rosa Luxemburg Stift New York, 2016.


Scholz, T. and Schneider, N., Ours to Hack and to Own, OR Bo NY. 2017.

Siapera, E., & Papadopoulou,

L., 'Entrepreneurialism or Coop erativism?', Journalism Practice, Vol. 10, No 2, 2016, 178–195. DOI: 10.1080/17512786.2015.1125760.

### Seeing Platform and Data Co-operatives Through European Pandemic Citizenship 75

the	Stucke, M.E. 'Should We Be
поту,	Concerned about Data-opolies?' 2
	Georgetown Law Technology Review
ıl	Vol. 275, University of Tenesse Le-
sm	gal Studies Research Paper No. 349
pta-	2018. Available at: https://papers.
001:	ssrn.com/sol3/papers.cfm?abstract_
	id=3144045 (accessed 1 December
l:	2020).
1.	Taylor, A. The People's Platform:
	Taking Back Power and Culture in
	the Digital Age, Metropolitan Books,
	NYC, 2020.
	Zuboff, S. The Age of Surveillance
	Capitalism: The Fight for a Human
	Future at the New Frontier of Power,
	Profile books, London, 2019.
vism:	
ring	
tung,	
,	
ooks,	
) —	
2	



## Marisa Ponti and Massimo Craglia

# 5 Citizen-generated data for policy: A review of EU projects

### 5.1 Introduction

....

This chapter

provides an overview

of European projects

involving citizen-

generated data

(CGD).

11

The rapid embedding of digital technologies into everyday practices and spaces has made it possible for citizens to generate and share data about local community-relevant problems, ranging from air quality measurement to reporting street problems. The growth of data generated by citizens can give the public sector new opportunities for addressing critical social and economic issues and inform policies. For example, mobile-equipped citizens can complement digital sensors for real-time reporting and situational awareness, providing public authorities with opportunities for data-driven decision making, improved performance management, and heightened accountability (Linders, 2012). Thus, digital technologies constitute the socio-technical means citizens can use to participate on issues that affect their lives, for example by producing data and statistics and creating a new political subjectivity (Ruppert, 2018). This chapter provides an overview of European projects involving citizen-generated data (CGD). Coherently with the objectives of Digitranscope set forth in Chapter 1, we aim to understand how CGD makes it possible to experiment with new forms of public participation, rethink relationships between citizens and local governments and explore new emerging roles for citizens and local governments.



# Citizen-generated data for policy: A review of EU projects

# 66

# **CGD** projects

often result from and depend on

CGD has been defined as "data that partnerships between people or their organisations produce citizens and several to directly monitor, demand or drive organisations. change on issues that affect them. It is actively given by citizens, proincluding civil society viding direct representations of their organisations. perspectives, and an alternative to community-based datasets collected by governments or international institutions" (Dataorganisations. Shift, 2015, p. 1). This concept can public sector, and be distinguished from citizen science, businesses. whose most conceptualizations fo-11 cus on participation of citizens in any

> within democratic processes at the local level of government (DataShift, 2015). CGD can help gain new perspectives, involving communities in surfacing and responding to issues that affect them.

CGD efforts are typically organised as projects. Motivations for setting up a CGD project can be very different. For example, citizens can be

stirred by a lack of accurate data from the public sector or a lack of trust between public sector authorities and citizens. In other cases, citizens collect data to raise awareness of a topic that does not receive enough attention from institutions or to complement data granularity to institutional sources. By providing a means for citizens who want to make their voices heard, CGD projects can make valuable contributions to understanding and addressing social and economic problems. As reported by Lämmerhirt. Jameson and Prasetyo (2016), CGD projects often result from and depend on partnerships between citizens and several organisations, including civil society organisations, community-based organisations, public sector, and businesses. These partners play a decisive role to provide resources. support, and knowledge to citizens. In return, they can tap into the data generated by citizens. Thus, citizens and their partners can gain mutual benefits from the application of CGD approaches.

# Governance of Data and Data for Governance

Involving citizens in producing data can help to experiment with new forms of participation in data production and its governance that, in turn, may lead to new types of relationships between citizens and public institutions (Ruppert, Isin & Bigo, 2017). This involvement may lay the ground for expanding the public sphere and may create an opening for thinking about what Castells (2008) called the "Network State" that is "characterised by [...] greater diversity in the relationship between governments and citizens" (p. 88). This argument resonates with the more recently argued-for need for governance systems involving multi-stakeholder collaboration (British Academy and Royal Society, 2017, p. 55). This collaboration implies that not only the public sector, but also businesses, academia, and citizens can provide data publicly (Meijer & Potjer, 2018) to address common concerns and meet public good.

Digital technologies generate opportunities for producing, managing and using data that citizens may want to take, resulting in different forms of data governance. Technologies are inextricable components of data governance, as also explicitly indicated in the definition of this concept provided by the British Academy and Royal Society (2017). In their report, they refer to data governance as the processes of governing data management, data use, and the technoloaies involved in these processes "to inform the extent of confidence" in these processes (p. 1).

Dealing with data is not just about producing data. Much discourse on data governance focuses on the capacity of data for knowing and representing the world. While data certainly is a representational resource, it can also shape the way we see and think about the world (Gray & Marres, 2018). Two assumptions underpin this performative view of data. Fist, data is not neutral. The creation, extraction, and analysis

78

Citizen-Generated Data Projects

stage of a scientific project (Eitzel et

al., 2017). The definition of CGD de-

notes two main characteristics. One

is the voluntary participation of the

public in collecting data on commu-

nity-relevant problems. CGD can be

considered a form of user-generated

data collected explicitly for tackling

those problems, such as improving

local infrastructures and tracking

environmental issues. The other one

is the creation of alternative data-

sets that can complement official

data, offering the opportunity for

citizens to make their voices heard

# 66

# Data

is a social and political practice engaging participants who are not only "objects of data". about which data is produced, but also "subjects of data". as they drive the how and why data is produced. 11

of data, involved in the governance of data, are deployed taking into account specific objectives, needs and capacities. Therefore, data "construct" the world following different visions and interests (Grey, Gerlitz, & Bounegru, 2018). Second, data is a social and political practice engaging participants who are not only "objects of data", about which data is produced, but also "subjects of data", as they drive the how and why data is produced (Ruppert, Isin & Bigo, 2017). CGD can expand what gets measured,

how, and for what purpose. Data generation can create opportunities for citizens to play a more active role in examining a situation and taking action, such as, for example, in local development and collaborative strategies for monitoring, auditing, planning and decision-making (Lämmerhirt, Gray, Venturini, & Meunier, 2019). Lämmerhirt and colleagues (2019) noted that CGD projects at a local level could help facilitate engagement of citizens. For example, concerning the achievement of the Sustainable Development Goals, localisation has been acknowledged to connect the broad global dimensions of SDGs with their contextual relevance. This connection would help engage residents because it could provide relevance to the intended actions, add value, and create local ownership.

> Box 1. Selection of Citizen-Generated Data projects in a nutshell

In the following sections, we first present a brief overview of the main features of 18 European projects CGD in five areas: environment, public health, energy, transport, and infrastructure. Then, we summarise findings from five interviews around five of those projects, related to data governance, setup and development of projects, project impact, project sustainability, and CGD use by the public sector.

- To select relevant cases of CGD projects, we used the following inclusion criteria (Ponti and Craglia, 2020):
- The project had to be about data actively generated by citizens around issues concerning them.
- The project had to involve citizens generating data in partnerships with the public sector and community-based organisations at the local level. The collection of data had to serve the public good primarily (e.g., collect data on air and water quality), and inform policy and create public services. The project had to be at a local scale (neighbourhood, municipality, and
- city-scale) in the European Member States.
- The technologies used by citizens to collect data had to be digital devices (e.g., cellular telephones, calculators, sensors).
- Besides collecting information about such projects through desk research, we also conducted interviews with five people responsible for the development of five of the above projects.

5.2 The key-features of European CGD projects

Purpose of data collection The sampled projects are distributed across countries as follows: Germany (two cases), Netherlands (four cases), Belgium (one case), Switzerland (one case), Italy (one case), Spain (four cases), and UK (five cases). Half of the projects were ongoing, while eight where a pilot and one complet-

Examine the effects of clima Identify where building new Improve local infrastructure Improve transportation Make a neighbourhood a hea Map accessibility of public pl Map cycling conditions Map favourite local places to Map quiet areas Measure air quality Measure noise pollution Measure odour pollution Report street problems Share info about policy propo Use renewable energies

Table 5.1. Purpose of data collection in the selected projects

ed. They tended to be of limited scale in time and place, although several of them had the potential for replication and expansion. A slight majority of the 18 sampled projects aimed at collecting data for environmental monitoring and environmental decision making, as shown in Table 5.1

Use of CGD by the public sector

# Categories of projects and types of data


82

Figure 5.1 shows the relative frequency of the primary categories of the selected projects. Projects aimed at measuring air quality or noise pollution were categorised as 'passive sensing' because they depend on participants using a resource that they are provided with, or they own (e.g., a home sensor), for automatic sensing. Thirteen projects were cat-

egorised as 'crowdsourcing' because we stressed their reliance on a large number of contributors. Citizens collected different types of data, as shown in Figure 5.1, using a variety of methods and devices, including sensors, online platforms, mobile phones, and maps. Data generation involved automatic sensing, plotting urban places using mobile apps, taking pictures with mobile phones, writing observations using mobile

apps, and locating street problems on maps, among the others. In relation to forms of engagement, citizens were enrolled as sensors, monitors, reporters, observers, platform users and co-creators of sensors. Reporting information sometimes occurred in a very structured way to ensure quality and consistency.

Figure 5.1. Types of collected data



# Regarding the use of CGD by the public sector, we could find this information for ten of the sampled projects. Public sector organisations

Table 5.2. Reported uses of CGD by public organisations

Project	Use of CGD	Public Or
Hush City	Partial update of the Berlin Plan of Quiet Areas 2018-2023 for the Ber- lin Action Plan of Noise Reduction	Berlin Cit the Envir
Curious Noses	Reporting, planning and model improvement	Flemish E
Samen Meten	Official air quality monitoring	Dutch Ins ment (RI)
Decoro Urbano	Planning maintenance and repair of street problems and resource allocation	Italian lo
FixMyStreet	Report management	UK local
Catch!	Identify existing problems and develop solutions	Coventry Oxfordsh Newcastl
D-Noses	Potential integration in official noise pollution measurements	Saõ João nicipality Managen
Botellon no me deja dormir	Implementation of solutions co-de- signed with residents	Barcelon
Cycle Hackney	Prioritise investments into cycling or designing road infrastructures	Hackney
Southwark New Homes	Prioritise investments into housing	Southwa

service planning and facilities improvement, or reporting and planning environmental actions. Table 5.2 shows how CGD in the sampled projects was used by public sector were interested in CGD for public organisations.

83

### oanisation

ity Council - Berlin Senate Department for ronment, Transport and Climate Protection

Environmental Agency

stitute for Public Health and the Environ-VM)

cal councils

councils

y City Council, Ipswich Borough Council, hire County Council, Leeds City Council, tle City Council

o da Madeira Municipality and the Muy of Sofia, and the Intermunicipal Waste ment of Greater Porto

a City Council

Council

ark Council

# **5.3 Findings from interviews**

### Data governance:

CGD was accessible and findable in all the five projects. Data was open and reusable in three out of the five projects. Different reasons for not making data available publicly included the need to allow citizens to govern their data, or the need to restrict the use of data to avoid purposes not connected to the public interest. In all the projects, CGD was not interoperable, although it could be but not without overcoming some challenges. The lack of definition of data standards and metadata in Citizen Science was considered a problem. Problematic was also the tension between the interest of the data platform used in a project to keep the data and make it compatible with specific standards, and the citizens' right to keep the data.

Setup and development of projects: Projects were set up for different reasons but shared two aspects: CGD was collected to address public issues - for example, air and noise

# pollution, or urban infrastructural problems - and expected to be used for a public purpose, such as raising awareness, helping local authorities make better decisions, or influence local governments to respond to

community-relevant problems. The choice of a participatory approach also differed, ranging from leveraging a vast community of citizens using sensors, to using a qualitative approach involving citizens' perceptions of urban problems, to the need for human "noses" to capture a specific phenomenon like odours. To involve stakeholders, including the public sector and community-based organisations, different modalities were used. These modalities are reflected in the roles played by public organisations. These organisations had different roles, ranging from being clients paying a fee for the service, to co-creating and implementing solutions to reduce noise pollution, to providing institutional support and offering mentorship to the project. One project also applied a guadruple helix model (the public,

66

**CGD** was collected to address public issues and expected to be used for a public purpose, such as raising awareness. helping local authorities make better decisions. or influence local qovernments to respond to community-relevant problems. 11

the industry, scientific community and the policy influencers) at local, national and global levels.

### Project impact:

The projects were reported to have effects on citizens, collaborating stakeholders, and political agendas. Citizens benefited from participat-

# "

The projects were reported to have effects on citizens. collaborating stakeholders, and political agendas. 11

ing in the projects in different ways. For example, they felt empowered from being able to participate and generate data that can be used directly by a city council. In another case, the careful reports submitted by citizens on public street issues suggested that they believed in the usefulness of contributing their data to their representatives in city councils to improve local problems. Regarding political agendas, CGD can have an impact as it brings a critical problem – e.g., air quality – to the attention of politicians more strongly than official reports produced by institutions. Thus, CGD can point politicians to matters that their constituencies are interested in. Benefits for the collaborating stakeholders were also reported. For example, the city council of a big city partially adopted

# the framework used in a proje

update their plan on quiet area another case, city councils with financial resources to hire dec ed staff that can collect and pr citizen reports can use valuable accurate reports generated by zens and made available throug external platform. Councils can use the same platform to explor tailed statistics, for example, to how many reports they have rece and how many they have proce These figures can also be use support political agendas bec city councils can show how r reported problems have been over time.

## Project sustainability:

Informants described both financial and non-financial support mechanisms to ensure the project's viability, continuity, and scalability. Financial support mechanisms included micro-grants or tax exemptions to pay for server maintenance and software development, and European contributions for the creation of data plat-

# 66

ect to
as. In
thout
dicat-
ocess
e and
y citi-
gh an
n also
re de-
o see
eived
essed.
ed to
ause
many
fixed

**Financial** support mechanisms included micro-grants or tax exemptions to pay for server maintenance and software development. and European contributions for the creation of data platforms to store. manage and make available collected data even after the end of projects. 11

forms to store, manage and make available collected data even after the end of projects. Other financial mechanisms used in the projects included the creation of a start-up to replicate project results and use the same methodology to tackle environmental challenges, and the charge of a service fee to be collected from city councils which signed a contract with

the data platform owners. The fee was necessary to cover the increasing costs of software upgrading and reporting moderation service. Non-financial support mechanisms included ways in which the EU could play a role. For example, an informant wished the EU would help CGD projects gain more credibility and fairly acknowledge and reward citizen contribution to data generation.

86

Public sector organisations use CGD for solving local problems, or for reporting and planning environmental actions. Building trust and credibility among public authorities regarding the accuracy of CGD remains a primary challenge. Public sector organisations may not trust how citizens generate data – for example, how they use sensors to measure air quality – and question the quality of the collected data. Quality remains a critical aspect of CGD. An important distinction needs to be made between high-quality data for scientific purposes and the fit-for-purpose use of data. Quality of data for scientific

purposes means that data collected are analysed, elaborated, and validated according to rigorous scientific standards set for the given purpose of a study. Data guality for non-scientific purposes needs to refer to trustworthiness in terms of sources and used devices, as in the examples presented here. Solutions to provide data of sufficient quality included validation mechanisms along with the development of a new methodology for data collection, strict data collection procedures to ensure the consistency of data, and sensor calibration methods. Procedures like data collection protocols play already a key role to ensure data quality in citizen science.

## 5.4 Discussion

New forms of public participation and emerging roles for citizens and local governments

Digital technologies, such as interconnected sensors and mobile applications, constitute an important driver of participation, by allowing citizens to generate data on community-relevant problems. Thus, CGD projects become techniques allowing citizens to exert their rights by producing data to evidence local problems and generate better living environments (Gabrys, 2019). By collecting data that local governments can use to derive relevant insights and informing action, citizens can be more actively involved in improving and maintaining the guality of their living environment. Generating data can offer the opportunity for citizens to raise and amplify their voices within democratic processes at the local level of government (DataShift, 2015).

Environmental sensors and information and communication technologies

potential to change the way citizens look at their living environments and facilitate data creation as a focal practice, a purposeful and meaningful social activity (Haklay, 2015). Most of the sampled projects suggest the existence of focal practices, as they engage citizens with their local environments in various ways, from recording sounds and odours to taking photos of street problems and plotting places where new houses should be built. This process of recording and mapping can become a focal practice (Haklay, 2015).

seem to act as "focal devices" (Hak-

lay, 2015). This means they hold the

CGD projects as focal practices hold the potential to bring back agency and control to citizens who become "subjects of data" and not only "objects of data", about which data is produced (Ruppert, Isin, & Bigo, 2017). Following Haklay (2015), we see the act of mapping and recording in itself as "an act of asserting presence, rights to be heard or expression of personal beliefs in the way that

# 66

However, this new agency of citizens cannot just be assumed because of the use of technologies. **Opportunities must** be actively created through closer collaborations between local authorities and citizens. 11

the world should evolve and operate" (p. 4). However, this new agency of citizens cannot just be assumed because of the use of technologies, as grassroots CGD projects can just be populated with citizens primarily contributing data. Opportunities must be actively created through closer collaborations between local authorities and citizens where citizens can also

contribute to driving "the how and why data is produced" (Ruppert, Isin & Bigo, 2017). However, this closer collaboration should not be expected or mandatory. It should not be intended as an attempt to downplay the role of government agencies, but as a way to redesign governance to integrate citizen's efforts in broader institutional settings (Lam, 1996), with citizens bringing something essential to the table that would be lacking otherwise.

# Rethinking relationships between citizens and local governments

Promoting the agency of citizens through data collection can open up the possibility to "achieve" citizenship, rather than receiving it (Hintz, Dencik & Wahl-Jorgensen, 2019), through a reconfiguration of the relationships between citizen and local authorities. For example, citizen involvement in reporting street problems makes a difference for local city councils in terms of cost, staff time savings, and efficient reporting. Citizen reports help initiate interventions

on street problems and hold local governments accountable for their promises. While data and technologies in the sampled projects place responsibilities on bureaucracies and politicians who have a role to play in fixing urban problems, they also displace responsibilities onto citizens - in particular, to take more responsibility for their urban environment, rather than merely "blaming others." In these projects, collecting data becomes a way of taking up responsibility as individual citizens and can go a long way in solving urban problems and achieve active citizenship.

88

The act of mapping and recording becomes both an act of asserting citizens' presence or their rights to be heard, and an act of sharing responsibility for the governance of the public good – term used here as shorthand signal for the shared benefit at a societal level (Morrell, 2009). In this respect, data collection practices within participatory approaches hold the potential to open up more systematic interactions between local authorities and citizens, as well as between local authorities, citizens and businesses. In this "two-way traffic" model of governance (Kooiman, 2003), the boundaries between local governments and citizens become more porous. Local governments become more open to gather data and information external to their organisations from multiple actors, including citizens. No single actor, either public or private, has all the information and knowledge necessary to address and solve complex problems in a fast-changing and diverse society. The interaction between local governments and other stakeholders, including citizens, are often based on the recognition of interdependencies (Kooiman, 2003).

CGD projects may enrich already produced data, published by governments as open data or otherwise (Lämmerhirt et al., 2019). One of the most potent actions from public authorities to boost the integration of CGD with official datasets would simply be to open CGD data (and in a

second step, to do that using shared standards or APIs) so that third-party applications can be created. Having applications based on a mix between CGD and authoritative data (instead of only CGD) would increase their reliability and impact.

# Generating richer and trusted data to address current challenges

Most of the sampled projects involve citizens using low-cost sensors and accessible digital technologies to conduct indicative monitoring and generate data over a wider spatial area or more extended periods. However, this data may not be at the same level of precision or accuracy as data produced for regulatory compliance (Gabrys, Pritchard & Barratt, 2016). The methods used by citizens are different from those used by official organisations, and citizens usually have no legal mandates to standardise reporting within or across countries (Lämmerhirt et al., 2019), CGD may not comply "with established conventions to obtain the quality, interoperability and verifiability of data and sometimes abide by 'good enough' standards for operational use, different from those of established official professional statistics" (Lämmerhirt et al., 2019, p. 8).

Data quality is a critical issue in a policy context where alignment

with monitoring requirements and regulatory standards is paramount (Brenton, von Gavel, Vogel & Lecog, 2018). Some policymakers have advocated the notion of fitness for purpose approach – at times used interchangeably with fitness for use where key aspects like data quality, scale, cost, interoperability and data format must be taken into account when evaluating the value of CGD for a particular policy question (Holdren, 2015). While the analysis of the interview data show that projects developed and applied validation processes to ensure data reliability and trustworthiness, it also indicates that others aspects such as data interoperability and data format are not yet fully implemented. Two measures to help address this problem could be the development of citizen science data and metadata standards and the use of technologies aligned with regulatory requirements (Bonn et al., 2018). For example, while some environmental monitoring sensors may align with regulatory standards, others may not (Volten et al., 2018). In

this respect, according to some key informants, the EU could have a role to play by enforcing that technologies used by citizens to collect data are assessed by certified bodies and deemed to meet EU specifications. Last. CGD projects would benefit from adhering to open practices and fully documenting such practices (e.g., objectives, data collection protocol and analysis techniques), to ensure the trust of participating citizens and other stakeholders. This aspect also brings to another critical point, which is the openness of software (and hardware) used to generate data. Using open-source software in CGD would allow full control (e.g., reproducibility) of the procedures and workflows, which is crucial to ensure the reliability and reproducibility of results/measures.

### 5.5 Conclusion

90

The examined projects have been driven by community-relevant problems that affect citizens' quality of life, and the need to provide evidence for local authorities to take action. These projects indicate that CGD can have an impact by enabling different relationships with the public sector. They can provide the opportunity to find novel ways of interaction and open up channels of communication between policymakers and citizens. This chapter shows that types of CGD data, types of uses of data and types of technologies used in data collection are interrelated The interweave of data data collection practices and forms of use indicate how citizens can generate data in various social contexts reflecting their lived experiences.

The chapter points to three main aspects of CGD reconfiguring the relationship between citizens and the public sector.

★ First, the potential of CGD to act as a focal practice. Digital technologies can change the way citizens look at their living environments and facilitate data creation as a focal practice, a purposeful and meaningful social activity. In turn, CGD projects as focal practices hold the potential to bring back agency and control to citizens, moving them closer to the role of agents of change in the places where they live. This potential does not develop automatically, though: opportunities must be actively created for forms of closer collaboration between local authorities and citizens where citizens can also contribute to driving "the how and why data is produced." This process can be challenging because it implies ways of shifting agency, accountability and responsibility towards citizens.

Second, the potential of CGD to enable citizens to "achieve" citizenship, rather than receiving it.Citizen reports help initiate interventions on problems affecting the places where citizens live and

hold local governments accountable for their promises. Collecting data becomes a way of taking up responsibility as individual citizens and can go a long way in solving urban problems and achieve active citizenship. However, "achieving" citizenship is challenging because it requires a "culture shift" such that citizens and communities become active participants.

★ Third, the issue of data quality and usability in policy contexts. Most CGD is collected using lowcost sensors and accessible digital technologies. This data may not be at the same level of precision or accuracy as the data produced for regulatory compliance. However. it could raise different concerns and possibilities useful to describe "data stories" together with citizens and integrate the representation of reality provided by official data.

CGD has great potential to be used as a resource for the public good. However, this will happen if the public sector, citizens, and other stakeholders will work together to match policy needs, data sources, technological solutions, and standards.

The sample size of 18 projects examined for this chapter is only a portion of currently active CGD projects, and new projects surface regularly. Our goal was selecting representative entities rather than achieving exhaustiveness or statistical analysis while making a smaller sample size appropriate for this review. The number of CGD projects in Europe is growing. This trend is expected to continue, along with more influence on decision-making at the local government level. CGD has great potential to be used as a resource for the public good and for informing emerging data governance models described in Chapter 3. However. this will happen if the public sector, citizens, and other stakeholders will work together to match policy needs,

# •

## 11

data sources, technological solutions, and standards. National/regional legal and policy frameworks could be useful to guide the public sector to use unofficial data together with official data and private repositories. This could lead to a digital ecosystem which can provide evidence that can be understood and used by decision-makers, businesses, and citizens alike (cf. United Nations for the Environment, 2018)

### References

92

Bonn, A., Hecker, S., Bowser, A., Makuch, Z., Vogel, J. & Haklay, M., Citizen science to foster innovation in open science, society and policy, edited by S. Hecker, M. Haklay, A. Bowser, Z. Makuch, J. Vogel and A. Bonn. Citizen science: Innovation in open science, society and policy, UCL Press, London, 2018, pp. 1-23, doi: 10.14324/111.9781787352339 Brenton, P., v. Gavel, S., Vogel, E. and Lecog, M-E., Technology infrastructure for citizen science, edited by S. Hecker, M. Haklay, A. Bowser, Z. Makuch, J. Vogel and A. Bonn. Citizen science: Innovation in open science, society and policy, UCL Press, London, 2018, pp. 63-80, doi: 10.14324/111.9781787352339 British Academy and Royal Society, Data management and use: Governance in the 21st century: A *joint report by the British Academy* and the Royal Society, 2017, https:// royalsociety.org/-/media/policy/projects/data-governance/data-management-governance.pdf

**Castells, M.,** 'The new public sphere: Global civil society, communication networks, and global governance', The ANNALS of the American Academy of Political and Social Science, Vol. 616, No. 78, 2008, pp. 78-92. DataShift, What is citizen-generated data and what is the DataShift doing to promote it?, 2015, http:// civicus.org/images/ER%20cgd\_brief. pdf (accessed 14 February 2019). Eitzel, MV., Cappadonna, JL., Santos-Lang, C., Duerr, RE., Virapongse, A., West, SE., Kyba, CCM., Bowser, A., Cooper, CB., Sforzi, A., Metcalfe, AN., Harris, ES., Thiel, M., Haklay, M., Ponciano, L., Roche, J., Ceccaroni, L., Shilling, FM., Dörler, D., Heigl, F., Kiessling, T., Davis, BY. and Jiang, Q. Citizen

science terminology matters: exploring key terms. Citizen Science: Theory and Practice, Vol. 2, No.1, 2017. https://doi.org/10.5334/ cstp.96 **Gabrys**, J., Data citizens: how to reinvent rights, edited by D. Bigo,

E. Isin and E. Ruppert, Data politics: *worlds, subjects, rights,* Routledge Studies in International Political Sociology, London, 2019, pp. 248-266. Gabrys, J., Pritchard, H. and Barratt, B., 'Just good enough data: figuring data citizenships through air pollution sensing and data stories', Big Data & Society, Vol. 3, No. 2, 2016, pp. 1-14. Gray, J. and Marres, N. The data as public experiment, London Ideas, Centre for London, 2018. http://jonathangray.org/wp-content/ uploads/2018/07/GrayMarres\_Data-CityPublicExperiment.pdf Gray, J., Gerlitz, C. and Bounegru, L., 'Data infrastructure literacy', *Big Data & Society*, July-December 2018, pp. 1-13, doi: 10.1177/2053951718786316. Habermas. J., Between facts and norms: Contributions to a discourse theory of law and democracy. MIT Press, Cambridge, MA, 1996. Haklay, M., Beyond quantification: a role for citizen science and community science in a smart city. Prepared for the Data and the City

workshop, 31st August and 1st Sept 2015, Maynooth University, Ireland, 2015, https://discovery.ucl.ac.uk/id/ eprint/1470344/

Hintz, A., Dencik, L. and Wahl-Jorgensen, K., Digital citizenship in a datafied society. Polity Press, Cambridge, UK, 2019. Holdren, J.P., Addressing societal and scientific challenges through citizen science and crowdsourcing. Memorandum to the Heads of Executive Departments and Agencies. White House Office of Science and Technology Policy, Washington DC, 2015, https:// obamawhitehouse. archives.gov/sites/default/files/ microsites/ostp/holdren\_citizen\_science memo\_092915\_0.pdf. Kooiman J., Societal governance, edited in I. Katenhusen and W. Lamping, Demokratien in Europa, VS Verlag für Sozialwissenschaften, Wiesbaden, Germany, pp. 229–250, 2003.


Lam, W., 'Institutional design of public agencies and coproduction: A study of irrigation associations in Taiwan', World Development, Vol. 24, No. 6, pp. 1039-1054, 1996. Lämmerhirt, D. Jameson, S. and Prasetyo, E., Making citizen-generated data work, 2016. http://civicus. org/thedatashift/wp-content/uploads/2017/03/Making-Citizen-Generated-Data-Work short-report .pdf Lämmerhirt, D., Gray, J., Venturini, T. and Meunier, A., Advancing sustainability together?

Citizen-generated data and the sustainable development goals, 2019, http://www.data4sdgs.org/sites/ default/files/services\_files/Advancing%20Sustainability%20Together%20CGD%20Report\_0.pdf **Linders, D.,** 'From e-government to we-government: Defining a typology for citizen coproduction in the age of social media', Government Information Quarterly, Vol. 29, No. 4, pp. 446–454, 2012. https:// www.sciencedirect.com/science/article/pii/S0740624X12000883 Meijer, A. and Potjer, S.,

'Citizen-generated open data: An explorative analysis of 25 cases'. Government Information Quarterly, Vol. 35, pp. 613-621, 2018.

Ruppert, E., Socio-technical imaginaries of different data futures. An experiment in citizen data. 3e Van Doornlezing. Erasmus University Rotterdam, 2018. https://www. eur.nl/sites/corporate/files/2018-06/3e%20van%20doornlezing%20 evelyn%20ruppert.pdf Ruppert, E., Isin, E. and Bigo, D., Data politics, Big Data & So*ciety*, pp. 1-7, 2017, doi: 10.1177/2053951717717749 **UN Environment Science Policy Business Forum,** *The case for a* digital ecosystem for the environment: Discussion paper. Bringing together data, algorithms and insights for sustainable development, 2018, https://un-spbf.org/

Volten, H., Devilee, J., Apituley, A., Carton, L., Grothe, M., Keller, C., Kresin, F.... and Wesseling, J., Enhancing national environmental monitoring through local citizen science, edited in S. Hecker, M. Haklay, A. Bowser, Z. Makuch, J. Vogel and A. Bonn, Citizen science: Innovation in open science, society and policy, UCL Press, London, pp. 337-352, 2018.



# Marina Micheli

# 6 Commercial sector data for the public interest? A qualitative research on data sharing practices in EU cities

### **6.1 Introduction**

"

Public bodies

might have a key role

in the current European

data landscape, as they

could help promoting a

more balanced data

economy in which the

value produced with

privately held data is

redistributed across

society.

11

Private sector data collected by commercial entities (such as mobile phone operators, social media platforms, transport services, accommodation websites, energy providers, and so on) might offer insights and valuable opportunities to public authorities supporting their efforts to address both short-term and long-term societal challanges. This chapter discusses the findings of a qualitative research that examined in particular how municipalities in Europe are gaining access to commercial sector data as a means to further pursue their public interest mission. In particular, the study consisted in semi-structured interviews with city's managers and project leaders (e.g. chief data officers) that are working in the field of data, technology and urban innovation. Overall, the study aimed at investigating public bodies' role in contemporary forms of data governance. Public bodies, especially including local governments, might have a key role in the current European data landscape, as they could help promoting a more balanced data economy in which the value produced with privately held data is redistributed across society (Couldry & Powell, 2014; Morozov & Bria. 2018: Bass et al., 2018: Adalovelace Institute, 2019).

### 6.2 How local administrations access private sector data

Private sector data is often described as part of the "urban data landscape" (Kitchin, 2018). Yet, notwithstanding the expectations, the practice of data sharing between businesses and governments is currently sporadic and lack sustainability (HLEG, 2020; Martens & Dutch-Brown, 2020). The European Commission's High Level Expert Group on Business-to-Government (B2G) data sharing - established to provide recommendations on how to enhance the sharing of privately held data for the common good - identified several challenges. The lack of governance frameworks means that private companies have to face various uncertainties when sharing their data - in relations to liability regimes (who is responsible if inaccurate or biased data is shared that leads to discrimination), intellectual property, and competition law. Furthermore, companies face operational and technical challenges for the preservation of sensitive commercial information and the protection of customers' personal information (HLEG, 2020). In a study on the economics of B2G data sharing, Martens and Dutch-Brown (2020) identified the following economic barriers: monopolistic data markets (companies can charge high prices for data), high transaction costs and perceived ex-post risks for data providers, and lack of incentives for private firms to contribute to the public good if it might affect them negatively (e.g. competition, market regulation). Finally, public bodies

lack a "culture" on data sharing (e.g. how to create value with it), have limited resources and deficiency of skills and also limited trust from both the private sector and citizens on public bodies accountable use of data (HLEG, 2020). The regulations currently available for privately held data sharing vary by EU country and are sector specific, while at the EU level key regulations are currently being prepared (EC, 2020).

Notwithstanding the difficulties, some cities are developing their own strategies to access private sector data collected by commercial entities. The operational models adopted by local administrations to access privately held data are diverse and denote very different relations between these actors. Private companies, for instance, might share data with public bodies at no cost on a voluntary basis as corporate social responsibility, such as during an emergency or to support initiatives for the public interest. This mode for accessing private data is referred to

as data donorship (Huyer & Cecconi, 2019; HLEG, 2020). Otherwise, public administrations might purchase data through public procurement (HLEG, 2020): triggered by specific needs, public bodies request to acquire a specified set of data, or data-driven insights, from a data supplier (Huyer & Cecconi, 2019: 16). A different approach is that of data sharing pools (Shkabatur, 2019; Micheli et al, 2020) in which a public authority establishes a partnership with other actors to pursue mutual interests, and commercial companies, government entities, data platforms, and/or research institutions exchange data in a collaborative way. A related mode is that of data research partnerships, when public bodies collaborate with research/ scientific institutions for a project of mutual interest to analyze privately held data that the latter have at disposal (HLEG, 2020). A different relevant mode for accessing data from the private sector consists in the introduction of data-sharing obligations as part of subcontracted

services (HLEG, 2020): cities might include data sharing clauses in their tender contracts "specifying that a service provider must make any data that may be of public value available to the city council in machine-readable format" (Bass et al., 2018: 28). All modes could lead to access different types of data: raw, pre-processed (e.g. cleaned, re-sampled, normalised), processed (aggregated and combined) or insights derived from the data (HLEG. 2020). Private companies might be more willing to sell (or donate) insights deriving from internal data analysis ("intelligence sharing", such as dashboards, apps, reports), instead of actual datasets, as a way to keep control of information and reduce risks (Shkabatur, 2019; HLEG. 2020: Micheli et al., 2020). Furthermore, data could be shared in various technical solutions, such as public Application Programming Interfaces (APIs), limited release of data under conditions stipulated in a contractual agreement, remote access by a trusted intermediary, etc.

(HLEG, 2020). Drawing from a set of interviews, in this chapter we contextualize the various operational modes for accessing private sector data described in this section in the experiences and opinions of European city's managers, directors and project leaders.

# 66

Data sharing is not examined as a technical issue, neither as an economic activity. but as a socio-technical practice. 11

### 6.3 Methodology

This study examines how the practice of accessing privately held data is "constructed" throughout relationships between actors. Data sharing is not examined as a technical issue. neither as an economic activity, but as a socio-technical practice. The methodological approach is informed by the tradition of research in media domestication and the social shaping of technology (Silverstone & Haddon, 1996; Lievrouw, 2006). This method is adopted to understand how public actors envision their 'power to set the terms' on how privately held data is shared and what strategies they put forward to facilitate access. The study focuses in particular on the perspectives of specific actors from the public sector: cities' Chief

Technology Officers, Chief Data Officers, or project leaders working on a city's innovation/smart city agenda. Twelve semi-structured interviews have been conducted with representatives of as many cities during the course of 2019. A combination of purposive and snowball sampling procedures has been adopted for the selection of cities to be included. The participants were chosen in a way to have a diversified group by city size, area in Europe, and tradition of innovation (Table 6.1).

City	Country	Size	EU macroregion
Amsterdam	NL	Large	North West
Barcelona	ES	Large	South
Ghent	BE	Small	West
Ljubljana	SI	Small	Central East
London	UK	Large	North West
Milan	IT	Large	South
Rennes	FR	Small	West
Rjeka	CR	Small	East
Tallin	EE	Mid-size	North East
The Hague	NL	Mid-size	North West
Vilnius	LT	Mid-size	North East
Zaragoza	ES	Mid-size	South

Large: > 1 million inhabitants; Mid-size: Between 300.000 and 1 million; Small: < 300.000. Table 6.1 – List of cities involved in the study<sup>1</sup>

1 To protect participants' identities, the number in the quotes of the interviews, which are presented in this chapter does not correspond to the order of cities in this table

The semi-structured interviews, which lasted 70 minutes on average, have been conducted remotely using voice and video across the Internet via a synchronous connection. Conducted by the author, the interviews investigated the "concrete realities" of working in this area, digging into the actual experiences of these professionals, and simultaneously analyzing discourses and imaginaries, investigating their opinions on the topic. The transcriptions did undergo a qualitative thematic analysis through manual coding; the documents have been coded following the main themes of the interviews The findings discussed in this contribution focus in particular on the analysis of the codes that refer to access to private data, which were labeled: "Operational modes of access", "Discourses and perspectives", "Relationships between actors". "Power to set the terms", "Strategies to negotiate power". The analysis aims to delineate common trends in the experiences and discourses, as well as key differences and how these relate to the

specific context. During the interviews it was taken into account that digital innovation is a highly marketed issue for cities, for instance by explicitly asking about obstacles and unrealized projects, and being self-reflexive during the conversations.

### 6.4 Results

Local administrations' access to privately held data is a sporadic activity. Data companies often have no interest in selling data, and neither in sharing it with a municipality (see Section 2). The practices mentioned





in the interviews are often pilot projects, activities at the "early stages", if not still in preparation ("figuring out"). In a few cities the topic was rather novel, as access to private data was not part of current/planned activities. Companies with mobility data were cited more often, both as potential, past or actual data providers, highlighting how access to privately held data might be promising especially for this sector.

The types of most interesting data providers according to those who participated in the study are: (1) utilities companies, and (2) telecom operators and online platforms. Utility companies are depicted as the ideal candidate for access to privately held data, but also as a difficult one to deal with, due to lack of human resources and interest in data sharing. Online platforms and telecom operators feature less prominently. According to a participant, big platforms are difficult to reach because they do not have representatives working at the local level. Further-

more, they seem to have less to gain from engaging with a municipality. Several other actors, beyond data holder companies, are involved for enabling public bodies to access (and use) privately held data. Startups, public universities, research institutions and civic organizations also have an important role in this context, helping with data stewardship and analytics. Collaborations with research institutions or PhD students, is mentioned as an enabler for working in this field, especially by cities with less economic resources.

In the remaining sections we illustrate the most common operational modes adopted within these cities for accessing commercial sector data and the perspectives of the study's participants (See Table 2 for a summary). Hopefully these findings could shed light on the hindrances, as well as the promising avenues, for public bodies' access to privately held data.

### Data donorship

Some respondents recognized the possibility to access privately held data or information at no cost, as companies/data providers occasionally make it available for free on a voluntary basis. This *data donorship* mode, however, was often associated to a specific discourse. Instead of being described as a philanthropic move, it was acknowledged as a marketing strategy used by private companies, which favored already privileged "smart cities". Companies that freely share data with cities and collaborate with them to develop products or services valuable for the municipality without asking anything in return - do so because this allows them to market new products and services to other cities in the future.

"A company will approach us and say "hey, we've got this...", but it will be in a pilot form only, because they want to say that they work with the, you know, the Mayor of cityX, in order to market their products in other places (...) In this case they were gain-

ing some free promotion from these experimental samples (...) And we, yes, we didn't pay them any money." (city09)

Companies use the reputation of (smart) cities as promotional material. Thus, being a well-known city seems to be a key enabler for such form of access to private data. This creates a double source of disadvantage for smaller cities because they lag behind and are proposed the same service to a price. This phenomenon emerged as an 'ethical dilemma' in a couple of interviews in which managers guestioned their city's position (its privilege or lack thereof) in relation to that of others:

"They (companies) can say to other cities, "hey cityX did this use case, our data is very valuable, so our product is also more valuable, so you can pay more". This is for us a way to work with these companies. But again, there is the ethical guestion. do we want to have a free lunch if others are paying for it?" (city02)

[During the meeting of a national group of cities] "He said, 'Okay, for us, in cityX, the conditions under which we deal with the great companies is that we deal for nothing. They come and they develop some solutions, and we work together in partnerships, and it's free for us'. And the other one in the room, they said, 'Okay, it's free for you, but it's not fair. You have money, more than we have'. And when they get to us, they say, 'Okay, we developed a solution with cityX.'" (city06)

This operational mode for access tend to be associated to smaller or one-time-only projects; one interviewer described that as an "incidental partnership" to stress the volatile nature of the initiative.

### Public procurement of data

While almost all interviewees discussed the possibility to acquire data directly through *public procurement*, most were against this solution and the remainders experienced it with great circumspect. This operational access mode is contrasted with ideological arguments: (1) data produced in public spaces should be accessed by public bodies and not be treated as a commodity; (2) local administrations have to serve the public interest and should not invest economically in acquiring data; and (3) it is important that cities keep sovereignty over data, becoming a buyer to a private platform (especially if a big corporation) might undermine their autonomy.

"I'm very reluctant to pay for data (...) Those engaging in public procurement first of all: we need to keep a certain of data also questioned its effectiveamount of independence from third ness. Companies, in fact, often sell parties when it comes to information data packaged with limited options on your city. Because data is not neufor personalization, they send fintral and if we become very dependished products (such as dashboards ent on a tracker, we know there's not or PDFs) that curtail the possibility a lot of competition on the market, of intervention on data. Furthermore. because the technology is expensive, they are not transparent regarding

scaling up is expensive, the knowhow is a long process (...) I never heard that a product is becoming cheaper over the years." (city04)

101

"One of the most important things in the equation is that we are not putting money in it, so if we bought the data that would be easy (...) sometimes it is their business model, so they don't want to give the data for free, they want to have money. And well, we don't have that kind of money and it's also some kind of a principle discussion that the data has been collected in public space. Data collected in public space is from everyone, it's not just from the company who happens to put a sensor" (city05)

data quality and representativeness ("we've also found companies over-promise").

"In the best scenario, we receive data in a PDF, but not in an editable XML format, so it's very difficult for us to process the data in our systems and well, basically it's not of any use at all if we receive a PDF." (city10).

Respondents who obtained data through public procurements stress the experimental setup of such activities, described as "evaluation phases" to assess the quality of the data and the opportunities it affords. This mode for access is criticized mostly because it does not allow municipalities to be involved in defining the information needed and the kind of analysis performed, leaving great decision-making power in the hands of the company.

"The company has set the rules and we're not at a stage yet where we've set the rules in any of the projects I've been involved in. (...) But until you agree to their terms, you can't get your hands on the data. So, we've had guite a few discussions that have gone round and round and round, maybe for a year, maybe for a year and a half." (city09).

Some respondents suggested that cities should do collective bargaining to deal with the issues of the long negotiations and the high prices enforced by private companies. This strategy, which consists in cities creating a coalition and relating with companies altogether, would allow municipalities to strike better deals.

"We think that cities have a real role in basically collective bargaining on this and telling companies what they'll pay for it, rather than the other way round." (city08)

"With a collective, in a sort of a collective effort with other stakeholders, to share also the cost (...) we could also imagine that the data, which is for sale, we can go and buy it under a collective." (city06)

### Data partnerships

A different attitude emerged when respondents claimed that they established (or wish to establish) data partnerships with private companies. In this operational mode the local administrations that took part in the study identify shared interests with the private companies holding data, seeking a win-win collaboration. Both parties are involved in the project and in the analysis, at time also sharing the objective for which the data is used. Local administrations eventually give administrative data in exchange, creating a data sharing pool with the private company (Shkabatur, 2019: Micheli et al., 2020), or are simply a partner in the development of a product (e.g. a public service).

"We try to talk to them, like, 'what are your incentives and how can we help you?' We didn't go to them and say, okay, we need your data. We say 'how can we work together?'" (city02)

According to the respondents, this approach allows establishing produc-

tive relations with private companies and to address societal challenges more effectively. This relation is described as a form of "co-creation" in opposition to "buying data" and being "just a client" of data holder companies. A key enabler seems to be to work with people already in ones network with whom a personal relationship has already been established.

"We have a history with the people. I mean the people working in companyX, I know her for five years maybe. Had discussion on different topics. and now I know where she wants to go. She knows where we want to go. We know where we could go togetherit is easier. With companyY, it is the same. We are working with them on data since 2010." (city 06)

Another important enabler is the societal relevance of the projects on which these collaborations are based. According to some respondents, the new generations of developers are interested in working on socially relevant issues. Therefore, establishing

personal relationships with them (for instance during hackatons) pave the way for future collaborations. Occasionally respondents highlighted that a partnership originated from a common goal (between the municipality and a private company) to impede the dominance of big tech corporations in a certain sector, such as Google Maps as mobility app. Nevertheless, private companies join such data partnerships to develop a business model or a commercial product to offer to other cities/clients Therefore this operational mode of access might also lead to inequalities between cities (such as for data donorship), since municipalities with advanced knowledge and expertise are more likely to find companies willing to collaborate with them. The more "experienced" a city is, the more it has to offer to private companies in terms of data and support.

103

"The collaboration so far is more that it's a win-win, that they give us what they have, and they see what we do with it, how we enhance it, which

makes their product better. So, it's "We are thinking about something that iteration." (city02)

### Data-sharing clauses

Another way to access private data consists in putting data sharing clauses within tender contracts with suppliers so that data collected as by-product has to be accessible to the city council. Only a minority of respondents already adopted clauses in their tender, and a few others were considering it. This operational mode allows accessing data of a city's suppliers and, theoretically, of any company that has a contractualised relationship with the municipality (e.g. public transport, waste collection. etc.).

"We have done that [paid for data] in a couple of situations where it was not specified well in the tender (...) What we try to do now is prevent that by making our contracts better and have a warrant in our contract that says all the data being used in something we buy, belongs to the city of X." (city02)

more systematic, like how to introduce data questions in our contracts. in our agreements on different public policies. It's quite a different perspective. It's not how to reach new partners on data, but how to introduce data with our historical partners."

(city06).

Respondents explanations for adopting data sharing obligations are similar to the motives for *not* relaying on public procurement. They claim that data collected as a by-product for delivering public services should be available to public bodies, this will allow data sovereignty and direct the digital transformation at the service of public interest.

"Thinking about contract services, tenders, saying that you are providing services as you were the city coun- similar."(city10) cil, so it's not your business to collect data about the city. Okay, your business is to provide a service that you are contracted for, so the data you are collecting within the service needs to

be available for everyone to provide, or for the city to provide, or to improve the service." (city12)

A strategy put forward by a few respondents to enhance such mode of access consists in working collectively with other cities and jointly define the same contractual framework to be used with private companies:

"we are working together with the association of cities and we want to come up with a model contract in which we can come up with the juridical text where we can use that to make a contract with these businesses upfront. So, there is no discussion about a data, but it would be every city in the country is using the same contract, so it's no use to go shopping to another city because it's very

Operational mode	Discourses	Public/private relations	Strategies to support access
Data donorship	"Free lunch" "Incidental partnership"	The promotional city	Reputation
Public procurement of data	"Reluctant to pay for data to keep independence" "Data as a product"	The city as a client	Negotiations Evaluation phases Collective bargaining
Data partnerships	"Win-win collaborations" "Societal relevance"	The city as a business partner	Data in exchange Internal know-how Personal relations Societal aims Hackatons
Data-sharing clauses	"Data as a public good" "Responsible use of data for the public interest" "Independence from com- panies"	The sovereign city	A standard legal framework Collective of cities

Table 6.2. Summary of the operational modes for accessing private data contextualized in the discourses and experiences of twelve local administrations.

### 6.5 Discussion

This short chapter summarizes the findings from a qualitative study with innovation/data managers of twelve European cities. Access to commercial sector data has been examined as a socio-technical practice that is still "in-the-making". The chapter describes the four operational modes for

105

accessing private data most frequently mentioned by the cities innovation/ data managers who took part in the study. From the results we learned that bigger and smart cities might have more chances to access commercial sector data. Their reputation. their professional network, their resources and expertise, put them in a

favorable position in order to be contacted by private companies for data donorship or to be welcomed as partners for data sharing pools. Private companies, then, use such "use cases" to market their services and products to other cities. Further research could see to what extent a divide between cities regarding their chances to access and use data exists and with what implications.

Another underlying issue, emerging from the discourses of participants, is that of data sovereignty: respondents are wary in buying data through public procurement, both because that would place them in a dependent position (economically) to commercial companies, and because there is a lack of transparency regarding privately held data guality and limited possibilities to control how it is shared. To preserve control, respondents imagine to engage in collective bargaining with companies as a means to strike better deals when acquiring data. The access modes that allow to keep control of data.

according to the respondents, are data partnerships or data-sharing obligations in tender contracts with suppliers. These findings are particularly relevant given the role that data sovereignty could play in fostering a "European way" to digital transformation (see Chapter 2).

Overall, the strategies described by the respondents to facilitate access to commercial sector data are collective efforts in which cities join forces for the cause: from collective bargaining, to develop a common contractual framework to use with businesses for tenders or partnerships. These tactics could help levelling the playing field, lessening the inequalities described above, and increasing cities' strength in demanding access to privately held data with a public interest.

The study provided qualitative insights in the experiences of cities' innovation and data managers in relation to access to commercial sector data as a way to reflect on

# 88

**Bigger and** smart cities might have more chances to access commercial sector data. 11

the role of public bodies in the current European data ecosystem. Yet, this is a short chapter that only provides some hints about the issue of 'getting access' and it should be scaled to a larger number of cities to provide representative results. Furthermore, future studies in this area could include additional objects of research, such as: an analysis of how cities are using or planning to use commercial sector data; a systematic review of the resources available to local administrations and how they relate to access and use of private data; how citizens, and public trust, are taken into account when gaining access to privately held personal data.

## References

Adalovelace Institute, Rethinking data. Changing the data governance ecosystem. Report, Adalovelace Institute, 2019.

Bass. T., Sutherland, E. and Symons, T., Reclaiming the Smart City. Personal data, trust and the new commons, Report, NESTA, London, 2018.

Couldry, N., and Powell, A.,

Big Data from the bottom up, *Big* Data & Society, Vol. 1, No. 2, 2014, pp. 1-5.

European Commission (EC),

Communication from the Commission to the European Parliament, the Council, the European Economic and Social Committee and the Committee of the Regions "a European Strategy for Data" COM(2020) 66 *Final.* Publications Office of the European Union, Luxembourg, 2020.

Huyer, E., Cecconi, G., and Cap**gemini Invent**, Analytical Report 12. Business-to- Government Data Sharing. Report, European Data Portal, 2019.

**HLEG**, Towards a European strategy on business-to-government data *sharing for the public interest.* Final report prepared by the High-Level Expert Group on Business-to-Government Data Sharing, Publications Office of the European Union. Luxembourg, 2020.

Kitchin, R. Data-driven urbanism, In Kitchin, R., and Lauriault, T. P., Data and the city. Routledge, New York, 2018, pp. 44-56.

Lievrouw, L. A., New Media Design and Development: Diffusion of Innovations v Social Shaping of Technology, In L. A. Lievrouw & S. Livingstone (Eds.), Handbook of New Media, Sage, Thousand Oaks, 2006, pp. 246-265.

## Martens, B., and Duch-Brown, N.,


The Economics of Business-to-Government Data Sharing. JRC Technical Report, JRC Digital Economy Working Paper 2020-04, Publications Office of the European Union, Luxembourg, 2020. Micheli, M., Ponti, M., Craglia, M., and Suman A.B., Emerging models of data governance in

the age of datafication, *Big Data* & Society, 2020, pp. 1-15, DOI: 10.1177/2053951720948087 Morozov, E., and Bria, F., Rethinking the Smart City: Democratizing Urban Technology. Rosa Luxemburg Stiftuna. New York. 2018. Shkabatur, J., The global commons of data, *Stanford Technology* Law Review, Vol. 22, 2019, pp. 1-46. Silverstone, R. and Haddon, L. Design the Domestication of Information and Communication Technologies: Technical Change and Everyday Life, In R. Mansell and R. Silverstone (Eds.), Communication by Design: The Politics of Information and Communication Technologies, Oxford University Press, Oxford, 1996, pp. 44 -74.

107



# PART B: on the Governance with Digital Data



# Jiri Hradec, Margherita Di Leo, Massimo Craglia 7 Probabilistic Synthetic Population modelling for EU policy support

### 7.1 Introduction

"

In Digitranscope

we started therefore

to consider how we

could use some of the

techniques of the

commercial sector of

consumer profiling and

targeting and apply them

to publicly available

administrative data

to develop more

"personalised" policies

targeted to those who

need it most.

11

This stream of activity of the project started from the recognition that there is a widening gap between the accuracy and timeliness of the data available to the big commercial platforms to personalise services to their customers and influence their behaviours via recommendation algorithms, and the slow pace of official statistics released at area-level aggregates and often years out of date. Governments of course do collect and have at their disposal individual-level data about their citizens and residents but most of the times are not allowed to use it and link it to other individual-level data because as a society we value our privacy and confidentiality (from government). For this reason, government policy is normally based on the ecological fallacy of assuming that people living in the same arbitrary spatial units at which statistical data is released all share the same characteristics. In Digitranscope we started therefore to consider how we could use some of the techniques of the commercial sector of consumer profiling and targeting and apply them to publicly available administrative data to develop more "personalised" policies targeted to those who need it most. The key idea to develop these personalised profiles without having to deal with real personal data was to create a probabilistic synthetic population from disaggregated official statistics.

Synthetic populations in the form of disaggregated individual data represent the main input entities to several multi-agent models and micro models, used in many different contexts in policy design and evaluation, from economic simulations (labour market policies, tax benefit, poverty-reduction policies, multi-country microsimulations, etc.) to agricultural and environmental policies, education, health, demographic and social well-being, just to mention a few. In policy decision-making, the levels of complexity that come into play include the heterogeneity of the population and its often under represented different subgroups; the behavioural

111

response of individuals: and difficulty of assessing ex-ante and ex-post the impacts on different subgroups, over time and space. To try and disentangle such a level of complexity, it is often necessary to recur to models (Aaberge et al. 2014).

### 7.2 Review of Methods

Micro models based on synthetic population can simulate the effects of proposed policy implementation on subgroups, as well as estimating program costs and caseload (National research Council, 1991). The spatial dimension is important to consider whenever the model is spatially targeted. Datasets with a spatial component are usually available at census area (or coarser level of detail). The input data to the models may be rich in contextual data related to persons or households and lacking on the spatial information, or the sample size may be too limited to be representative at a fine spatial scale. or vice-versa. data at fine-grain spatial resolution may have gaps in contextual data (Aaberge et al., 2014).

Synthetic populations are a powerful tool because they can be extremely informative without breaking the privacy of citizens, but still reflect the complexity of the structure of the population, and the characteristics of the individuals that influence their behavioural response. A synthetic population is designed to reflect the heterogeneity of the real population, including minorities and under-represented individuals that would not be characterized considering just the general statistics of the population.

In Digitranscope we aimed at reconstructing a synthetic population that would serve as a baseline to be used as an input to different kinds of models. This baseline should be flexible enough to be successively enriched and updated whenever more data becomes available. The population has to carry all possible information until a model is chosen and the relevant features can be selected accordingly. The baseline is characterised by all features present in the source.

Any individual is characterised by a set of variables, or features:  $I = \langle f_1, f_2, f_3 \rangle$ ..., f\_N>. Some are independent, like age and gender. Others are correlated, e.g. education, family composition, place where they live etc. The system is characterised by a state that can be updated with ancillary data and constraints deriving from additional data sources.

Several methods have been proposed for generating synthetic populations (Faroog et al. 2013; Ye et al. 2009; Ironmonger et al. 2000; Jorosz, 2013; Antoni et al. 2017; Arentze et al. 2007; Lenormand and Deffuant, 2012; Gargiulo et al. 2010; Delhoum et al. 2020; Thiriot and Sevenet 2020; Sajjad et al. 2016; Stevens et al. 2015: Namazi-Rad et al. 2014). Most methods tackle the generation of the synthetic population as a fitting problem. Two main families of techniques are Synthetic Reconstruction (SR) and Combinatorial Optimization (CO) (Faroog et al. 2013: Namazi-Rad et al. 2014). Both families of methods start from

a very limited data sample that represents from 1% to 5% of the population of disaggregated data available at individual level. These data are also known as PUMS (Public Use Microdata Sample), or simply microdata. This is an anonymized subset of census data that Statistical Offices put at disposals of researchers, after making sure of removing every location detail and blurring other information that may allow to reverse engineer the identity of the individuals.

Synthetic Reconstruction is based on microdata and cross-classification tables, also released by the Statistical Offices, that present the statistical figures of the population at various levels of details of 1 - 3 attributes, like for example unemployment by level of education by gender. From such tables it is possible to derive conditional probability for a certain co-occurrence of attributes ("marginals"). Starting from the microdata (also called "seed"), both SR and CO methods

# Probabilistic Synthetic Population modelling for EU policy support

reconstructs the missing records (individuals) using the "marginals" as constraint, making sure that the statistical figures of the population are reflected in the modelled population, within some level of accuracy. It is normally necessary to operate a selection of the features that are important to the problem under investigation, neglecting or relaxing the constraints on the remaining attributes (Namazi-Rad et al. 2014).

113

The most popular SR methods are Iterative Proportional Fitting (IPF) and Iterative Proportional Updating (IPU) techniques. Among Combinatorial Optimization methods, Hill Climbing (HC) is one of the more frequent, proposing a random solution and iteratively tries to improve it maximizing an objective function, measuring the performance at each loop. Hilltop is reached when the predefined errors are lower than a certain predefined threshold. Each method has its strengths and weaknesses, depending on the application.

### 7.3 Applications

In Digitranscope we used the IPF/IPU techniques to generate the synthetic population of Amsterdam, assigning it by household to properties, and identifying vulnerable groups such as elderly people living alone or single parents with small children that should be the priority target for policies supporting access to healthcare and education (see Fig 7.1), or the energy transition (insulation, sustainable energy sources).



Note: Properties in green are well serviced while those in yellow and red are not. Source: JRC Figure 7.1: Access to education and health for single-parent families and elderly people

Having prepared the base to target these policies, we planned a survey of people' attitudes to the energy transition in collaboration with Housing Europe, a federation of social housing organisations in Europe, to identify the policy options more appropriate to trigger the support towards this transition. This survey has been delayed due to the Covid pandemic and we will therefore complete this usecase in 2021 after the end of the Digitranscope project.

Another application we developed was in the context of the JRC Corona Virus Task Force supporting the European Commission and the EU member states to assess the relative risks of reopening different economic sectors after the lock-down period in spring 2020. During the initial lock-down in the spring of 2020, which was more or less stringent in different EU countries, only essential eservices were kept running at all times (e.g. utilities, food production and distribution, pharmaceuticals, essential infrastructures). As the peak of the first wave

was reached and passed, there was a need to identify which economic sectors to open first to allow the restart of the economy whilst reducing risk of second waves of infection.

To answer this question, several steps were needed:

- 1 Create a model of the likely number of daily contacts of each person based on both economic and social activities.
- 2 For the economic activities, identify the relative number of daily contacts of each worker by economic sector, taking also into account for each sector the potential for telework and the proportion of workers commuting daily by public transport in "normal" circumstances.
- 3 Assess the socio-economic impact of risk (by gender and income)
- 4 Assess the spatial distribution of risk. based on socio-economic characteristics of different regions, and commuting patterns.

Steps 1-3 are described in Craglia et al. (2020). Here we discuss briefly

### Probabilistic Synthetic Population modelling for EU policy support

step 4 which involved the creation of a synthetic population for the whole of France, as data from the French Statistical Institute (INSEE) was found to be the most readily available for this task. It was not necessary to use any of the methods reviewed in Section 2 to create this synthetic population as the INSEE makes available anonymised detailed files that make it possible to carry out exploratory analyses of data, to model behaviours, or simply to tabulate on a particular subpopulation defined according to certain criteria: belonging to a geographical area and / or statistical unit presenting certain characteristics.

115

The key datasets used in this usecase were:

★ INDCVI (Individus localisés au canton-ou-ville): Table containing the characteristics of the individuals, such as age, sex, level of education, household composition, etc. Each record contains attributes of an individual aggregated by means of a weight (IPONDI) that gives a measure of the frequency

with which every record (profile of the individual) is found in the population in a certain area. Records also contain the 5-digit code of the census area (IRIS code). Small census areas, where the privacy is at stake, are grouped into larger areas and the attributes are given at a coarser resolution.

- ★ LOGEMT (Logement): Every record in the table corresponds to an ordinary dwelling described according to its location, its characteristics (category, type of construction. comfort. surface area. number of rooms, etc.), and the socio-demographic characteristics of the household residing there. Household information is provided only when the accommodation is occupied as the main residence. Information is aggregated by the weight.
- ★ MOBPRO (Mobilités professionnelles): Table containing the information about professional mobility. Each record in the file corresponds to an individual described according to the charac-

teristics of his trips to go to work (home-work trips), his main socio-demographic characteristics, as well as those of the household to which he belonas.

- ★ MOBSCO (Mobilités scolaires): Table containing the information about the mobility related to education. Each record in the file corresponds to an individual described according to the characteristics of his trips to go to attend an education institute (home-study trips), his main socio-demographic characteristics, as well as those of the household to which he belongs.
- MOBZELT (Fichier Activité professionnelle des individus localisation à la zone d'emploi du lieu de travail): Each record in the table corresponds to an individual located at the workplace described according to the characteristics of their trips to work (home-work trips) as well as their main socio-demographic characteristics. All active individuals with a job, aged 15 or over, registered and

working in France are taken into account.

Additional datasets included the map of the census tracks used by the INSEE, and data from the cadastre about properties cross linked with geographic data form the French Geographic Institute (IGN) and Open-StreetMap to create as detailed a map with the distribution of dwellings by type.

Data about the location of educational establishments was extracted from the Ministry of Education<sup>1</sup> while the location of economic activities was obtained by cross referencing the data from MOBZELT which covers 64 different economic activities with the buildings for the OpenStreetMap database. The linkages between the datasets are shown in Fig. 7.2.

https://data.education.gouv.fr/explore/dataset/ fr-en-adresse-et-geolocalisation-etablissementspremier-et-second-degre/table/?disjunctive.nature\_ uai&disjunctive.nature uai libe&disjunctive.code departement&disjunctive.code\_region&disjunctive code\_academie&disjunctive.secteur\_prive\_code\_ type\_contrat&disjunctive.secteur\_prive\_libelle\_type\_ contrat&disjunctive.code ministere&disjunctive. libelle ministere

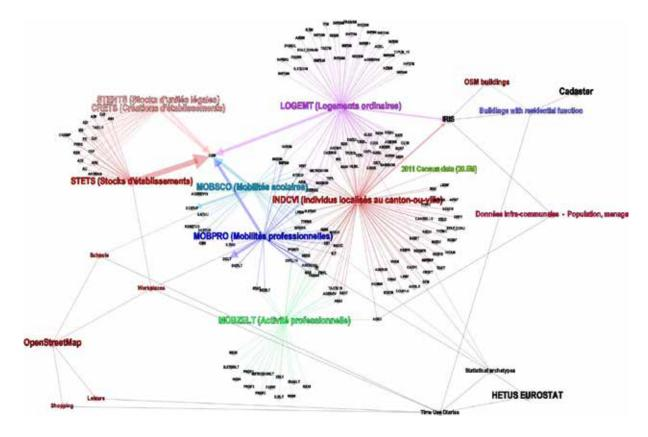


Figure 7.2 Conceptual model of the synthetic population for France..Source: JRC


By linking the datasets above it was possible in the first instance to create families and households and then to attribute them to individual buildings. This combinatorial optimi-

problem can be tackled in different zation is known as the Variable Size Multiple Knapsack Problem, Some ways, no solution is perfect but there is always a trade-off between preauthors (Thiriot, and Sevenet, 2020) propose a probabilistic approach cision and computational intensity. to pair households to housing. This Aiming at a better precision is only

m	0	de	lli	ng	, f	or	Εl	J	рс	oli	су		5u	pp	00	rt										11	7
•	٠	•	•	•	•	• •	•	•		٠	٠	٠		٠	٠	•	٠	٠	٠	٠	٠	٠	٠	٠	٠	•	٠

# "

We were able to model the synthetic population of 63 million people, in 35 million households allocated in 10 million houses in France including their travel to work and study behaviour, and the proportion of people using public transport by economic sector. 11



possible when the input data add up useful information. Sometimes least computationally intensive solutions offer reasonable results as well. In our case, having any additional attribute to houses, e.g. year when built, would make people positioning much more precise. Another source of uncertainty is that, in the absence of better information, we assumed that larger families would inhabit larger

housing surfaces, which is obviously not always the case<sup>2</sup>.

Notwithstanding these limitations, we were able to model the synthetic population of 63 million people, in 35 million households allocated in 10 million houses in France including their travel to work and study behaviour,

and the proportion of people using public transport by economic sector. Fig. 7.3 shows the model of the commuting patterns of 26 million French residents in 2016 with blue/red scale showing commuting balance (blue = positive influx and red = outflux).

Assuming the same commuting patterns by public transport by sector as those of France (because of lack of

data in other countries) it was possible to arrive at a cumulative estimation of the relative risk of reopening the economy by sector, and the social and geographical distribution of potential impacts. This helped to inform the European Commission and the EU member states about possible policy options. Ultimately, the choice of what to open, where and how is political as it needs to balance the health vs. the economic and social risks, but this example shows the opportunities offered by the application of AI methods on available official data to support policy.

### 7.4 Conclusions

In this chapter we have introduced the concept of probabilistic synthetic population and shown applications at both urban and national/ European level. The clear advantages of using synthetic data is that we are able to retain the full richness of the geographic and socio-economic/ demographic distributions at the individual level without encroaching into personal data on the one hand nor loosing detail through the traditional approaches of aggregation. In contrast, pseudo-anonymization (i.e. by masking or obfuscating) does not protect against de-anonymization as advances in machine learning lead to ever smarter reidentification attacks.

We have recreated the synthetic population as a directed network graph where synthetic individuals belong to synthetic families and households and live in real houses with real workplaces, schools and shopping and leisure places. Such a population is fit for epidemiological studies, where either attributes or graph properties help de-

## Probabilistic Synthetic Population modelling for EU policy support

# 66

119

The clear advantages of using synthetic data is that we are able to retain the full richness of the geographic and socio-economic/demographic distributions at the individual level without encroaching into personal data on the one hand nor loosing detail through the traditional approaches of aggregation. 11

sign communities of common features (e.g. same city in simplest example) and meta-population connects these communities. Other sectors and policies may benefit accordingly. We are now working with the Central Bureau of Statistics of the Netherlands to replicate and validate this approach to synthetic population modelling in

<sup>2</sup> For a full discussion of the method and limitations see Hradec et al. (2021)

# "

This framework would allow to design "personalised" policies that are target to those who need support most and could be location-specific. In this way, also the feedback on policy outcomes could be localised and personalised and allow a much richer understanding of what worked well and what can be improved, opening the door in the future for policies-that-learn by design.

11

the Netherlands. We plan then to work with other statistical agencies and then EUROSTAT to bring this approach EU-wide and have a robust population base for comparative modelling and policy design.

One of the key future opportunities is then to link the synthetic population with behaviour as inferred from either EU-wide data collections like the Eurobarometer<sup>3</sup> series or national/local survey, like the one we are currently doing with Housing Europe on the attitude to the energy transition in social housing. A further

3 https://www.europarl.europa.eu/at-vour-service/en/ be-heard/eurobarometer

possibility is to enrich the synthetic population with the highly detailed and comprehensive behavioural models developed by the large web platforms for marketing purposes, if they were made accessible, or to encourage the public to "adopt" their synthetic personal digital twin and endow it with their behavioural responses to stimuli or problems, for example in a gaming environment. The possibilities are endless, but the outcome could be a very rich and detailed framework for agent-based modelling, where unified population used in different domains will lead to comparability of the results. It can be consistently used to better

understand the dynamics of an infectious disease outbreak, socioeconomic impacts and policy response. This framework would allow to design "personalised" policies that are target to those who need support most and could be location-specific. In this way, also the feedback on policy outcomes could be localised and personalised and allow a much richer understanding of what worked well and what can be improved, opening the door in the future for policies-that-learn

by design.

In another line of work, presented in the next chapter, we have used artificial intelligence tools to identify commonalities and patterns in the European legal and technical documents, helped bridge the domain jargons and started extracting and verifying facts from texts. This tool has helped us move towards analysis of legislation on all levels of the European administrations, from the local and regional bylaws to national legal frameworks to the European legal umbrella. The existing legal

framework settled into a certain local optimum. We started discovering where our simulated population has needs while the legal analysis shows the boundary conditions to be able to satisfy these needs. Ultimately, we may be able to completely redesign the policy cycle so that it is built bottom-up with people really at the centre of government intervention.

Probabilistic Synthetic Population modelling for EU policy support 121

### Probabilistic Synthetic Population modelling for EU policy support

### References

Aaberge, R., Bach, S., Bargain, O., et al., A. Handbook of Microsimulation Modelling. Emerald publishing, 2014.

Antoni, J. P., Vuidel, G., & Klein, O. Generating a located synthetic population of individuals, households, and dwellings. Luxembourg Institute of Socio-Economic Research (LISER) Working Paper, 2017 URL: https:// papers.ssrn.com/sol3/papers.cfm?abstract id=2972615

Arentze, T., Timmermans, H., & **Hofman, F.** Creating synthetic household populations: problems and approach. *Transportation Re*search Record, 2014(1), 2007, 85-91. URL: https://journals.sagepub.com/doi/10.3141/2014-11 Craglia M. (Ed.), de Nigris S., Gómez-González E., et al. Artificial Intelligence and Digital Transformation: early lessons from the COVID-19 crisis. EUR 30306 EN, Publications Office of the European Union, Luxembourg, 2020. Delhoum, Y., Belaroussi, R., Dupin, F., & Zargayouna, M.

Activity-Based Demand Modeling for a Future Urban District. Sustainability, 12(14), 2020, 5821. URL: https://www.mdpi.com/2071-1050/12/14/5821

Faroog, B., Bierlaire, M., Hurtubia, R., & Flötteröd, G.). Simulation based population synthesis. Transportation Research Part B: Methodological, 58, 2013, 243-263. URL: https://econpapers.repec.org/article/ eeetransb/v\_3a58\_3ay\_3a2013\_3 ai 3ac 3ap 3a243-263.htm Gargiulo, F., Ternes, S., Huet, S., & Deffuant, G. An iterative approach for generating statistically

realistic populations of households. PloS One, 5(1), 2010, e8828. URL: https://journals.plos.org/ plosone/article?id=10.1371/journal.

pone.0008828 Ironmonger, D., Jennings, V., & Lloyd-Smith, B. Long term global projections of household numbers and size distributions for LINK countries and regions. In Project LINK meeting, Oslo, Norway 2000., pp. 3-6. URL: https://pdfs. semanticscholar.org/832a/8931ae-

# 225cf0148e564efaf8d5f29dc-67d7a.pdf

Jorosz, B. Estimating Households by Household Size Using the Poisson Distribution. In Population Association of America. 2013, URL: https://paa2013.princeton.edu/papers/130204

Lenormand, M., & Deffuant, G. Generating a synthetic population of individuals in households: Sample-free vs sample-based methods. arXiv preprint arXiv:1208.6403. 2012. URL: http://jasss.soc.surrey. ac.uk/16/4/12.html

Namazi-Rad, M. R., Mokhtarian, P., & Perez, P. Generating a dynamic synthetic population-using an age-structured two-sex model for household dynamics., Plos One 9(4), 2014, e94761. URL: https://journals. plos.org/plosone/article?id=10.1371/ journal.pone.0094761

National Research Council. Improving Information for Social Policy Decisions--The Uses of Microsimulation Modeling: Volume I, Review and Recommendations (Vol. 1), National Academies Press, 1991.


Sajjad, M., Singh, K., Paik, E., & **Ahn, C. W.** A data-driven approach for agent-based modeling: simulating the dynamics of family formation. Journal of Artificial Societies and Social Simulation, 19(1), 2016, 9. URL: http://jasss.soc.surrey. ac.uk/19/1/9.html

Soille, P., Burger, A., De Marchi, D., Kempeneers, P., Rodriguez, D., Syrris, V., & Vasilev, V. A versatile data-intensive computing platform for information retrieval from big geospatial data. *Future* Generation Computer Systems, 81, 2018, 30-40. URL: https://www. sciencedirect.com/science/article/pii/ S0167739X1730078X

Stevens, F. R., Gaughan, A. E., Linard, C., & Tatem, A. J. Disaggregating census data for population mapping using random forests with remotely-sensed and ancillary data. PloS one, 10(2), 2015, e0107042. URL: https://journals. plos.org/plosone/article?id=10.1371/ journal.pone.0107042 Tanton, R. Spatial microsimulation: developments and potential future

directions. International Journal of Microsimulation, 11(1), 2018, 143-161. URL: https://www.microsimulation.org/IJM/V11\_1/IJM\_11\_1\_4.pdf Thiriot, S., & Sevenet, M. Pairing for Generation of Synthetic Populations: the Direct Probabilistic Pairing method. arXiv preprint arXiv:2002.03853, 2010. URL: https:// arxiv.org/pdf/2002.03853.pdf Ye, X., Konduri, K., Pendyala, R. M., Sana, B., & Waddell, P. A methodology to match distributions of both household and person attributes in the generation of synthetic populations. In 88th Annual Meeting of the Transportation Research Board, Washington, DC., Jan. 2019. URL: http://citeseerx. ist.psu.edu/viewdoc/download?doi=10.1.1.537.723&rep=rep1&tvpe=pdf

123



# 8 Semantic Text Analysis Tool (SeTA)

## 8.1 Introduction: What is SeTA and why it is important

86

The idea

to develop SeTA, or

**Semantic Text Analysis** 

tool, came from brain-

storming in Digitranscope on how we could use AI

and related technologies

to develop new forms

of more responsive

and citizen-centred

policies.

11


Searching for information is the story of our lives. It is like trying to find your house keys on a Monday morning after you've spent the weekend with your kids in the mountains. You try desperately to find it in the huge pile of stuff which, as tired parents, you have yet to clean up after a late Sunday night arrival. You usually put it next to the front door in its designated box, but where on earth could it be this time?

Information extraction suffers from exactly the same problem: usually organised, sometimes not; high-value facts are usually stored in designated databases, sometimes not. However, 'usually' is not enough, especially in situations that require quick action and a comprehensive overview. What we need is a powerful assistant that provides us with this overview, and gives us quick access to the information we need.

The idea to develop SeTA, or Semantic Text Analysis tool, came from brainstorming in Digitranscope on how we could use AI and related technologies to develop new forms of more responsive and citizen-centred policies. Policies that could "learn" from the feedback provided by the recipients of the policy intervention and that would be dynamic and flexible in achieving the objectives agreed at policy level.

These initial ideas (see Craglia, Hradec and Troussard, 2020) resonated with the very practical needs of colleagues in the JRC Competence Centre for Modelling who have responsibility for the policy impact assessment of European policies. In their work it is important to understand the relationships between different related policies and identify approaches, models, and data that might help assess the contribution of each policy intervention to the overall impact





measured. Their needs provided an excellent use-case to apply AI methods to structure and extract knowledge from the body of legislation of the EU and develop an important building block of this concept of "policies-that-learn".

SeTA is now a web application that is accessible on the European Commission's network to provide support for its staff. It depends on a set of neural networks<sup>1</sup> that have been trained on the practically complete corpora

1 Word2vec and FastText word embedding are explained here: https://towardsdatascience.com/ word-embedding-with-word2vec-and-fasttexta209c1d3e12c

of public European Commission documents (EURLEX, the EU Bookshop, etc.) since 1953. We have chosen English-language texts due to the sheer volume of available material and because the majority of important documents exist in an English version. The key advantage of SeTA which is currently a prototype – is its ability to grasp the meaning of terms, and the changes in those meanings over time. Using this ability, it builds up a comprehensive ontology which makes it possible to carry out semantic searches in more than 500.000 Commission documents. A dedicated Technical Report contains a detailed description of the application, together with a host of examples of its application in real-life policy support scenarios (Hradec et al. 2019)

## 8.2 The technology

The English linguist J. R. Firth (1957) postulated that 'You shall know a word by the company it keeps'. SeTA is a vector space - imagine a cube - where the position of words and phrases determines their meanings and similarities. Thus, the most similar terms to the word *auditor* are external auditor and internal auditor. As we have trained the neural network using our policy-related document corpus, the most similar term to eca is European Court of Auditors. And while Google gives hat, lid or *limit* as synonyms for *cap*, it obviously means Common Agricultural Policy to us.

Our approach goes beyond mere term similarities. A well-known application of vector logic trained on general texts is queen-woman+man, which gives *king*. Although this does not work in our vector space as our texts are generally gender-neutral, Water Framework Directive - water + waste yields Waste Framework Directive. And if we know that Water

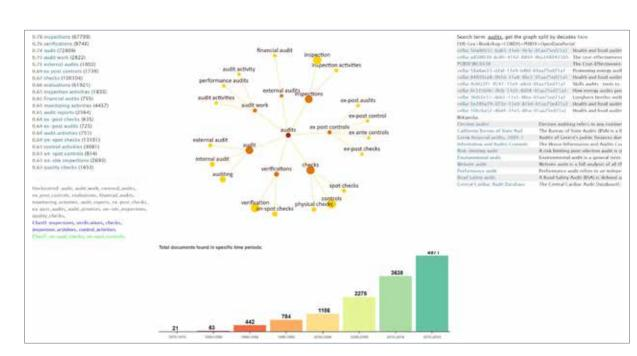


Figure 8.1 - On-the-fly generated semantic map surrounding the term 'audits'. Source: JRC

Framework Directive is actually a directive and we are interested in in*dicators* that are linked in the vector space, we get *water indicators, water* quality indicators, but also spatial indicators and ecosystem service in*dicators.* Sounds like science fiction? No: just the application of a mathematical principle. We learn by learning to ask, and the learning curve can be pretty steep (see Fig. 8.1).

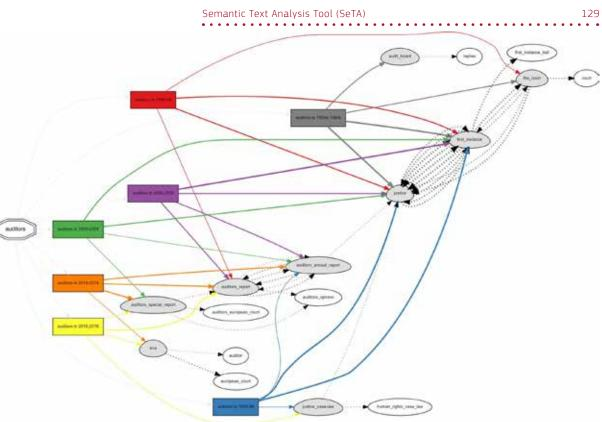


Figure 8.2 Evolution of the term 'auditors' over decades. Source: JRC

By training networks by half decades to capture the language specific to each new Commission, we also extract how the meaning of a term changes over time in a given policy context (see Fig. 8.2).

SeTA's key users are European Commission experts working in the field of policy impact assessments, where an ability to learn quickly about a new

domain and all terms used within it (including slang<sup>2</sup>), plus fast access to relevant documents, are prerequisites for allowing experts to concentrate on generating added value,

2 According to Wikipedia, 'slang exists because we must come up with ways to define new experiences that have surfaced with time and modernity'. The meanings of words develop in different ways, depending on whether they are used by politicians, scientists, engineers or policy makers. However, context and frequency remain the same, so SeTA can tell that waste water treatment plant is very similar to municipal sewage treatment facility.

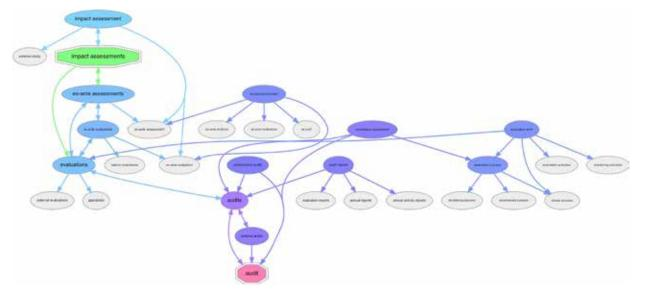


Figure 8.3 - Features common to impact assessments and audit. Source: JRC

instead of performing mundane tasks. However, SeTA's potential user community is much broader: archivists, policy analysts, anyone responsible for checking a large document collection, or even the leader of a newly established cross-domain team trving to help people understand their interlocutors' slang would benefit from an instrument that explains the meaning behind Commission policy terms and their context.

One of the most significant side-effects of building SeTA was finding that a digital assistant can support domain experts by offering comprehensive coverage of their domains. Thus, SeTA provides on-the-fly ontology creation, where the expert's job is to say exactly where to stop. This approach also helps explain and explore the relationships between different terms, as in Fig. 8.3, which simply asks: What do impact assess-

ments have in common with audit? In less than two seconds. SeTA finds similarities, components and variants directly from the vector space, with no need to search for anything in the texts. It also satisfies the frequently expressed desire for a more holistic viewpoint, as comparing terms from different domains will unearth relationships with which the reader may have been unfamiliar.

## 8.3 A different approach to summarising text

There are several methods for extracting meaningful information from a large text without having to read everything. For instance, we can combine word embedding with the *TextRank* algorithm to extract the most important words or sentences from a document. In theory, we can train a deep neural network on a large corpus of text/abstracts to obtain a solid model for generating summaries from a document. However, we have taken a different approach that is best suited to the needs of policy analysts: claim extraction and fact checking.

Imagine being tasked with checking a draft impact assessment about population exposure to PM2.5. The search "PM2.5 exposure population in health risk" vields 220 results on the Publications Office website. About two weeks' reading time, you might think?

We have split our EU corpus into roughly 500 million sentences, identifying all phrases (e.g. *audit trail*) and mentions of date. location or institution, etc. The neural network predicted whether the 2000 in the sentence is a year, a quantity or part of a phrase (e.g. Natura 2000).

This approach allowed database queries such as *[eurovoc: health risk AND* sentence:PM2.5 AND sentence:exposure AND entities:(PERCENT)] that vields 18 sentences in 10 documents. We can refine the query results further by adding *children*, which returns one sentence from the final report of the JRC project SINPHONIE<sup>3</sup> on school indoor pollution. The whole procedure took less than 30 seconds. Why search for information when you can simply *find* it?

Such an approach therefore helps us to construct a knowledge graph as the key to vet another and more important advance: automated fact checking. Natural language-pro-

131

cessing algorithms can easily parse the sentence GDP growth in Belgium in 2007 was 3.3% into GDP growth [phrase], Belgium [location], 2007 [date] and 3.4% [quantity, percentage]. However, sentences are usually written by real people and, as paraphrased in the very first sentences of this article, are often too complex and difficult for an algorithm to comprehend: 'The Federal Statistical Office released figures for GDP growth and the general government deficit in 2005, at 0.9% and 3.3% of GDP, respectively'.<sup>4</sup> Where an analyst can get slightly confused for a second, the machine still fails miserably to understand how the numbers connect to the terms ... so far. But we are working on it.

https://op.europa.eu/en/publication-detail/-/publication/b1243a1b-317b-422f-b6cf-645b693b3cdf/ language-en

### 8.4 Stepping into the future

One of the main reasons we are working on knowledge extraction is automated fact checking. While the first sentence in the previous paragraph can easily be structured into a Eurostat database RESTful service query to obtain information that Belgian GDP growth in 2007 was actually 3.4%, the second sentence requires the attention of an expert.

Automating fact extraction and verification will help us in the very near future to build an AI assistant that will offer policy analysts the facts they need while they are actually writing their sentences. GDP growth in Ireland in 2015 was ... And, ping, the computer automatically inserts the eye-watering figure of 25.6%.

However, more importantly, such information can be extracted to create a database of facts and claims. Computational models (e.g. for GDP forecasts) can benefit hugely from having comprehensive information for back-casting to improve models.

Knowing what claims have previously been made about a topic would help avoid contradictions. Ex-post analysis will be much simplified if all facts and claims upon which policv formation is based are already available. New problems where information quality yields a totally different meaning will result from this process.

There are several limitations to our approach we know of:

★ First, it is based on technology established in 2015-16, eons ago in AI development. Representation learning has evolved beyond simple word vectors but still has not redefined the purpose – understanding the word in context so analyst can learn ten times faster. ★ Second, it has been trained only on the European corpus and only on English texts. Multilingual embedding was not available at the time of the SeTA design, a task still ahead of us. Without proper multilinguality, where Luftverschmutzung, znečištění ovzduší

and air pollution are very much the same thing.

★ Third and most important aspect is how many use cases the SeTA covers. Originally trained to solve less than twenty problems, the new domains will significantly improve what all analysts can extract from the text.

SeTA has been trained and continuously improved in order to support analysts exactly where we think it will help them the most. Finding all facts, citations and relevant documents will reveal fundamental truths. We may not yet have reached a situation of on-the-fly data extraction from published news and Member State reports, but we are working on it. We may still have a low fact-extraction ratio, but 80% is better than nothing. PDF is a print format and a lack of information on text/sentence/ paragraph flow means that extracting text from PDFs is a real headache. To compensate, we have also written de-hyphenators, spellcheckers and phrase formatters.

## 8.5 Conclusions

In this chapter we have highlighted some of the key features and ideas behind the development of SeTa. For more details see Hradec et al. (2019).

Extending our scope to national, regional and local levels of policy and legal documents will bring new insight into imbalances, inconsistencies and inequalities hiding in gaps introduced in all layers of administration when top down European legislation transposition process was meeting the bottom up national laws and even the practical detailed local bylaws.

SeTA's tools, even in their current state, either as a web application or a web service for information system integration, provide a major opportunity for alleviating the burden for the institution's *analysts/generalists*. who can understand the facts when they see them instead of reading reams of self-confirming text.

Our ultimate goal along the simulation of synthetic population de-

# 66

Our ultimate goal is to create synthetic legislation that understands needs and human behaviour and calibrate intervention to respond to the stated needs. 11

scribed in the previous chapter is to create synthetic legislation that understands needs and human behaviour and calibrate intervention to respond to the stated needs. If then augmented with user feedback and interaction, it can really open up the possibilities of a new contract between the citizen and his/her community. In the words of artificial intelligence community, huge multi-domain policy shifts may help go beyond local optimum achievable by legislation evolution but by finding global optimum, of fair resilient society. We are not there yet but experimenting and getting feedback is the way in which we can make progress.


### References

Craglia, M, Hradec, J. and Trous**sard, X.** "The Big Data ad Artificial Intelligence: Opportunities and Challenges to Modernise the Policy Cycle". In Šucha V. and Sienkewicz (Eds.) Science and Policy Handbook Elsevier, 2020, https://www.sciencedirect.com/book/9780128225967/ science-for-policy-handbook.

133

Firth, J. "A Synopsis of Linguistic Theory 1930-1955," in Studies in Linquistic Analysis, Philological Society, Oxford. 1957.

Hradec J., N. Ostlaender, C. Macmillan, S. Acs, G. Listorti, R. Tomas, X. Arnes Novau, Semantic Text Analysis Tool: SeTA, EUR 29708 EN. Publications Office of the European Union, Luxembourg, 2019, https://publications.jrc.ec.europa.eu/ repository/bitstream/JRC116152/ kjna29708enn\_1.pdf



Corentin Kuster and Henk J. Scholten

# 9 Digitranscope Experiments: Digital Twins and Smart Cities, case studies of Amsterdam and Duisburg

### 9.1 Introduction

At the present time, around 80% of the population in Europe and North America lives in cities. Asia and Africa are estimated to host 2/3 of their population in urban areas by 2050 (UN, 2019). Those figures are expected to increase in the next 30 years with a population growth rate reaching 5% a year or more in certain urban agglomerations around the globe. In that perspective, there are growing concerns on how to accommodate such a growing population and maintain a sustainable environment and a great quality of life in urban areas.

In this context, cities' officials are facing an increasingly complex environment. Preoccupation is now towards the design and operation of sustainable cities, cities that combine environmental, social and economic balance and it can be hard for decision makers to respond to such requirements in an effective way. We must provide them with the necessary tools that will help them apprehend this complex environment and build efficient processes.

Smart city projects are at the crossroad of those imperatives using digital solutions and advanced analytics to tackle the growing concerns mentioned above. "the use of Smart Computing technologies to make the critical infrastructure components and services of a city – which include city administration, education, healthcare, public safety, real estate, transportation, and utilities – more intelligent, interconnected, and efficient." (Washburn and Sindhu, 2009). Smart city projects leverage the growing pool of ICTs and data to benefit inclusive, sustainable and liveable cities ( see for example Neirotti et al. 2014; Calzada, 2021) In this study, we investigated the potential of smart city projects and digital twins to address issues on mobility, liveability and energy. Two case studies form the base for this research:

- ★ the Amsterdam case study
- ★ the Duisburg case study

136

Conceptually, some key technologies and infrastructures have been explored such as:

- ★ IoT platforms: an IT infrastructure for the collection. storage and access of IoT data. An IoT platform forms the base of real time data integration within a digital twin;
- ★ Digital twins: a digital environment based on BIM and GIS technologies as well as real time data, and that serves as an exact copy of the real world (Geodan, 2020). It can be seen as an information model that gather all information, static and dynamic, of a city;
- ★ Dashboards: a user-friendly digital interface (possibly web) that enables an enhanced and theme-ori-

ented (e.g. energy, traffic etc) view of a digital twin.

Both case studies explore key aspects of digital twining and of the smart city movement at large with the inclusion of technologies such as the Internet of Things (IoT), Big Data, Artificial Intelligence (AI) and Machine Learning. Beyond technological implementation, we also aim to demonstrate the importance of open standards for the development of flexible and interoperable smart cities.

The experience of these case studies has provided Digitranscope with practical insights into the complex relationships between data, technology, social and economic problems in urban environments and stakeholders perspectives. It has allowed us to see the opportunities of the diaital transformation but also its limitations and complemented insights from the activities of the project described in the other chapters of this volume

# 9.2 Amsterdam case study

Problem Statement

Amsterdam's population is growing and is estimated to host nearly 100 000 additional citizens in the next 10 years. Beyond its population, the city attracted approximately 19 million tourists in 2018, roughly 3 million more compared to 2017. In this context, the city is facing challenges as to accommodate such a dense population, especially in terms of mobility. Indeed, the transportation network is more and more pressured resulting in traffic congestion, public transport delays, safety issues and more. In addition, in 2018, the Dutch government has initiated the National Climate Agreement which aims at reducing greenhouse gas emissions (GHG) in the Netherlands by 49% by 2030 compared to 1990 levels. It also includes an action plan to facilitate the energy transition as much as possible. This policy considers a regional approach where public authorities such as the Amsterdam Metropolitan Region have a big role to play. (Netherlands Ministry of Economic Affairs, 2019).



Figure 9.1. Intelligent Dashboard Amsterdam: Mobility view. Source: authors

Facing those challenges, the Municipality of Amsterdam has chosen to invest in the implementation of digital twins and smart city dashboard. The objective here is to develop a platform that convey relevant insights for assets and services

137

management. Indeed, beyond infrastructure investment, a greater understanding and management of the city is believed to a have a positive impact on GHG mitigation, mobility issues and energy consumption.

### Technological readiness

For a bit more than a decade, the city of Amsterdam has well integrated the smart city vision in its development agenda. The municipality has deployed efforts to create an inclusive, communities-centered city where citizens, learning institutions and private partners can actively participate in the city's digital transformation. Indeed, the 2016 Europe's Capital of Innovation has created structures such as the Amsterdam Smart City (https:// amsterdamsmartcity.com/) that facilitates the transition toward a data-driven city. Those efforts resulted in wellground infrastructures and protocol for data collection and storage. In the Netherlands we can cite for instance the Nationale Databank Wegverkeersgegevens (NDW), a consortium of 19 authorities that work together to collect, store and distribute road traffic data. The technological readiness of the city of Amsterdam greatly contributed to the development of smart city projects, digital twins and dashboards implementation (Manville et al. 2014; Fitzgerald 2016).

### Implementation

For this case study, we collaborated with the city of Amsterdam and the Johan Cruyff ArenA stadium, and used the Arena and its surrounding as a living laboratory. With hundreds of thousands of visitors each year, this entertainment, shopping and business area fits perfectly the scope of a smart city. After consultation with the different actors, stakeholders and also citizens, three core themes have been selected: Smart Mobility, Smart Energy and Sustainable environment.

Data has been collected from diverse data providers (both public and private) in and around the Arena. Information on traffic flow, parking occupancy, public transports (see Fig. 9.1) as well as solar energy production, wind turbines energy production, building energy labels, air quality and pollutant concentration are collected, cleaned and analysed. Following the requirements and based on the datasets available. key performance indicators (KPIs) have been designed with the objective of actionable insights (that we can act upon). For instance, public transport delays at various locations (e.g. train stations), parking spots availability in the arena's surrounding or energy demand for electric vehicles (provided by the Arena) are KPIs developed in collaboration with our partner.

That information is then integrated within a digital twin of the city of Amsterdam (https://vimeo. com/277408024). This faithful representation of Amsterdam, in 3D, has been made possible by the use of open BIM and GIS standards that aimed at digitalising building and city environment. Beyond cosmetic, this 3D model is now enhanced with the information about the city and its mechanisms.

The performance of the digital twin is then displayed in a dashboard, presenting the different KPIs and features in a user-friendly manner. This 3D interface enables an intuitive navigation and helps decision makers in taking effective and immediate actions

Note that aside the formal requirements, room has been made for research and innovation and the possibility to develop AI solutions, new KPI's, improved 3D environment to improve digital twin and dashboard capabilities. For instance, machine learning algorithms have been developed to predict traffic flow, games engines have been used to develop virtual reality interfaces and efforts have been made to integrate point cloud data in the system.

Finally, this information system is supported by cloud-based technologies that allows us to store a large quantity of data and perform analytics tasks in an efficient way. We developed GOST (Geodan, 2021), an IoT platform that can be deployed with IoT devices, data and applications on the Web. GOST is an open-source, certified, OGC standard (Liang et al., 2016, 2019), that allows the storage and processing of the real-time data and makes them available to parties.

### Partners

In this project, we partnered with the City of Amsterdam and in the Johan Cruyff ArenA for the development of our solution. This type of public and private partnership is set to be the basis of any smart city projects. Indeed, public organisations are in the best position to lead the smart city movement but cannot do it on their own. They need strong private partners with a good expertise on ICT and IT infrastructure to fill the gaps. In the frame of our project, our cooperation has been built on the basis of a common desire to develop impactful solutions that will serve citizens. Beyond simple client-provider agreements, we jointly designed solutions. This calls for stronger inter-organisations ties with a great emphasis on communication and accessibility. For example, we worked following an Agile methodology which encourages regular communication over the tasks and requirements and re-enforces cooperation between partners.

## Citizens

In 2017, the municipality of Amsterdam invited strategic stakeholders. including residents and associations to contribute to the elaboration of the vision and ambition plan for the Amstel III/ArenAPoort area. Thanks to this participative approach, the Johan Cruyff ArenA has seized this opportunity to address the need for a holistic transformation of the area with an improved inclusion of socio-economic, environmental and digital requirements. It has resulted in the creation of a coherent and inclusive development plan that surely grants the project its "smartness". Moreover, in an effort to bring digital twins to the public, Geodan has launched in close cooperation with the Vrije Universiteit and the JRC "Ecocraft" (see Chapter 10): a computer game with an educational angle, based on the popular Minecraft. The virtual world in Ecocraft is equal, in MInecraft, to the digital twin of Amsterdam. This educative perspective of a digital twin allows the youngest generation to familiarize themselves with the

139

digital representation through an interface and game that they know and love. And perhaps more importantly, through play they can participate in designing their future neighbourhood and community. This tool has been used to digitalise the entire Netherlands and presented to citizens in events such as the WeMakeTheCity festival for greater outreach of the work being made in our communities.

140

## 9.3 Duisburg case study Problem Statement

Duisburg has one of the biggest inland harbours in Europe and a direct connection via train and road to Eindhoven and Rotterdam. Furthermore, the city is part of the New Silk Road, an International Freight railway that connects China and Europe (Oltermann, 2018). The city being an important hub for freight transport in Europe, it is facing congestion of the ring roads due to heavy traffic in and out the harbour, especially during peak hours. Moreover, Duisburg is concerned by the effect that the heavy load of lorry vehicles have on the environment, both in terms of GHG emission and noise.

### Technological readiness

In 2018, the city has initiated a masterplan for digitalisation with the aim to become a leading smart city in Germany and Europe. Duisburg won the silver medal, in 2019, for "Best digitalization project in cities/ regions" with the Smart City concept. Following this masterplan, the city of

Duisburg has launched an IoT platform based on RhineCloud, a flexible cloud infrastructure implemented by the city, and has extended its Wifi and soon 5G accessibility across the city. Moreover, efforts have been deployed for the creation of a digital model of the city via the collection of point cloud data taken by Lidar technology.

Beyond infrastructures and the ongoing effort to collect more information, Duisburg has made its datasets available through an Open Data platform, the Smart City Duisburg open Data that aims to ease access to relevant information, invite citizens and organisations to participate and fuel innovation.

The technological and organisational readiness of Duisburg grounded a solid basis for the development of smart city projects and digital twining.

### Implementation

The first step of this case study was to engage conversation with

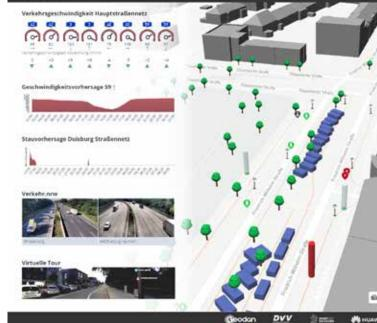


Figure 9.2 Smart City Platform Duisburg. Source: Authors

the different stakeholders in order to prioritise some key aspects that needed to be addressed. Due to its important harbour, mobility is the prime challenge Duisburg is facing. The number of lorries transiting through the city is important which can cause strong disturbance in traffic. Therefore, the prime aspects to be considered were toward traf-

Smart City Platform Duinburg

fic flows, parking' availability, public transport and electric vehicles (EV) charging stations. Along with mobility, the municipality was also interested in investigating the environmental impact of such traffic. Consequently, some environmental conditions such as the temperature, air quality or noise are equally part of the project's specifications.

	DE EN	
	Wettervochersage	
:/ 💻	24	
	Hitzeindex FriWist West 'C FriWist Out 'C	
	Temperaturwerlauf Friedrich-Wilhelm-Str. Ost	
	CO2 Friedrich Wilhelm Str. Ost	
	Parkplätze Laternenmast	
	5/54 frei 0/24 🗲 0%	
	Molleimer	
L	Friedl, Mahamor D LEER Friedl, Mahamor D LEER	
A   - : +	Preside Manuelson: VOLL Preside Manuelson & LEBR	
VER .		

141

Following the requirements, we have investigated the different open and available datasets that could help us in the design of our key performance indicators. Live data on traffic flow. electric vehicles stations availability, parking spot availability as well as environmental recording on air guality, noise and temperature have been included in our digital solution.

Point cloud data and 3D generated GIS models have also been used for the design of our digital twin's 3D environment.

In this project, we have taken advantage of the RhineCloud to host GHOST, our IoT solution. Disperse data are collected and centralised into this platform where they can be transformed and analysed by our services.

Innovation has taken a great place in this project. Indeed, cutting edge machine learning algorithms have been developed in order to predict traffic flow a day-ahead. Additionally, new KPIs such as the congestion index (the % of congestion over the city road network in km/ km) has been implemented. Those additional features fit perfectly the scope of the study and are believed to enhance the understanding on mobility and help in making more efficient decisions. This is a great example of how open data can fuel innovation and how we can design

relevant data analytics from such projects.

Finally, the whole has been visualised through a dashboard (Figure 9.2) that enables a user-friendly experience and an instinctive understanding of the KPIs. The gathering of information that was so far distributed gives a global view of the issue of mobility and greatly helps stakeholders in making effective decisions. For instance, agents can track congestion in real-time and even predict upcoming congested road segments. They can therefore deploy efforts into redirecting some motorists in alternative paths. More, with environmental data at hand, they can spot in an effective manner (both temporally and spatially) the effect of those measures on GHG emission and/or noise. In our perspective, a digital twin can be seen as an information "bank". Its smartness is therefore bound to the information it conveys to the stakeholders.

## Citizens

Before engaging in infrastructure development and project definition, the first step has been for the city and its partners to gather ideas. This has been done through a series of workshops with citizens, public partners, universities and firms. The workshops have resulted in the creation of 271 ideas from which the 18 most relevant have been selected as core requirements in the project. In an effort of continuous innovation, an online platform has equally been deployed where everyone can send new ideas. Those are continuously evaluated to integrate the scope of the smart city project.

Beyond consulting citizens, Duisburg has partnered with the University of Duisburg-Essen to create a Smart City program to train current and future administrative workforce to the digitalisation of our environment. Indeed, training workforce on the new digital technologies is essential for their penetration within public organisations.

### 9.4 Findings

The use cases of Amsterdam and Duisburg have grounded a number of good practices that we think are essential in the good implementation of smart city projects. Hence, our findings will come in the form of recommendations:

## Beyond technology, smart is about people

The definition of smartness in the city is inevitably linked to one's understanding of the city needs. On that topic, Amsterdam is cited as a good example to follow:

"Without the engagement of stakeholders, a city can never be Smart, no matter how much ICT shapes its data ... The starting point of [Amsterdam Smart City] is not the (technical) solutions, but the collaboration, co-creation, and partnering of stakeholders within the city of Amsterdam"

Consequently, the "smartness" of a project is directly related to the level and nature of participation from people. One must offer the possibility to all parties to actively participate in its smart city project development, inviting citizens, business owners, research organisations to collaborate. This can be done for instance via the deployment of urban platforms and/ or schemes that will trigger participation and co-creation.

## Think ubiquity and seek infrastructures ecosystem

Data collection, transmission, storage and processing are the core components of the IoT. However, those parts are rarely handled by a single organization. The IoT covers a large range of industries and is applied to cases of various natures, scales and capabilities. Trying to merge all those different actors and technologies as one interoperable system is certainly the biggest challenge that the industry is currently facing. Indeed, a crucial characteristic of the smart city paradigm is its ubiguity, the creation of a single homogenous system.

# 66

Without the engagement of stakeholders, a city can never be Smart. no matter how much ICT shapes its data ... The starting point of [Amsterdam Smart City] is not the (technical) solutions, but the collaboration. co-creation, and partnering of stakeholders within the city of Amsterdam.

"

143

To do so, the hardware implemented must present capabilities to easily operate with other systems. This is also important for scalability as it eases the progressive integration of new components and services. This is equally true for software solutions and data. The adoption of open standards enables flexibility and keeps solutions vendor-independent. Adopting common standards and protocols at every infrastructures' levels that will ensure a seamless ecosystem.

144

In addition, consortiums and alliances have emerged intending to unify the IoT industry landscape as well as software domains such as GIS. BIM. big data, machine learning etc.

Moreover, smart city projects certainly benefit from standardized technologies as it prevents monopoly and unlocks the market capability, leaving the door open to smaller players and entrepreneurs. It is an efficient way to break limitations and fuel innovation.

# "

Smart city projects certainly benefit from standardized technologies as it prevents monopoly and unlocks the market capability, leaving the door open to smaller players and entrepreneurs. It is an efficient way to break limitations and fuel innovation.





# Innovative Data Analysis from the cloud

The requirements and scale of a smart city project call for the adoption of cloud-based solutions. For instance, the SensorThings API is an open-source, certified, OGC standard, the implementation of which allows the storage and processing of the real-time IoT data and makes it available to parties over the web.

Data integration is an important step to unify heterogeneous sources into a single, homogeneous system. A successful smart city project should be able to scale up and progressively integrate new features and data sources. KPIs should be designed based on the existing IT infrastructure, available documentation and gathering all relevant data. A strong emphasis is on the notion of actionable insights which serves as a guideline when it comes to developing valuable data analysis. In such a perspective, data format and metadata must follow standardized frameworks to deploy an interoperable digital environment.

Finally, research and innovation should not be undermined and opportunities should be given to developers along with the stakeholders to innovate using the data available both internally and externally. For instance, a research group could be assigned with tasks such as developing AI solutions, new KPI's, improved 3D environment and more.

## Care for visualization

One should not neglect the value of dashboard design. It is essential to present the end-user a user-friendly interface and to invest in front-end development. The dashboard should be interactive and straightforward with an easily understandable display of KPI's. Besides, a dashboard can benefit from 3D digital twins of the city for enhanced user experience.

Be transparent and ensure privacy Organisations that process data must prove they are accountable. To do so, full transparency is a key element. When seeking personal data, consent must be freely given, specific, informed and unambiguous which means that it is the organization's accountability to clearly specify the use made of personal data and all parties involved.

145

Measures should be taken to preserve the privacy of personal data. Pseudonymization and encryption, regularly testing, assessing and evaluating IT systems as well as organisational systems, and following strict guidelines from the GDPR is a must.

Finally, when developing a smart city project, one must keep in sight the prime reasons for such development which are to lessen our environmental impact, reach social harmony, help decision-makers, and help citizens in living a good life. To do so, it is central to favour citizen

The different parties must jointly

participate in setting clear objectives,

schedules, communication protocols,

arrangements for data manage-

ment and sharing within partners,

knowledge transfer, risk and reve-

nue sharing and policies compliance.

The models of data governance dis-

cussed in Chapters 3 and 6 in this

volume can be a good framework for

Lastly, a great number of profession-

als in the field, academics as well as

business leaders have stressed the

importance to integrate citizens

wthin the loop. The city of Amster-

dam, for instance, has promoted

inclusive development, inviting citi-

zens to have an active role in data

collection. strategies definition and

advisory inputs. Same goes for the

city of Barcelona that has put citi-

zens at the core of the decision-mak-

these partnerships.

Involve citizens

# "

It is central to favour citizen sovereignty over data, data openness, transparency, privacy protection and to mitigate data monetization and technological lock-in. 11

sovereignty over data, data openness, transparency, privacy protection and to mitigate data monetization and technological lock-in.

### Build strong partnerships

PPPs must follow the smart city vision with long term, coherent strategies and collaboration plans. A first step in the creation of such a collaborative perspective would be simply to re-considered the status of each party. We must step away from the traditional client-supplier schema toward a more "organic" approach where every party is considered as a partner that pro-actively serves common objectives.

# 11

Initiatives to engage citizens in digital life making should flourish. It is a crucial element to build democratic smart cities. 11

ing process and by giving citizens sovereignty over the data produced. Overall, initiatives to engage citizens in digital life making should flourish. It is a crucial element to build democratic smart cities (See also the examples in Chapter 4 and 5 in this volume).

The practice-oriented recommendations above provide useful elements of reflection together with the more theory-informed findings identified in Chapters 3 and 4. They add to the variety and richness of the Digitranscope project and will be discussed further in the concluding chapter of this report.

### Digitranscope Experiments: Digital Twins and Smart Cities

# References

Calzada, I. (2021) Smart City *Citizenship*, Elsevier: Cambridge, MA. 0. https://www.elsevier.com/ books/smart-city-citizenship/calzada/978-0-12-815300-0 Fitzgerald M., "Data-Driven City Management: A Close Look at Amsterdam's Smart City Initiative," MIT Sloan Manag. Rev., vol. 57, no. 4, p. n/a, 2016.

Geodan B.V., "GitHub - gost/server: GOST - Go implementation of OGC SensorThings API." [Online]. Available: https://github.com/gost/server. [Accessed: 25-Jan-2021].

Geodan B.V., Smart Cities Cookbook, Geodan, Amsterdam, 2020. https:// www.geodan.nl/media/1799/geodan\_ smartcitycookbook\_072020.pdf

Liang S., Huang C. Y., and Khalafbeigi T., "OGC SensorThings API Part 1: Sensing," Open Geospatial Consortium, Implement, Stand., pp. 1-105, 2016.

Liang S. and Khalafbeigi T., "OGC SensorThings API Part 2 – Tasking Core," OGC<sup>®</sup> Implement. Stand., Vol. 17-079r1, pp. 1-26, 2019.

Manville C., Cochrane G. Cave J. **et al.** *Mapping Smart Cities in the* EU, Study for the European Parliament's Committee onIndustry, Research and Energy. European Union 2014. https://www.europarl. europa.eu/RegData/etudes/etudes/ join/2014/507480/IPOL-ITRE ET(2014)507480\_EN.pdf Neirotti P. De Marco A., Cagliano A. et al. 2014. Current trends in Smart City initiatives: Some sylised facts. *Cities* 38:25-36.https:// doi.org/10.1016/j.cities.2013.12.010 Netherlands Ministry of Economic Affairs, "National Climate Agreement," no. June, p. 247, 2019. Oltermann P. "Germany's 'China City': how Duisburg became Xi Jinping's gateway to Europe," The Guardian, 2018. [Online]. Available: https://www.theguardian.com/ cities/2018/aug/01/germanys-china-city-duisburg-became-xi-jinping-gateway-europe. [Accessed:


25-Jan-2021].

United Nations. World Urbanization Prospects 2018: Highlights. 2019. https://population.un.org/wup/

146

147

# Washburn D. and U. Sindhu, "Helping CIOs Understand 'Smart City' Initiatives," Growth, p. 17, 2009.



# **10** Involving children in the digital transformation

# **10.1 Introduction**

"

Digitally

transformed

**European society offers** 

new opportunities to

fuel participatory

process.

11

In the European Union, the built environment is responsible for 40% of the energy consumption (IEA, 2017). To reach internationally agreed climate goals, we not only need energy saving measures for individual buildings, but also must address the issues at a city or neighbourhood scale. At this level, including all stakeholders in the planning process, creates more support for implementation of renewable energy technologies and minimizes NIMBY effects. There are several strategies to engage these different stakeholders in spatial planning, including Geodesign (Steinitz, 2012) and Public Participation GIS (PPGIS) (Brown & Kyttä, 2014; Reed et al., 2018; Sieber, 2006), that allow large groups of stakeholders to be involved.

A digitally transformed European society offers new opportunities to fuel many of the steps of a participatory process. Not only are vast amounts of data more readily available, but the digital transformation also offers new possibilities for integrating and representing big data. Rather than a large, two-dimensional map with abstract symbology, now a virtual representation of the real world can be created, based on accurate geospatial data: a *digital twin (see Chapter 9)*. Herein, one can visualize and model all kinds of processes as well as relations between these different processes, as well as the impact of future scenarios, facilitating multi stakeholder collaboration and citizen participation.

Several authors mention the inclusion of children as one of stakeholders in cases (e.g., Drazkiewicz et al., 2015; Eiter & Lange Vik, 2015). Children are advocated as 'adults of tomorrow', who need to learn to take responsibility for

Jaap Boter, Magdalena Grus, Sanne Hettinga, Henk Scholten

# renewable energy transition: exploring the potential of the

their living environment; or even as 'full citizens of today', with the right to be heard (Levine, 2015). With a different perspective on their local environment, their involvement may also lead to improved decision making and more innovative solutions. Finally, recent activism on a global scale, such as climate protests initiated by children like Greta Thunberg, suggest a great need to build trust from children. As a non-negligible side effect, children's' involvement in participatory planning may indirectly also engage others, such as parents, family, and the wider public.

Involving children in a public participatory process, however, is not self-evident, as many of the principles in the participatory planning literature have been developed in

**Recent activism** on a global scale. such as climate protests initiated by children like Greta Thunberg, suggest a great need to build trust from children.

11



the context of adult decision making. Stakeholder engagement, one of the primary drivers in the process, for instance, is likely an important differentiator; with children requiring (guantitative) information to be presented in a more accessible and entertaining format to capture engagement. Like in regular participatory planning, representativeness is also an issue with children, if not more so; with a voluntary approach potentially leading to self-selection. Minors can more easily be reached through certain channels such as schools, but this does require specific consideration of time and group dynamics (Buchy & Hoverman, 2000) of the context, for example, in the form of a lesson plan.

Given how digital twins resemble the idea of contemporary computer game environments, the question is whether a digital twin in computer game format can be a particularly accessible way for children to participate. To test this idea, two digital twins of European neighbourhoods,

one in Warsaw and one in Amsterdam, have been developed by local parties utilizing the environment of the popular computer game Minecraft<sup>™</sup>. In Minecraft, users are supplied with a large array of different types of building blocks, to create houses, gardens, waterworks, and other planning elements. Converting real-world land use data and 3D point cloud data, an empty Minecraft world can be populated with a representation of the real (built) world, referred to as 'Geocraft' by Scholten et al. (2017). Children can then use this familiar environment to generate data driven future scenarios by simulation and visualization of future developments and their implications. As the two experiments focused on the energy transition, the environment was renamed as 'Ecocraft' by the organisers. The two experiments have somewhat different aims, use different strategies in execution, and rely on different tooling; allowing to explore the effects of context, aim and supporting activities.

### 152 . . . . .

# **10.2 The Warsaw Experiment**

In Warsaw, smog, as side effect of household heating, is a pressing issue. In the old Praga-Północ district of Warsaw, on the eastern side of the Vistula river, for instance, a relatively high number of houses use coal as source of heat and especially in the winter it has a large impact on air quality in the city. Awareness about renewable sources of energy as cleaner alternatives is still limited, certainly among the middle-aged group of citizens. The aim of the campaign "Ciepło dla Pragi" ("Heat for Praga") is to inform and engage all residents of the Warsaw Praga-Północ district who want to actively work on their neighbourhood and who are not indifferent to issues related to environmental protection and energy saving. The project wants to stimulate creative thinking about a "dream district", with sustainable energy, green areas, and friendly environment. While trying to reach all residents, the organisers see children as vital stakeholders. The organizers particularly want to create a sense of engagement.

# "

The aim of the campaign "Ciepło dla Pragi" ("Heat for Praga") is to inform and engage all residents of the Warsaw Praga-Północ district who want to actively work on their neighbourhood. The project wants to stimulate creative thinking about a "dream district", with sustainable energy, green areas, and friendly environment. While trying to reach all residents. the organisers see children as vital stakeholders. The organizers particularly want to create

a sense of engagement.

# 11

The Warsaw experiment had a strong "campaign" stance. Technical tooling and infrastructure were kept at a basic level, with most of the effort put into a large competition, outside the classroom, with prize money available. Technically, participants had access to a basic three dimensional Minecraft model of the buildings, streets, and green objects in Praga district. Information was confined to parameters such as height and size of the buildings, basis infrastructure and available greenery. Unlike the Amsterdam experiment, information

on current energy use was not available in the game.

The experiment was run as an outof-school competition that ran over an eight-month period, starting in August 2018 and ending mid March 2019. Parents and/or teachers were approached to submit participation forms for their children or pupils. Then, in November, participants were prepared for the challenge, focusing on both background knowledge on energy and environmental themes, as well as the Ecocraft environment.

The organization had setup several support activities to achieve this, such as educational materials, a mini-audit to be carried out on the own household, workshops, and online meetings with experts to get help.

Using the Ecocraft environment, they then designed and implemented their ideas for a residents-friendly and energy effective area for a chosen part of the district. Additionally, teams had to prepare a final presentation of the project in the form of short movie, with the authors explaining the proposed idea and changes in the district. A jury reviewed the projects and chose ten finalists who presented their projects during a "Ciepło dla Pragi" Open Day (March 9). The winning teams received a money prize to implement some of their proposals. During the Open Day event, also older generations of inhabitants were invited to discuss issues concerning electric efficiency with the experts and to get advice on energy efficiency at home.

Teachers, volunteers, and local experts worked with 80 school children in total, divided up into 18 teams from five elementary schools. There were several items of the project in the local newspaper "Mieszkaniec" as well as other Warsaw newspapers; estimated total newspapers circulation is about 40,000. The campaign also had a dedicated website with information about the competition as well as on energy efficiency in general (www.cieplodlapragi.pl), which has been visited by 992 unique users to date. The final event saw more than 200 visitors.

153

In line with the 'campaign' stance taken in the Warsaw experiment, the key insights generated from the experiment all centre around 'engagement':

★ Choice of problem area. The organizers observe that part of the success depends on the familiarity and attachment participants and other stakeholders already have with the project area, whether familiarity with its physical appearance, or emotional attachment Attachment to the area helps to increase the engagement. It thus may also help to focus on a relatively small area, that participants know well

- ★ Involving other stakeholders early on. While children are an eventual link to reach older generations, such as parents and grandparents, these other generations could already be involved in some way early on in the project, before a final presentation of the results. In a next project in Poland, for instance, the organization is looking for the possibility to create family groups (with parents, grandparents etc), rather than just the children as participants. If anything, parents' involvement from the beginning of the project seems highly beneficial.
- ★ Real problems, real agency. It also helps if children are working on real problems of their district and see the follow-up of their work, such as implementation of the proposed ideas/solutions. This re-

quires upfront commitment of authorities for change. Here, UNEP/ GRID-Warsaw, together with Veolia as well as experts from the Praga-Północ district office and the authors of the winning projects, will choose, finance and implement elements of the proposed by children ideas. One of the ideas presented that will be implemented is the facade of the building growth by plants; to be realized on the one of the schools

On a more practical note, the organizers observe that using a digital twin ideally is supported by good, 24/7 IT support, with dedicated people and control and enough workshops. Also, while teachers don't have to be eco-experts, it would be good to have very detailed online tutorials available.

of the participants.

10.3 The Amsterdam Experiment Like many large European capitals, Amsterdam has a high diversity in income, ethnicity, educational level, and quality of buildings. This is particularly true for the district of Amsterdam

South-East; a rather complex district with a relatively large proportion of flats, undergoing structural redesign. The City of Amsterdam and local social housing corporations (owning about half of the housing in the city) have made serious commitments to more energy efficient housing, and to increase clean and renewable production of energy consumed by households. Any change, particularly for high-rise buildings will have to be done as larger project per block. Also, Dutch legislation requires a minimum of 70% of the tenants approving any change that increases monthly rent. So here, a successful strategy to improve housing in energy efficiency and renewable production of energy must rely on soliciting grassroots support as well as careful selection of building blocks, based on metrics like costs and gains.

In contrast to the campaign stance of the Warsaw experiment and open enrolment, here a specific group of school children was chosen in a class setting; with a strong focus on education on how energy efficiency and renewable energy work, and the use of an extended version of Ecocraft that allows for calculation of real metrics for each real building. While the Warsaw experiment thus had a limited technical design and was elaborate in the procedure, here the procedure is more straight-forward (part of a lesson plan), with the technical design and governance as more important. Key question here is whether these children are not just engaged, but also become a valuable source for co-decision making, thus allowing for participatory decision-making and generation of support despite the technical nature.

In Amsterdam, the participants were provided with instant quantitative feedback on their ideas through a plugin. The plugin, an addition to the virtual environment, was developed

on the foundation of the Geocraft environment of Scholten et al. (2017) and deals with the energy situation of a specific (real) location. As there is a one-to-one relationship between this virtual world and the real world. clicking on a virtual house allows for identification of the real house and model any choices on the real situation; such as the angle of the (real) roof top and the subsequent (real) efficiency of a solar panel. This was incorporated by linking to another spatial data infrastructure described by Hettinga et al. (2018). The modelling capabilities described in that paper are used, as well as data on for instance energy labels, solar potential and energy consumption. To make the material more suitable to work with children, the insulation step was simplified to include individual insulation measures - floor, roof, wall, and window. Additionally, a dashboard keeping track of the total investment cost, electricity produced, gas consumption avoided, and CO2 emissions avoided are displayed, as well as a small dashboard that ap-

. . . . . . .

pears whenever a player alters a building, showing the costs and benefits of that individual change.

The children involved in this project were in the second year of the Dutch secondary school system and about 14 years old. The project was embedded in geography classes, with children of a highly diverse educational level, as well as from the diverse backgrounds that the district South-East is known for. The teachers provided a booklet with information and assignments to the children and gave time in class to work through. They were also available to answer questions and to provide help when needed. A total of 31 teams of three children each worked on designing plans in Ecocraft. The children were first given time to come up with a strategy to make their plan. Afterwards, they were provided with 4 lessons to construct it in the game, supervised

Key question here was whether the children are a valuable source for co-decision making. Thus, allowing

by the teacher.

# 88

Key question here was whether the children are a valuable source for co-decision making. Thus, allowing for participatory decision

making and generation of support, despite the technical nature.

11

Indicator	Mean	St. Dev.	Min.	Max.
Number of solar panels	1,400	1,570	38	7,612
Buildings with solar panels	62	63	6	270
Average number of solar panels per building	28	30	2	143
Buildings insulated	71	87	0	344
Buildings addressed	132	135	8	521
% buildings addressed with solar panels	47	27	19	100
% buildings addressed with insulation	53	27	0	81

Table 10.1: Overview of the spread in different indicators between the groups participating in the public participatory planning session.

	Investment	Reduction in gas	Electricity	Reduction in	Payback
	cost	consumption	production	CO2 emission	period
	(€)	(m3)	(kWh)	(kg CO2-eq)	(years)
Solar panels	6,512,100	-	6,423,219	3,211,609	5.3
All insulation	81,908,719	8,878,861	-	17,580,145	15.3
All technologies	88,420,819	8,878,861	6,423,219	20,791,754	12.6

Table10.2: Impact analysis of the overlaid plan of the children

for participatory decision making and generation of support, despite the technical nature. The conclusion of this project is, therefore, not an open day, but an analysis of the results. Table 10.1 shows the descriptive statistics of the different results per technology choice for the groups. The differentiation presented in this Table implies that the children had their own individual visions and ideas for the area and use different approaches. There are, for instance, groups that have only placed solar panels and have not applied any insulation. Furthermore, there is a group that made changes to a total of 521 buildings within the allotted time, while another group has only selected eight buildings.

Table 10.2 shows several indicators of the plan for solar panels, for insulation and for a summary of all technologies. It shows that the investment cost of solar panels is 6.5 million euros and replaces 3.2 million kWh of fossil electricity with electricity from solar panels. The locations for solar panels the children have selected have an average payback period of 5.3 years. The investment in insulation is significantly higher, and mainly has a relatively high payback period compared to the payback period of solar panels: 15.3 years. However, when analysing the payback period of insulation for the buildings in Amsterdam South-East, it has indeed an average payback period of 15 years. This indicates that the children have

9	er	ie	rg	y	tr	ar	าร	iti	01	n																	15	7
٠	٠	٠	٠	٠	٠	٠	٠	٠	٠	٠	٠	٠	٠	٠	٠	٠	٠	٠	٠	٠	٠	٠	٠	٠	٠	٠	٠	٠

es, but that the payback period of insulation is significantly higher than the payback period of solar panels. The fact that the children have also selected insulation as a technology despite its worse economic performance, indicates the added value the children see in this technology, for instance the added benefit of comfort or noise reduction, as was explained in the lessons the children received before they obtained access to the environment.

not made irrational or random choic-

158

. . . .

The impact analysis shows that the children can make reasonable choices for the area around their school, which they are familiar with. 11

The impact analysis shows that the children can make reasonable choices for the area around their school. which they are familiar with. The payback periods of the buildings and technologies the children selected are in line with the average payback periods of the district. Additionally, they have chosen buildings specifically for certain technologies, showing that this was a well-considered choice.

With the Amsterdam approach a wide range of children of different background, learning style and learning level was reached, enabling children of all backgrounds and levels to participate. Consequently, this case included children that have never been included in the public participation planning process, but also those

that never wanted to be a part of it or have no affinity with the topic of the energy transition. It was found in this study that the Ecocraft environment was usable by all children included in the pilot. First, the lesson plan provided enough knowledge and skills to teach them about climate change and the renewable energy transition to participate in the planning process. Second, the decision support system in the familiar gaming environment with the gaming element managed to engage all children to share at least some of their ideas and plans. The differentiation between the plans in terms of technologies applied, buildings selected, etc. indicate that they designed the plans by their own insights.

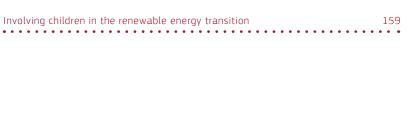


Figure 10.1. Context, conditions, game and digital twin as hierarchical set of elements. Source: Authors

# 10.4 Using gaming in digital twin setting: opportunities and limitations

In line with the forward-looking nature of the Digitranscope project, the two experiments were not aimed at empirically proving literature-based hypotheses from well-established streams of research: but rather attempting to explore the possibilities of new technologies and fields, and the new questions they raise. Given how relatively new gaming and digital twinning are as objects of academic interest, the exploratory nature is well-justified, but then as gualitative research may also benefit from post-hoc reflection on how this can be understood and what lessons can be drawn.

As visualised in Fig. 10.1, the setup of both experiments may be seen as an interplay between the four elements



the digital twin. While definitions of games are plenty and evolving, core elements often include. for instance. tools or tokens, rules and aims, players, or a story. The digital twin is, like a chess board, only the platform or board on which the game takes place, with tokens. The rules and aims, the type of players, and the story – the other elements of a game - determine how the digital twin is used. Ef-

of context, conditions, game, and

fective play of the game – certainly with concrete aims like creating engagement or soliciting consultation - is dependent on a range (practical) conditions and requirements; ranging from the availability of data to build the local digital twin; the availability of computers to access the digital twin as board; the availability of time in or outside school to play; the capabilities of the umpire or coach (staff); or the knowledge and skills of the players. Finally, the project is dependent on a local context of the theme, the political and urgency of the theme, or whether there is a culture of public participation; all driving the motivation of players, design of the game, and quality of conditions. Note that these elements are:

160

. . . . . . . .

*Hierarchically embedded*, such that the digital twin is a part of the game; the game is dependent on several conditions and requirements to be successful; and these all operate in the context of a particular theme, in a particular city, in a particular country and culture.

*Mutually dependent* on each other; they influence each other in both directions and/or can compensate for each other; as symbolised by the dashed line. E.g., an advanced digital twin with interactive, quantitative data may allow for a game design with point scoring and rewards. But a lack of such features in the digital twin may be compensated by other game elements, such as rounds with expert feedback.

Since Arnstein (1969), different levels of public participation have commonly been distinguished, such as 'awareness', 'engagement', 'consultation', and 'partnership (plus power, control)'; with the latter implying more participation than the first. On the negative side, low levels of public participation have been labelled as either 'manipulation', 'decoration', or 'tokenism'. The intended level of public participation will drive the design of the project and hence the role of the digital twin and use of game elements surrounding it. The role of the digital twin in a public participation

project may be complementary to the other game elements:

Compared to a traditional public participation (GIS based) setup, here, the map has been replaced by a high-tech, 3D representation with much more possibilities for input (building blocks) and (in the case of Amsterdam) direct feedback. The process, traditionally a group discussing around a map, has been replaced by a game environment, where individuals or teams mark proposed changes; or even alter and (re) design the environment. In the process, the digital twin may contribute in visualising the issue; engage more in its realism; allow for interaction like a multiplayer online game; and serve as a presentation platform of a design or ongoing dashboard in a monitoring situation.

But as the experiments show, a vital part of the process also happens outside the digital twin. Setting rewards or punishments ('rules of the game') will steer particular participant behaviour and give feedback on

Participation level	Possible game elements	Possible features digital twin
Awareness	Rewards and punishment	Visualisation of the issue
Engagement	Competition	Realism/familiarity
Consultation	Field trip	Interaction
Partnership, Power & Control	Community	Reporting, dashboard
Manipulation, etc	Rules	Impression management

Table 10.3. Possible contribution of game elements vs digital twin at different levels of public participation

right or wrong; judges and prizes will fuel participant behaviour; consultation may happen as field trips and interaction in real life; and ongoing partnership may be established in community forms, such as meetings, newsletters, voting, and town hall meetings.

In combination, a digital twin and game elements can greatly support

There are many smaller and bigger the public participation process with children, but as stated above, both differences in how the two experiare interrelated and mutually dements have piloted the use of Ecopendent. It is a combination of digital craft in children's participation in twin and game elements that needs energy transition. The two key disto be designed for a particular situtinguishing factors, however, are the ation and level of participation. The underlying difference in aims and two cases are particularly exemplary the balance between game elements in how different situations and levels versus digital twin, as visualised in of participation may drive the design Table 10.4 of the two parts.

Participation level	Possible game elements	Possible features digital twin
Awareness	Rewards and punishment	Visualisation of the issue
Engagement	Competition	Realism/familiarity
Consultation	Field trip	Interaction
Partnership, Power & Control	Community	Reporting, dashboard
Manipulation, etc	Rules	Impression management

Table 10.4. Warsaw (green) vs Amsterdam (blue)

er		·												16	
		•													

to imagine a 'dream neighbourhood',

that is not only 'green' in the use of

sustainable energy, but also in its

living conditions (greenery). There is

a strong competition element, with

an extensive judging process and

audience vote as well as monetary

prizes; and a large celebratory, con-

cluding event. Judging by the very

professional video presentations of

the teams online, the Ecocraft digital

twin with its familiar Minecraft look

has certainly helped the children to

present their ideas, but true partic-

ipatory consultation does not seem

The Amsterdam case has no competi-

tion element. There is no judging be-

yond teachers grading assignments

and there was no prize to be won.

The project did not lead up to a public

event with presentations and school

children were required to participate,

as this was part of a regular lesson

plan. Here, also in absence of field

trips or broader aims of improving

the neighbourhood, the digital twin

was a key factor in the concrete as-

the ultimate aim.

# 66

The Warsaw case strongly focuses on achieving engagement, challenging volunteers outside school hours to imagine a 'dream neighbourhood', that is not only 'green' in the use of sustainable energy, but also in its living conditions (greenery). 22

Both cases pay ample attention to preparing the participants in providing information and a priori knowledge building. There are brochures, lesson plans and, in the case of Warsaw, home assignments and field trips. Both cases try to ensure sufficient awareness of the participants. However, in the next stages of the experiments, the two diverge.

The Warsaw case strongly focuses on achieving engagement, challenging volunteers - outside school hours -

# 88

# Here

the digital twin was a key factor in the concrete assignment to try out various forms of insulation and solar panel in the virtual environment with quantitative feedback on the quality of the choices.

11

signment to try out various forms of insulation and solar panel in the virtual environment with quantitative feedback on the quality of the choices; with a report as deliverable instead of a video impression. The Amsterdam case strongly focused on *consultation*, and hence was also evaluated by the organisers in terms of the quantitative quality of the advice (e.g., payback period of proposed solar panel/insulation solutions). The different reports were not evaluated against each other with a 'best report' presented to external parties, but the focus was on aggregating the quantitative input for a next decision making level. The children enjoyed the use of the Minecraft environment. though some found it somewhat monotonous.

Several reasons have been mentioned to choose for a broader, more inclusive decision-making process (e.g., Gluck et al., 2013; Reed et al., 2018); including *normative motivations* on democratic rights of individuals and communities; expectations on im-

proved decision-making when more are heard, local knowledge is leveraged, or more innovative solutions are developed; the creation of trust in policies and other stakeholders as a result of the cooperation, but also as more knowledge is exchanged in the process (learning). While the cases share some of the rationale, the Amsterdam case leaned more towards ideas of inclusive decision-making, whereas the Warsaw case seemed more focused on normative motivations of activating children to make sure they are heard.

163

Note that this does not imply anything about the role of public participation for either city administration in general, but only these two specific experiments on the use of Ecocraft in involving children in the energy transition. Also, in spite of the 'ladder with rungs' metaphor often used to describe the different levels of participation, higher is not necessarily better and, hence, neither case, Warsaw nor Amsterdam, is per se 'better'. They are different, and these differences point to the design parameters relevant in considering the use of a digital twin with gaming elements.

164

On a more abstract level, the two experiments seem to have a different choice in type of attitude formation among children. A 'standard learning hierarchy', such as in the Amsterdam case, is based on cognitive information processing. In this learning hierarchy, attitude starts with learning facts and information about energy and a resulting effect on what is 'right', eventually affecting behaviour. One might view the Warsaw strategy of involving children as focusing more on an 'experiential attitude formation', where attitude formation starts with an emotional response (affect rather than cognition), and behaviour, later followed by (cognitive) learning about the topic, if and when relevant. Both learning hierarchies have their place in consumer behaviour, dependent on the type of object (product) and situation. Should involvement in energy transition and participatory planning follow a form of standard

(cognitive) learning or a form of experiential learning? Facts or feelings? As always, more research is needed to start formulating an answer to this auestion.

# in energy transition and participatory planning follow a form of standard (cognitive) learning or a form of experiential learning? Facts or feelings? As always, more research is needed to start formulating an answer to this question.

11

# 88

Should involvement

### References


Arnstein, S.R. A ladder of citizen participation. Journal of the American Institute of Planners 35 (4), 1969. 216-224...

Brown, G., Kyttä, M. Key issues and research priorities for public participation GIS (PPGIS): A synthesis based on empirical research. Applied Geography 46, 2014, 122-136. Buchy, M., Hoverman, S. Understanding public participation in forest planning: a review. *Forest Policy* and Economics 1 (1), 2000, 15-25. Drazkiewicz, A., Challies, E., **Newig**, J. Public participation and local environmental planning: Testing factors influencing decision guality and implementation in four case studies from Germany. Land Use Policy 46, 2015, 211-222. Eiter, S., Lange Vik, M. Public participation in landscape planning: Effective methods for implementing the European Landscape Convention in Norway. Land Use Policy 44. 2015.44-53.

Glucker, A.N., Driessen, P.P.J., Kolhoff, A., Runhaar, H.A.C.,

Scholten, H., Fruijtier, S., Dias, E., Hettinga, S., Opmeer, M., van Leeuwen, W. S., Linde, M., Bos, S., Vaughan, R., van Kaam, H., van Manen, N., Fruijtier, C., Geocraft as a means to support the development of smart cities, getting the people of the place involved youth included. Quality Innovation Prosperity 21 (1), 2017, 119-150. Sieber, R. Public participation geographic information systems: a literature review and framework. Annals of the Association of Amer*ican Geographers* 96 (3), 2006, 491-507. Steinitz, C. A framework for geodesign: changing geography by design. ESRI Press, Redlands, CA. 2012 **United Nations.** Paris Agreement. United Nations, Paris, 2015.

2013. Public participation in environmental impact assessment: why, who and how? Environmental Impact Assessment Review, 43, 104-111. Hettinga, S., Nijkamp, P., Scholten, H.J. A multi-stakeholder decision support system for local neighbourhood energy planning. Energy Policy 116 (May), 2018, 277-288. IEA, 2017. World Energy Outlook. Paris: International Energy Agency. Levine, P. 2015. The Future of Democracy: Developing the Next Generation of American Citizens (Civil Society: Historical and Contemporary Perspectives). University Press of New England, Lebanon, NH. Reed, M.S., Vella, S., Challies, E., De Vente, J., Frewer, L., Hohenwallner-Ries, D., Huber, T., Neumann, R.K., Oughton, E.A., Sidoli del Ceno, J., van Delden, H. A theory of participation: what makes stakeholder and public engagement in environmental management work? Restoration Ecology 26 (1), 2018, 7–17.



## Massimo Craglia, Henk Scholten, Ma Marisa Ponti, Jaap Boter

# **11 Conclusions**

88

We have

explored the

increasing awareness

about the strategic

importance of data and

emerging models to

distribute the value

generated more

equitably in

society.

11

Digitranscope set out to explore the challenges and opportunities that the digital transformation is posing to the governance of society. We focused our attention in Part A on the governance of data as a key aspect to understand and shape the governance of society. Data is a key resource in the digital economy, and control over the way it is generated, collected, aggregated, and value is extracted and distributed in society is crucial. We have explored the increasing awareness about the strategic importance of data and emerging models to distribute the value generated more equitably in society. These findings contribute to the new policy orientation in Europe on technological and data sovereignty and social inclusion.

The digital transformation, and the rise of artificial intelligence and the Internet of Things, offer also new opportunities as shown in Part B for new forms of policy design, implementation, and assessment providing more personalised support to those who need it and being more participative throughout the policy cycle. The use of digital twins, gaming, simulation, and synthetic data are just at their beginning but promise to change radically the relationships among all the stakeholders in governance of our society.

As indicated in the Introduction in Chapter 1, we did not realise at the start of the project that what we thought was going to be an exploratory project looking 5-10 years ahead would turn instead into one providing already direct input to policy as policy priorities shifted much faster than we anticipated.

# On Data Governance

The most significant event that occurred during the lifetime of the project was the emergence of Artificial Intelligence (AI) as a key geopolitical battleground, particularly between the US and China. This brought AI also at the forefront of the European political attention and with it came an in-



Massimo Craglia, Henk Scholten, Marina Micheli, Jiri Hradec, Igor Calzada, Steven Luitjens,

creasing recognition of the strategic importance of data as the key asset necessary to develop AI applications. Technological and data sovereignty became key objectives of the new Commission which took office in November 2019.

The new focus on AI and data brought several new policy initiatives reviewed in Chapter 1 including a European Strategy for AI, a plan of investments in AI coordinated with the EU Member States, a European Strategy for Data, a Data Governance Act, and in 2021 a risk-based regulatory framework for AI.

Digitranscope contributed directly also to the proposed regulation on European data governance by sharing the research results reported in Chapters 3-5 with the colleagues in the Commission in charge of these data policy initiatives and thus informing about emerging data governance models including data altruism and data co-operative, which are two key concepts of the



Data Governance Act. The research on data sharing between businesses and local governments (Chapter 6) supports the case for the creation of new common data space for public administrations as part of the European strategy for data. Its findings have also been cited to set the scene for a stakeholder workshop held by DG CONNECT on the specificities of local data ecosystems for climateneutral and smart communities, as part of the common European Green Deal dataspace.

Overall, the outcomes of this Part of the project contribute to public and scientific thinking concerned with fostering democratic forms of data governance in which more actors, beyond the usual Big Tech, access, share and use data, especially for societally beneficial aims. With the research activities of Digitranscope, we encouraged policy makers to consider more thoroughly the social and political implications of data sharing, beyond economic and technical aspects. On the one hand, we explored how citizens can be (active) subjects of data that regain control of their information, organize, and adopt mechanisms to control and use data. One the other hand, we highlighted the role of civic society and public

169 

bodies in the redistribution of value generated through data. A lesson learned is to keep looking at the relationships established between citizens, civic society organisations, the public sector and/or businesses, for controlling and using data, not only because they are highly informative of the (un)balances of the current data landscape, but also because they can be useful to advise on future policy measures.

### On new forms of policy design

Significant policy shifts have also emerged in this area during the last few years and become increasingly mainstream. Notably, the increasing use of big data analytics to profile and nudge voters following the example of the commercial sector recognised not only the power of data but also the emotional side of decision making. The mantra of evidencebased decision-making that was all the rage in the 1990s has come under increasing scrutiny together with the scientific method when applied to social and political phenomena. We

have seen therefore a greater acknowledgement of the multi-faceted dimensions of rationality, decisionmaking, and post-normal science. Communication, participation, and the use of narratives have gained currency exploiting also the new opportunities of the digital transition, from the booming of citizen-generated content for science and policy to the development of digital twins for policy simulation, co-creation, and communication. Within this changing landscape, Digitranscope has contributed in three main ways:

SeTa, the semantic text analysis tool developed in Digitranscope described in Chapter 7 started as a pilot project but has now been institutionalised in the JRC by the Unit responsible for text and data mining and has been made available throughout the European Commission to support the work of all colleagues required to do an impact assessment, ex-ante or ex-post of European policies. Its enormous value is to have turned hundreds of thousands of separa-

te documents into a coherent and usable repository of the European Commission's knowledge.

The Probabilistic Synthetic Population modelling described in Chapter 8 contributed directly to the work of the JRC Corona Virus Task Force which advises the Commission on potential policies and strategies to address the pandemic and its epidemiological and socio-economic effects. A new project has now started with the Dutch Central Bureau for Statistics to develop the model further, validate it against the statistical data held by the Bureau and provide advice to the Dutch government on COVID-19-related policies. The ambition is then to extend this collaboration between the JRC and statistical agencies further, involving also EUROSTAT, to create a Europewide synthetic population base for policy simulation and analysis.

Digital Twins: the project was able to experiment with the digital twins of Amsterdam and Duisburg as described in Chapter 9 and gain a deeper understanding through practice and direct interactions with local administrators and industry of the main facets of the so-called smart cities. We were also able to leverage the digital twin of the Netherlands and the Ecocraft plug-in developed by the Dutch EduGIS Foundation to raise the awareness of young adults on the trade-offs needed in the energy transition in two schools in Amsterdam and Warsaw as described in Chapter 10. Moreover, Digitranscope was able to contribute to a big event in the stadium of the Ajax football team in Amsterdam where 500 kids used the digital twin of their city to design a new sustainable neighbourhood. In that occasion. UN Environment Program (UNEP) signed a partnership agreement with the Dutch EduGIS Foundation. Under the agreement, geospatial data tools will allow the game to map territories around the globe and simulate environmental challenges related to achieving the Sustainable Development Goals.

"Of course, it is best for children to be outside playing in nature. But if they do sit behind the computer, this game can tap their creativity to design future living spaces in harmony with the environment. The next generation of urban planners will see how much our lives depend on this balance," said UNEP's Europe Director Jan Dusik at the 'Liveable Smart Cities by Design' event held in the Dutch capital.

Environmental education is vital to raising awareness on and achieving the Sustainable Development Goals. A target for citizens to participate more in sustainable urban settlement planning is included under Goal 11 on 'sustainable cities and communities,' while Goal 7 aims for 'affordable and clean energy'. With these experiments, Digitranscope was able to show the value of digital twins and gaming as key assets for policy cocreation and testing, and for engaging the new generations of citizens in the decision-making of today that will affect above all their futures.

# 66

We are only at the beginning of the digital transition of society, and at the early stages of equipping ourselves with the necessary theoretical frameworks, regulatory instruments, and networks of partnerships and international alliances necessary to try and shape our futures effectively.

11

As the Digitranscope project comes to its conclusion we are conscious that there is still much work to do. We are only at the beginning of the digital transition of society, and at the early stages of equipping oursel-

# "

# The take-away

message from

frameworks, regulatory instruments, and networks of partnerships and international alliances necessary to try and shape our futures effectively. As Steven Luitjens reminded us in Chapter 2 governments need to step up their actions to help guide the process, build capacity inside public administrations and society through education and investments in research and innovation, develop greater capacity for foresight studies to try and anticipate change and foster a culture of experimentation without fear of making mistakes. The necessary conditions for this are however openness, transparency and inclusiveness. These important principles are not a given in the current digital transformation. On the contrary, we witness increasing polarization in society and the political discourse, and growing inequality between rich and poor, and among different regions, nations, and continents. The COVID-19 pandemic has

illustrated these dangers well with

the effects of both the health crisis

ves with the necessary theoretical

**Digitranscope** is that the governance of our digitally-transforming society is challenging and complex, full of opportunities and pitfalls, but that ultimately it is up to all of us to shape it. we cannot afford to leave it to others.

11

and the increasing transitions towards digital platforms and services hitting the most vulnerable groups (the elderly, children, migrants, minorities) worst. How we can channel the digital transformation so that it helps reduce inequality and injustice rather than increase them remains a key challenge. We were only able

to address these issues partially in Digitranscope looking for example at emerging models to redistribute more equitably the added value of data, or ways to engage citizens and children in particular in taking the advantage of digital tools to shape their future. There is much more work to do, but we are fortunate that we will be able to continue the work started in Digitranscope at the European level thorough the work of the JRC, at the national level through the new projects we have started with the Dutch geographic council and the statistical agency, and locally through the network of wonderful and committed colleagues we have developed during the three years of the project.

The take-away message from Digitranscope is that the governance of our digitally-transforming society is challenging and complex, full of opportunities and pitfalls, but that ultimately it is up to all of us to shape it, we cannot afford to leave it to others.

# Glossary

**5G:** is the fifth generation technology standard for broadband cellular networks. Due to the increased bandwidth it provides, it can be used as general internet service providers, and also make possible new applications in the internet of things (IoT).

Artificial Intelligence: Artificial Intelligence (AI) refers to machines or agents that are capable of observing their environment, learning, and based on the knowledge and experience gained, take intelligent action, or propose decisions.

Governance: broadly refers to the web of actors involved, with different roles, in the process of governing a system. The term stresses a discontinuity from so-called "command-andcontrol" by the State, and acknowledges that a broader set of actors and institutions are (also) involved in managing societies like the private sector, civil society and other nongovernment entities.

Data governance: the power relations between all the actors affected by, or having an effect on, the way data is accessed, controlled, shared and used, the various socio-technical arrangements set in place to generate value from data, and how such value is redistributed between actors

Digital Twin is a digital replica of a living or non-living physical entity, a virtual representation of a connected real thing or a set of things representing a complex domain environment. It can be used to run simulations. Digital Twins have been around for decades (especially in industry), however, with the advent of transformative technologies (IoT, AI, ML, Big Data analytics, and ubiguitous connectivity) they are changing most of the society sectors -including science.

Edge computing: a methodology for optimizing cloud computing systems by performing data processing at the edge of the network, near the source of the data. For example, performing more computation at the level of the

sensors capturing the data, or mobile devices like mobile phones. In this way there is less need to transfer data to centralised servers or clouds.

174

**Industry 4.0** (also known as Industrial Internet or Industrial IoT), refers to the use of smart sensors, actuators and other devices to enhance manufacturing and industrial processes with the support of network infrastructure.

Internet of Things (IoT) is an emerging ecosystem of machines connecting to each other via communication networks without human interaction. In the IoT, devices and real-world objects can "act" as intelligent agents, communicating, exchanging data, interacting with people and creating knowledge.

Platform economy: an economy underpinned by platforms. From an economic perspective, a (digital) platform is where two or more types of users (consumers, suppliers, advertisers, software developers, etc.) come together to exchange goods, services and information. They leverage the

data that they collect on user behaviour on the platform to reinforce their own position.

**Smart City** refers IoT-based services applied to different areas of urban settings such as mobility, tourism, intelligent buildings, energy grids, environmental monitoring, and waste disposal. All applications supported by IoT. and therefore real-time information flows about changes in the environment and possibility to then actuate corrective action.

# List of boxes 3.1 Analytic 1. Selection of Citizen-Generated Data projects 4.1 Definit List of figures 4.2 Taxono 3.1 Vignette of the data governance models 4.3 Case lo 5.1 Purpos 7.1 Access to education and health for 5.2 Report single-parent families and elderly people .....114 6.1 List of 7.2 Conceptual model of the synthetic 6.2 Summi 7.3 Influx-outflux of French commuters 2016 .....118 8.1 On-the-fly generated semantic map 8.2 Evolution of the term 'auditors' over decades. reflecting contextual change in policy 8.3 Features common to impact assessments 9.1 Intelligent Dashboard Amsterdam: 10.1 Context, conditions, game and digital twin

175

# List of tables

Analytical dimensions
Definitions: Platform Co-operatives
and Data Co-operatives67
Taxonomy for Platform Co-operatives and
Data Co-operatives68
Case Identification by Typology69
Purpose of data collection in the
selected projects
Reported uses of CGD by public organisations $\hdots$ 83
List of cities involved in the study $\ldots \ldots .98$
Summary of the operational modes for
accessing private data contextualized in
the discourses and experiences of twelve
local administrations105
Overview of the spread in different indicators
between the groups participating in the public
participatory planning session
Impact analysis of the overlaid plan of
the children157
Possible contribution of game elements vs
digital twin at different levels of public
participation
Warsaw (green) vs Amsterdam (blue)

# About the Authors

Massimo Craglia is a Senior Expert at the European Commission Joint Research Centre, Digital Economy Unit, responsible for projects addressing Digital Transformation and the socio-economic impacts of Artificial Intelligence in different economic sectors, new forms of governance in digitally-transformed societies, and the evolution of the space data economy and the geospatial sector. He is the coordinator of the Digitranscope project.

Henk Scholten is professor in Spatial Informatics at the School of Business and Economics of the Vrije Universiteit Amsterdam. He is also founder and CEO of Geodan Holding, one of the largest European companies specialised in Geo-IT. He is the lead scientist of the Digitranscope project at the Centre for Advanced Studies of the European Commission's Joint Research Centre. Further, he is programme director of UNIGIS Amsterdam, distance-learning MSc. in GIS.

Marina Micheli is Scientific Project Officer at the European Commission's Joint Research Centre (JRC) Centre for Advanced Studies since 2018. Previously she was a senior researcher and teaching associate at the Institute of Communication and Media Research of the University of Zurich and a post-doctoral fellow at the Department of Sociology and Social Research of University Milano-Bicocca, where she earned her PhD in 2013 Her research revolves around technology innovation, adoption and use examined with a socio-cultural and critical perspective.

Jiri Hradec is Scientific Project Officer at the European Commission's Joint Research Centre (JRC) Centre for Advanced Studies exploring personalised policies through data mining, machine learning and econometric modelling. He specialises in the use of text mining, machine learning, and deep neural networks in support to policy across a range of projects and departments at the JRC. Between 2005 and 2012 he was Director of CENIA. the Czech Environmental Information Agency, and between 2000 and 2004 Head of the Informatics Department of the Czech Ministry of the Environment.

Igor Calzada, is a senior researcher at the University of Oxford, Urban Transformations ESRC and Future of Cities Programmes at COMPAS, leading several research projects on smart cities and city-regions: (i) EU-H2020-Smart Cities and Communities-SCC-01-2015-691735-Replicate (2016<), (ii) ESRC-Urban Transformations (2016-2019), and (iii) City-Regions project funded by Ikerbasque (2012-2014) and the RSA (Regional Studies Association) (2014-2015). His main research interest draws on how digital transformation processes driven by AI disruption in the post-GD-PR current context are altering techno-political and democratic conditions of data governance for the emergence of new algorithmic citizenship regimes in European (smart) cities and regions. During 2019-20 Igor was scientific officer at the European Commissions's Joint Research Centre (JRC). Centre for Advanced Studies and led the research on data and platform co-operatives.

**Steven Luitiens** is program director within the Dutch government in a variety of digital transformation projects. Formerly he was head of the department of information society and government within the Ministry of Interior Affairs and Kingdom Relations, and of an agency responsible for a range of generic solutions for public service delivery. Within the Digitranscope project, Steven especially helps to bridge the gap between politicians, policy makers and scientists.

Jaap Boter is Assistant Professor at the School of Business. Economics and Marketing, Vrije Universiteit Amsterdam. Jaap is one of the founding partners of the Geomarketing Knowledge Center, in which the departments of Marketing, Logistics, and Spatial Economics join several partners from industry to carry out research on the interface of customer service. distribution & warehousing, and spatial/ geographical data.

Marisa Ponti is Assistant Professor at the Department of Applied IT, University of Gothenburg, Sweden, and was a scientific officer at the JRC in 2018 contributing to the activities of the Digitranscope project with respect to data governance and citizen-generated content. Marisa is interested in how citizen-generated data can serve the public good by contributing to policy making and the public sector.

# **GETTING IN TOUCH WITH THE EU**

## In person

178

All over the European Union there are hundreds of Europe Direct information centres. You can find the address of the centre nearest you at: https://europa.eu/european-union/contact\_en

# On the phone or by email

Europe Direct is a service that answers your questions about the European Union. You can contact this service:

- by freephone: 00 800 6 7 8 9 10 11 (certain operators may charge for these calls),
- at the following standard number: +32 22999696, or
- by electronic mail via: https://europa.eu/european-union/contact\_en

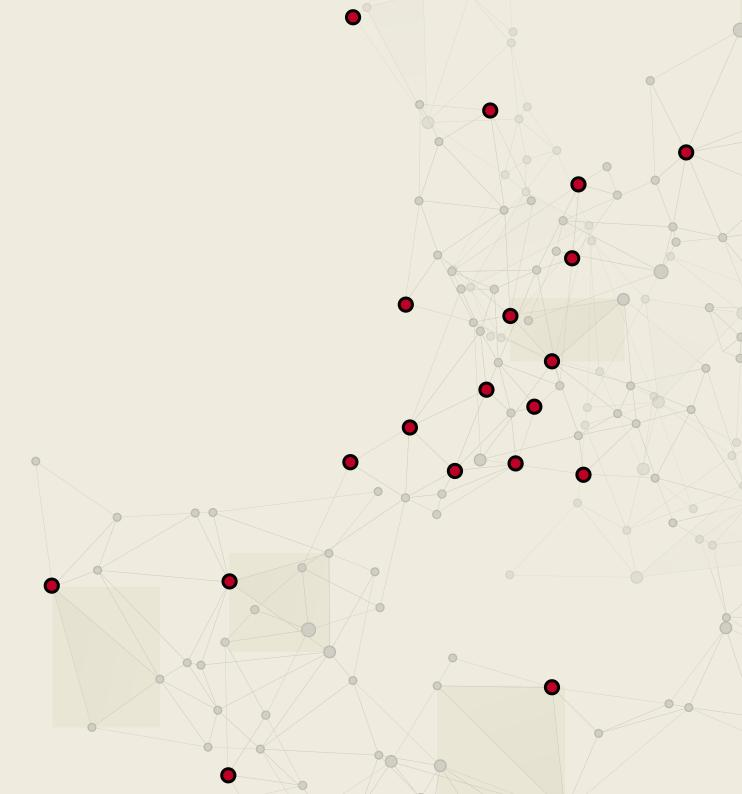
# **FINDING INFORMATION ABOUT THE EU**

# Online

Information about the European Union in all the official languages of the EU is available on the Europa website at: https://europa.eu/european-union/index\_en

# **EU publications**

You can download or order free and priced EU publications from EU Bookshop at: https://publications.europa.eu/en/publications. Multiple copies of free publications may be obtained by contacting Europe Direct or your local information centre (see https://europa.eu/european-union/contact\_en).



The European Commission's science and knowledge service Joint Research Centre

# **JRC Mission**

As the science and knowledge service of the European Commission, the Joint Research Centre's mission is to support EU policies with independent evidence throughout the whole policy cycle.



EU Science Hub ec.europa.eu/jrc

@EU\_ScienceHub



in EU Science, Research and Innovation

EU Science Hub

